
Town of Kennebunkport

Annual Report 2010



Cape Porpoise Reflections

TOWN OF KENNEBUNKPORT, MAINE GENERAL INFORMATION

"Located sixteen miles east-southeast of Alfred, twenty-five miles from Portland. Formerly known as Arundel. Visited during the summer as early as 1602 by fishermen. First permanent settlement made by Richard Vines in 1629. Brought under the control of Massachusetts and incorporated in 1653. Placed under the jurisdiction of Saco for a short time in 1688. Re-incorporated under the name of Arundel in 1717. Name changed February 19, 1821."

1983-1984 Maine Register

Town Area Roads 2000 Federal Census	18.6 square miles 52 miles 3,720
2010 School Population as of October 1, 2010 High School Students Middle School Students Consolidated School Students	431 143 103 182
Kennebunk Elementary School Students	\$1,000,700,700,00
2010 Town Valuation	\$1,829,733,780.00
2010 Tax Commitment 2010 Tax Rate	\$11,561,239.04 \$6.34 per \$1,000 Valuation
School 57.25%	
County 7.38%	

Town 35.37%

2011 Town Valuation	\$1,821,721,380.00
2011 Tax Commitment	\$11,519,480.94
2011 Tax Rate	\$6.34 per \$1,000 Valuation

School 45.79% County 7.13% Town 47.08%

Cover photo courtesy of Robert Dennis.

This report is printed on recycled paper.

ANNUAL REPORT

of the

TOWN OF

Kennebunkport

For 2010



The Town with Three Names

CAPE PORPUS 1614-1719
ARUNDEL 1719-1821
KENNEBUNKPORT 1821-

THE 357TH ANNIVERSARY
OF ITS EXISTENCE AS A CORPORATE BODY
UNDER LEGISLATIVE CONTROL

TABLE OF CONTENTS

General Information	
Financial Information	
Town Warrant	
Non-Property Tax Revenue	
Budget Explanation	
Capital Improvements Explanation	
Auditor Report	43
ANNUAL REPORTS:	
Elected Officials	
Board of Selectmen Chair D. Michael Wes	ston 63
State Senator Nancy B. Sullivan	
State Representative Alan Casavant	
United States Senator Susan M. Collins	
United States Senator Olympia J. Snowe.	
United States Representative Chellie Ping	
Town Departments	
Town Manager	72
Assessing	
Code Enforcement	
Emergency Management Agency	
Fire Department	
Harbormaster, Cape Porpoise Pier	83
Harbormaster, Kennebunk River	
Highway	
Mechanic	85
Parking Lot–Dock Square	86
Parks and Recreation	
Planning	87
Police	
Public Health and Nursing Services	
General Assistance	
Registrar of Voters	
Sewer	
Town Clerk	
Recorded Deaths	100

TABLE OF CONTENTS


Boards/Committees

I	Budget Board	101
(Cemetery Committee	102
(Conservation Commission	103
(Government Wharf Committee	104
	Growth Planning Committee	
	Kennebunk River Committee	
	Lighting Committee	
	Parsons Way Committee	
	Planning Board	
	Recreation Committee	
	Sewer Advisory Committee	
	Shade Tree Committee	
	Shellfish Conservation Committee	
	Sidewalk Committee	
	Solid Waste Committee	
Z	Zoning Board of Appeals	114
0.1		
Otner	Organizations	
,	Amus del Cometeur	115
	Arundel Cemetery	
	K.K. & W. Water District	
	Kennebunkport Conservation Trust	
	Kennebunkport Emergency Medical Services, Inc	
	Library—Cape Porpoise Community Library	
	Library–Louis T. Graves Memorial Library	
	Olympian Club Scholarship Fund	
,	Superintendent of Schools	130
Tax Li	sts	131
Trash	and Recycling Information	
_		
	dentifying Plastics for Recycling	
	Recycling Reference Chart	
	Recycling Calendar (green page)	
	Single Stream Recycling Information (green page)	
	Trash and Recycling Collection Schedule (green page)	166
_		
Town-	-General Information	
-	D 000	10-
	Fown Officers	
	Town Online Services	
	Town Videographers	
	Fown Hours and Meetings Schedule Inside Back	
	Town Holidays, Phone Directory of Services Back	
r	Fown Mailing Address, Website Back (Cover

TOWN REPORT DEDICATION

In Appreciation of

Leo G. Martin



Leo Martin has spent most of his adult life in public service, both in education and in municipal government. He began his career in education in 1955 as a teacher at the Park Street School in Kennebunk and became Assistant Superintendent of the former SAD-71 in 1965. In 1976, he was named Superintendent of Schools where he served with distinction until 1992, when he was named Commissioner of Education for the State of Maine, serving until 1996.

In 1997, Leo was appointed to the Kennebunkport Budget Board, where he has served as Chair for the past 10 years. His steady hand, good humor, and thoughtful stewardship have been a great asset through that period.

In 2006, the Town tapped Leo to serve as Interim Town Manager from July through December, during which time he chaired the process for selecting a new Town Manager.

Leo remains extremely active in educational service, traveling throughout the state as a mediator for special education disputes, and across the globe performing accreditation reviews for international schools.

Leo's energy and knowledge have served the Town well over the years. Thank you Leo for your continuing service!

TOWN REPORT DEDICATION

In Memory of

Anita L. Troegner April 24, 1943–July 24, 2010



 $\begin{array}{c} {\rm Kennebunkport\ Tax\ Collector} \\ 2004-2010 \end{array}$

Much loved and sadly missed by her colleagues, customers, friends, and residents.

TOWN OF KENNEBUNKPORT

TOWN WARRANT ANNUAL TOWN MEETING June 14 and 18, 2011

State of Maine

County of York, SS

To: April Dufoe, a resident of the Town of Kennebunkport, in the County of York, State of Maine.

GREETINGS:

You are hereby required in the name of the State of Maine to notify and warn the voters of the Town of Kennebunkport in said County of the Town Meeting described in this warrant.

To the voters of Kennebunkport: You are hereby notified that the Annual Town Meeting of this municipality will be held at the Village Fire Station, 32 North Street in said Town on Tuesday, the fourteenth day of June A.D. 2011, at 8:00 o'clock in the forenoon for the purpose of acting on Articles numbered one (1) and one a (1a) and Questions 1 through 4 as set out below. The polls for voting on Articles 1 and 1a and Questions 1 through 4 shall be opened immediately after election of the Moderator at 8:00 a.m. on June 14, 2011, and shall close at 8:00 p.m. While the polls are open, the Registrar of Voters will hold office hours to accept the registration of any person eligible to vote, to accept new enrollments, and to make any necessary corrections or changes to any names or addresses on the voting list. The continuation of said meeting will be held at the auditorium of the Consolidated School building in said Town on Saturday, the eighteenth day of June A.D. 2011, at 9:00 o'clock in the forenoon for the purpose of acting on Articles numbered 2 through 55 as set out below.

ARTICLE 1. To choose a Moderator to preside at said meeting.

ARTICLE 1a. To elect under the provisions of Title 30-A, M.R.S.A. Section 2528, the following Town Officers: one Selectman, Assessor, and Overseer of the Poor, for a term of three years; one Director of R.S.U. #21, for a term of three years, and to vote on the following referendum Questions 1 through 5:

QUESTION 1 AMENDMENT TO THE LAND USE ORDINANCE CONCERNING THE DEFINITION OF A HALF STORY

Shall an ordinance entitled "2011 Amendment to the Kennebunkport Land Use Ordinance Concerning the Definition of a Half Story" be enacted? (A true copy of which is on file in the Town Clerk's Office and is incorporated by reference.)

[Note of Explanation: The current definition of a half story specifies a ceiling height of 7½ feet. The State of Maine Uniform Building Code recognizes a minimum ceiling height of 7 feet for habitable spaces. This amendment provides consistency between the Land Use Ordinance definition of a half story and the minimum habitable ceiling height requirements specified in the Maine Uniform Building Code.]

QUESTION 2 RECREATIONAL EASEMENT

Shall the Town vote to authorize the Board of Selectmen to execute An Easement Deed with the residents of Stone Haven Drive for an easement and right-of-way for the general public for recreational purposes over property commonly known as the "Causeway" on Pier Road in consideration for the Town providing winter maintenance including snow plowing, sanding and spring cleanup to Stone Haven Drive, a private road in Kennebunkport, Maine? (A true copy of which is on file in the Town Clerk's Office and is incorporated by reference.)

QUESTION 3 AMENDMENT TO THE COMPREHENSIVE PLAN

Shall an ordinance entitled "June 2011 Amendment to the Comprehensive Plan for the Town of Kennebunkport, Maine regarding Recreational and Cultural Resources" as submitted by the Town of Kennebunkport's Growth Planning Committee be enacted? (A true copy of which is on file in the Town Clerk's Office and is incorporated by reference.)

[Note of Explanation: This amendment would amend a chapter regarding Recreational and Cultural Resources to the Comprehensive Plan adopted by the Town in 1996 and amended in 2006, 2007, 2008, 2009 & 2010.]

QUESTION 4 PROPERTY ASSESSED CLEAN ENERGY (PACE) ORDINANCE

Shall a new ordinance entitled "Property Assessed Clean Energy (PACE) Ordinance" be enacted? (A true copy of which is on file in the Town Clerk's Office and is incorporated by reference.)

[Note of Explanation: This Ordinance establishes a PACE program in the Town of Kennebunkport allowing owners of qualifying property located in the PACE district who so choose to access financing for energy savings improvements to their property through PACE loans administered by the Efficiency Maine Trust.]

Article 2: To see if the Town will vote to authorize the Town Treasurer, with the advice and approval of the Municipal Officers on behalf of the Town to sell and dispose of Real Estate acquired by the Town for nonpayment of taxes thereon, and to execute quitclaim deeds on such terms as they deem advisable, and to authorize the Treasurer to discharge unmatured liens on payment of taxes, interest and costs. All Real Estate to be sold by the Town for nonpayment of taxes to persons who were not the former owners thereof must be properly identified and advertised for sealed bids at least twice in any local newspaper, namely the Portland Press Herald, Biddeford Journal Tribune, or the York County Coast Star, the first advertisement to be not more than thirty days before the deadline for submitting bids and the last not less than fifteen days before said deadline. Former owners of Real Estate, as described above, shall be given first refusal to buy the property provided all back taxes, interest and lien costs have been paid. Notification of sale and request for sealed bids shall be publicly posted fifteen days prior to said deadline in three places within the Town, namely, the Town Office, the area known as the "Cape Square", and Goose Rocks Beach Fire Station. Opening of sealed bids shall be open to the public and held within fifteen days after the deadline for submitting bids. The date, time, and place of opening the bids must be included in the newspaper advertisements.

Selectmen recommend adoption of this article – Voted 4-0.

Article 3: To see if the Town will vote to authorize the Town Treasurer, with the advice and approval of the Municipal Officers on behalf of the Town, to waive the foreclosure of any tax lien mortgage by recording a waiver of foreclosure in the York County Registry of Deeds for any real estate title to which they deem not in the best financial interest of the Town to hold, said authorization to waive not to prevent the Town Treasurer, with the advice and approval of the Municipal Officers, from later foreclosing on said tax lien pursuant to law, as they deem advisable.

Selectmen recommend adoption of this article – Voted 4-0.

Article 4: To see if the Town will vote to make all real and personal property taxes due and payable upon presentment of bills and to charge seven percent (7.00%) per annum on the first half if unpaid after September 12, 2011 (or 45 days after the date of commitment if commitment is after July 28, 2011) and on the second half if unpaid after March 12, 2012.

Selectmen recommend adoption of this article – Voted 4-0.

Article 5: To see if the Town will vote to set the interest rate to be paid by the town on abated taxes at five percent (5.00%) for the fiscal year 2012.

Selectmen recommend adoption of this article - Voted 4-0.

Article 6: To see if the Town will vote to authorize the Selectmen to accept easement deeds on behalf of the Town granting the Town the right to plant and maintain certain trees on private property located within the Town.

Selectmen recommend adoption of this article – Voted 4-0.

Article 7: To see if the Town will vote to authorize the Tax Collector or Treasurer to accept prepayments of taxes not yet committed pursuant to 36 M.R.S.A. § 506. **Selectmen recommend adoption of this article – Voted 4-0.**

Article 8: To see if the Town will vote to authorize the Selectmen to accept unconditional and conditional gifts of money or property on behalf of the Town, other than gifts of sewer extensions, subject to ratification by the Town at an annual or special town meeting held within one year of the Selectmen's acceptance, except that such ratification shall not be required for a donation of money to the Town to supplement a specific appropriation already made, to reduce the tax assessment, or to reduce the permanent debt.

Selectmen recommend adoption of this article – Voted 4-0.

Article 9: To see if the Town will vote to authorize the reallocation of no more than \$8,315 in donations from a designated fund for the purpose of building and maintaining the Ice Skating Park, now to be used for any park or athletic field improvements.

Selectmen recommend adoption of this article – Voted 4-0. Budget Board recommends adoption of this article – Voted 8-0.

Article 10: To see if the Town will vote to authorize the transfer of unencumbered surplus fund balance on June 30, 2011, for the Administration capital expense account, such unencumbered surplus fund balance to be estimated at \$14,000, but not to exceed the actual unencumbered balance for said purposes existing as of June 30, 2011.

Selectmen recommend adoption of this article – Voted 4-0. Budget Board recommends adoption of this article – Voted 8-0.

Article 11: To see if the Town will vote to authorize the transfer of unencumbered surplus fund balance on June 30, 2011, for the Recreation capital expense account, such unencumbered surplus fund balance to be estimated at \$9,000, but not to exceed the actual unencumbered balance for said purposes existing as of June 30, 2011.

Selectmen recommend adoption of this article – Voted 4-0.

Budget Board recommends adoption of this article - Voted 8-0.

Article 12: To see if the Town will vote to authorize the transfer of unencumbered surplus fund balance on June 30, 2011, for the Fire Services capital expense account, such unencumbered surplus fund balance to be estimated at \$10,000, but not to exceed the actual unencumbered balance for said purposes existing as of June 30, 2011.

Selectmen recommend adoption of this article – Voted 4-0.

Budget Board recommends adoption of this article - Voted 8-0.

Article 13: To see what sum the Town will vote to raise and appropriate for the Administration account.

Amount requested: \$736,833

		2011	2012			2012	2012
	2010	Approved	Town	Increase	Percentage	Selectmen	Budget Bd
	Actual	Budget	Manager	(Decrease)	Difference	Request	Request
Administration				,		•	•
Salaries/wages	364,296	380,612	393,516	12,904	3.39%	393,516	393,516
Selectmen	11,368	11,709	12,121	412	3.52%	12,121	12,121
Town meeting	2,058	3,953	3,660	(293)	-7.41%	3,660	3,660
Overtime	2,088	4,500	4,500	0	0.00%	4,500	4,500
FICA	31,575	32,726	33,847	1,121	3.43%	33,847	33,847
MSRS	8,866	12,814	16,477	3,663	28.59%	16,477	16,477
ICMA	12,090	11,731	11,632	(99)	-0.84%	11,632	11,632
RHSP	0	4,875	2,378	(2,497)	-51.22%	2,378	2,378
Health	78,196	82,922	100,034	17,112	20.64%	100,034	100,034
Dues & Fees	6,397	6,300	6,300	0	0.00%	6,300	6,300
Travel/Mtgs	3,709	7,000	7,000	0	0.00%	7,000	7,000
Training/Ed	1,165	3,000	3,000	0	0.00%	3,000	3,000
Wellness	179	1,520	1,360	(160)	-10.53%	1,360	1,360
Contingency	3,113	3,000	3,000	0	0.00%	3,000	3,000
Electricity	4,570	4,850	4,850	0	0.00%	4,850	4,850
Telephone	2,946	4,200	4,200	0	0.00%	4,200	4,200
Heating Fuel	4,525	6,000	6,000	0	0.00%	6,000	6,000
Water	324	320	320	0	0.00%	320	320
Printing	7,491	9,000	9,000	0	0.00%	9,000	9,000
Advertising	802	2,000	2,000	0	0.00%	2,000	2,000
Expert/Profess	5,877	6,000	6,000	0	0.00%	6,000	6,000
Audit	7,650	13,000	13,000	0	0.00%	13,000	13,000
Data process	10,809	9,000	9,000	0	0.00%	9,000	9,000
Office supplies	11,138	11,500	10,500	(1,000)	-8.70%	10,500	10,500
Operating supp	535	2,500	2,000	(500)	-20.00%	2,000	2,000
Postage	11,291	11,000	12,500	1,500	13.64%	12,500	12,500
Photocopier	4,373	4,500	5,000	500	11.11%	5,000	5,000
Town Clerk	2,410	3,450	4,175	725	21.01%	4,175	4,175
Ballot machine	4,341	7,850	5,550	(2,300)	-29.30%	5,550	5,550
Buildings	17,732	17,000	17,000	0	0.00%	17,000	17,000
Town mtg exp	2,842	3,800	3,000	(800)	-21.05%	3,000	3,000
SUBTOTAL	624,756	682,632	712,920	30,288	4.44%	712,920	712,920
Community Deve	lopment						
Salaries/wages	5,353	8,000	8,280	280	3.50%	8,280	8,280
FICA	410	612	633	21	3.43%	633	633
Internet	1,290	2,400	4,500	2,100	87.50%	4,500	4,500
Newsletter	3,583	3,000	3,000	0	0.00%	3,000	3,000
Website	5,195	6,000	6,000	0	0.00%	6,000	6,000
Operating supp	1,253	1,500	1,500	0	0.00%	1,500	1,500
SUBTOTAL	17,084	21,512	23,913	2,401	11.16%	23,913	23,913
Article #13	641,840	704,144	736,833	32,689	4.64%	736,833	736,833

Article 14: To see what sum the Town will vote to raise and appropriate for the Administration capital expense account.

Amount requested: \$5,000

Selectmen recommend the amount requested – Voted 4-0. Budget Board recommends the amount requested – Voted 8-0.

		2011	2012			2012	2012
	2010	Approved	Town	Increase	Percentage	Selectmen	Budget Bd
	Actual	Budget	Manager	(Decrease)	Difference	Request	Request
Capital Outlay/Administration							
Equipment	0	12,000	0	(12,000)	-100.00%	0	0
Computers	0	6,000	0	(6,000)	-100.00%	0	0
Historic Preser	0	5,000	5,000	0	0.00%	5,000	5,000
Building Improv	3,460	20,000	0	(20,000)	-100.00%	0	0
Article #14	3,460	43,000	5,000	(38,000)	-88.37%	5,000	5,000

Article 15: To see what sum the Town will vote to raise and appropriate for the Assessing account.

Amount requested: \$66,504

		2011	2012			2012	2012
	2010	Approved	Town	Increase	Percentage	Selectmen	Budget Bd
	Actual	Budget	Manager	(Decrease)	Difference	Request	Request
Assessing							
Salaries/wages	20,464	24,294	25,090	796	3.28%	25,090	25,090
FICA	1,565	1,896	1,958	62	3.27%	1,958	1,958
MSRS	30	850	1,104	254	29.88%	1,104	1,104
ICMA	0	486	502	16	3.29%	502	502
RHSP	0	0	0	0	0.00%	0	0
Health	0	6,355	4,800	(1,555)	-24.47%	4,800	4,800
Dues & Fees	0	100	100	0	0.00%	100	100
Travel/Mtgs	124	300	800	500	166.67%	800	800
Training/Ed	105	400	900	500	125.00%	900	900
Telephone	283	500	500	0	0.00%	500	500
Printing	0	100	100	0	0.00%	100	100
Expert/Profess	25,190	25,200	17,500	(7,700)	-30.56%	17,500	17,500
Data process	6,700	9,000	7,000	(2,000)	-22.22%	7,000	7,000
Maps	2,860	3,000	4,000	1,000	33.33%	4,000	4,000
Abstracts	999	1,200	1,200	0	0.00%	1,200	1,200
Office supplies	494	450	450	0	0.00%	450	450
Postage	500	500	500	0	0.00%	500	500
Article #15	59,314	74,631	66,504	(8,127)	-10.89%	66,504	66,504

Article 16: To see what sum the Town will vote to raise and appropriate for the Code Enforcement account.

Amount requested: \$144,672

		2011	2012			2012	2012
	2010	Approved	Town	Increase	Percentage	Selectmen	Budget Bd
		Budget		(Decrease			
	Actual		Manager)	Difference	Request	Request
Code Enforcement							
Salaries/wages	91,143	96,304	99,611	3,307	3.43%	99,611	99,611
Overtime	1,432	3,500	3,500	0	0.00%	3,500	3,500
FICA	8,449	8,483	8,798	315	3.71%	8,798	8,798
MSRS	1,744	3,493	4,537	1,044	29.89%	4,537	4,537
ICMA	3,380	2,569	2,655	86	3.35%	2,655	2,655
RHSP	0	0	0	0	0.00%	0	0
Health	15,606	18,029	18,931	902	5.00%	18,931	18,931
Dues & Fees	35	300	300	0	0.00%	300	300
Travel/Mtgs	190	300	400	100	33.33%	400	400
Training/Ed	360	900	900	0	0.00%	900	900
Telephone	1,225	1,400	1,400	0	0.00%	1,400	1,400
Office supplies	668	2,400	1,400	(1,000)	-41.67%	1,400	1,400
Gas	571	1,200	1,200	0	0.00%	1,200	1,200
Vehicles/Equip	335	600	800	200	33.33%	800	800
Court fees	0	240	240	0	0.00%	240	240
Article #16	125,138	139,718	144,672	4,954	3.55%	144,672	144,672

Article 17: To see what sum the Town will vote to raise and appropriate for the Planning account.

Amount requested: \$58,566

Selectmen recommend the amount requested – Voted 4-0. Budget Board recommends the amount requested – Voted 8-0.

		2011	2012			2012	2012
	2010	Approved	Town	Increase	Percentage	Selectmen	Budget Bd
	Actual	Budget	Manager	(Decrease)	Difference	Request	Request
Planning							
Salaries/wages	44,424	24,294	25,095	801	3.30%	25,095	25,095
Overtime	1,170	2,000	2,000	0	0.00%	2,000	2,000
FICA	4,162	2,049	2,111	62	3.03%	2,111	2,111
MSRS	0	920	1,192	272	29.57%	1,192	1,192
ICMA	2,462	486	502	16	3.29%	502	502
RHSP	0	933	966	33	3.54%	966	966
Health	10,208	6,355	4,800	(1,555)	-24.47%	4,800	4,800
Dues & Fees	3,145	3,250	3,400	150	4.62%	3,400	3,400
Travel/Mtgs	86	300	300	0	0.00%	300	300
Training/Ed	135	2,000	1,500	(500)	-25.00%	1,500	1,500
Printing	467	500	500	0	0.00%	500	500
Advertising	1,094	900	1,100	200	22.22%	1,100	1,100
Expert/Profess	6,074	10,500	10,500	0	0.00%	10,500	10,500
Data process	0	5,000	3,900	(1,100)	-22.00%	3,900	3,900
Office supplies	788	400	500	100	25.00%	500	500
Postage	200	200	200	0	0.00%	200	200
Article #17	74,415	60,087	58,566	(1,521)	-2.53%	58,566	58,566

Article 18: To see what sum the Town will vote to raise and appropriate for the General Government Boards and Committees account.

Amount requested: \$1,250

		2011					
			2012			2012	2012
	2010	Approved	Town	Increase	Percentage	Selectmen	Budget Bd
	Actual	Budget	Manager	(Decrease)	Difference	Request	Request
Zoning Board of	of Appeals						
Advertising	139	400	400	0	0.00%	400	400
Office supply	127	150	150	0	0.00%	150	150
SUBTOTAL	266	550	550	0	0.00%	550	550
Conservation Commission							
Operating sup	407	700	700	0	0.00%	700	700
SUBTOTAL	407	700	700	0	0.00%	700	700
Article #18	673	1,250	1,250	0	0.00%	1,250	1,250

Article 19: To see what sum the Town will vote to raise and appropriate for the Growth Planning account.

Amount requested: \$6,950

Selectmen recommend the amount requested – Voted 4-0. Budget Board recommends the amount requested – Voted 8-0.

		2011	2012			2012	2012
	2010	Approved	Town	Increase	Percentage	Selectmen	Budget Bd
	Actual	Budget	Manager	(Decrease)	Difference	Request	Request
Growth Plannin	g Committee						
Printing	0	300	300	0	0.00%	300	300
Expert/Profess	2,117	6,500	6,500	0	0.00%	6,500	6,500
Maps	200	0	0	0	0.00%	0	0
Postage	150	150	150	0	0.00%	150	150
Article #19	2,467	6,950	6,950	0	0.00%	6,950	6,950

Article 20: To see what sum the Town will vote to raise and appropriate for the Insurance account.

Amount requested: \$133,111

		2011	2012			2012	2012
	2010	Approved	Town	Increase	Percentage	Selectmen	Budget Bd
	Actual	Budget	Manager	(Decrease)	Difference	Request	Request
Insurance							
Property	12,687	13,321	14,493	1,172	8.80%	14,493	14,493
Workers Comp	49,424	45,351	57,663	12,312	27.15%	57,663	57,663
Unemployment	4,050	5,381	6,657	1,276	23.71%	6,657	6,657
Bond	316	332	500	168	50.60%	500	500
Liability	16,609	17,439	17,439	0	0.00%	17,439	17,439
Fleet	17,500	18,633	19,565	932	5.00%	19,565	19,565
Other	1,699	1,752	1,752	0	0.00%	1,752	1,752
Public Officials	8,574	9,003	9,003	0	0.00%	9,003	9,003
Umbrella	5,751	6,039	6,039	0	0.00%	6,039	6,039
Article #20	116,610	117,251	133,111	15,860	13.53%	133,111	133,111

Article 21: To see what sum the Town will vote to raise and appropriate for the Police Department account.

Amount requested: \$1,279,420

		2011	2012			2012	2012
	2010	Approved	Town	Increase	Percentage	Selectmen	Budget Bd
	Actual	Budget	Manager	(Decrease)	Difference	Request	Request
Police dept						-	-
Salaries/wages	623,266	662,855	720,990	58,135	8.77%	720,990	720,990
SummerSalary	44,931	49,540	49,680	140	0.28%	49,680	49,680
Overtime	74,519	58,500	60,500	2,000	3.42%	60,500	60,500
FICA	57,500	60,093	64,792	4,699	7.82%	64,792	64,792
MSRS	39,593	56,136	74,601	18,465	32.89%	74,601	74,601
ICMA	11,091	14,632	15,789	1,157	7.91%	15,789	15,789
RHSP	0	10,100	7,577	(2,523)	-24.98%	7,577	7,577
Health	148,639	163,893	202,091	38,198	23.31%	202,091	202,091
Dues & Fees	2,119	2,100	2,100	0	0.00%	2,100	2,100
Travel/Mtgs	510	600	600	0	0.00%	600	600
Training/Ed	5,183	5,600	6,000	400	7.14%	6,000	6,000
Vaccine	0	400	300	(100)	-25.00%	300	300
Uniforms	6,303	7,000	7,000	0	0.00%	7,000	7,000
Physicals	15	500	400	(100)	-20.00%	400	400
Telephone	10,289	8,014	8,000	(14)	-0.17%	8,000	8,000
Printing	632	500	500	0	0.00%	500	500
Advertising	230	600	600	0	0.00%	600	600
Office supplies	4,187	2,500	2,500	0	0.00%	2,500	2,500
Operating sup	6,379	4,000	4,000	0	0.00%	4,000	4,000
Equipment	4,742	4,000	4,000	0	0.00%	4,000	4,000
Postage	1,255	1,530	1,400	(130)	-8.50%	1,400	1,400
Photocopier	1,409	1,300	1,400	100	7.69%	1,400	1,400
Ammo targets	2,712	2,300	2,800	500	21.74%	2,800	2,800
Computers	1,488	3,000	1,800	(1,200)	-40.00%	1,800	1,800
Film	0	300	0	(300)	-100.00%	0	0
Gas	25,662	35,000	35,000	0	0.00%	35,000	35,000
Vehicles/Equip	5,090	5,000	5,000	0	0.00%	5,000	5,000
Article #21	1,077,744	1,159,993	1,279,420	119,427	10.30%	1,279,420	1,279,420

Article 22: To see what sum the Town will vote to raise and appropriate for the Police Department capital expense account.

Amount requested: \$60,000

Selectmen recommend the amount requested – Voted 4-0. Budget Board recommends the amount requested – Voted 8-0.

		2011	2012			2012	2012
	2010	Approved	Town	Increase	Percentage	Selectmen	Budget Bd
	Actual	Budget	Manager	(Decrease)	Difference	Request	Request
Capital Outlay/Police							
Equipment	5,197	5,500	10,000	4,500	81.82%	10,000	10,000
Vehicles	21,422	24,500	50,000	25,500	104.08%	50,000	50,000
Article #22	26,619	30,000	60,000	30,000	100.00%	60,000	60,000

Article 23: To see what sum the Town will vote to raise and appropriate for the Communications Department account.

Amount requested: \$371,028

		2011	2012			2012	2012
	2010	Approved	Town	Increase	Percentage	Selectmen	Budget Bd
	Actual	Budget	Manager	(Decrease)	Difference	Request	Request
Communications							
Salaries/wages	182,225	180,131	195,852	15,721	8.73%	195,852	195,852
Overtime	32,268	30,000	32,000	2,000	6.67%	32,000	32,000
FICA	17,076	17,047	18,486	1,439	8.44%	18,486	18,486
MSRS	1,483	7,215	9,561	2,346	32.52%	9,561	9,561
ICMA	6,102	4,123	4,477	354	8.59%	4,477	4,477
RHSP	0	977	1,011	34	3.48%	1,011	1,011
Health	34,655	37,591	42,419	4,828	12.84%	42,419	42,419
Training/Ed	75	1,000	1,000	0	0.00%	1,000	1,000
Uniforms	277	800	800	0	0.00%	800	800
Electricity	7,995	9,190	7,800	(1,390)	-15.13%	7,800	7,800
Telephone	4,198	6,294	6,300	6	0.10%	6,300	6,300
Heating Fuel	3,347	6,090	6,090	0	0.00%	6,090	6,090
Water	308	480	480	0	0.00%	480	480
Printing	0	100	100	0	0.00%	100	100
Data process	0	1,000	600	(400)	-40.00%	600	600
Maint Contracts	20,457	27,760	30,152	2,392	8.62%	30,152	30,152
Office supplies	499	1,000	1,000	0	0.00%	1,000	1,000
Operating supp	634	1,300	1,200	(100)	-7.69%	1,200	1,200
Computers	471	2,000	1,500	(500)	-25.00%	1,500	1,500
Buildings	10,716	6,200	6,200	Ó	0.00%	6,200	6,200
Radio Maint	3,750	2,500	2,500	0	0.00%	2,500	2,500
Radio replace	0	1,500	1,500	0	0.00%	1,500	1,500
Article #23	326,536	344,298	371,028	26,730	7.76%	371,028	371,028

Article 24: To see what sum the Town will vote to raise and appropriate for the Communications Department capital expense account.

Amount requested: \$12,500

		2011	2012			2012	2012
	2010	Approved	Town	Increase	Percentage	Selectmen	Budget Bd
	Actual	Budget	Manager	(Decrease)	Difference	Request	Request
Capital							
Outlay/Communic	ations						
Equipment	0	30,000	12,500	(17,500)	-58.33%	12,500	12,500
Building Improve	0	5,000	0	(5,000)	-100.00%	0	0
Article #24	0	35,000	12,500	(22,500)	-64.29%	12,500	12,500

Article 25: To see what sum the Town will vote to raise and appropriate for the Fire Services account.

Amount requested: \$348,303

		2011	2012			2012	2012
	2010	Approved	Town	Increase	Percentage	Selectmen	Budget Bd
	Actual	Budget	Manager	(Decrease)	Difference	Request	Request
Fire dept				,		•	•
Salaries/wages	72,448	75,936	71,852	(4,084)	-5.38%	71,852	71,852
Fire Warden	600	600	600	0	0.00%	600	600
Volunteers	77,697	102,572	91,272	(11,300)	-11.02%	91,272	91,272
FICA	11,507	14,790	12,552	(2,238)	-15.13%	12,552	12,552
MSRS	129	1,615	2,358	743	46.01%	2,358	2,358
ICMA	1,117	1,730	1,192	(538)	-31.10%	1,192	1,192
RHSP	0	0	0	0	0.00%	0	0
Health	13,315	13,054	19,202	6,148	47.10%	19,202	19,202
Dues & Fees	294	1,165	1,165	0	0.00%	1,165	1,165
Travel/Mtgs	(270)	1,000	1,000	0	0.00%	1,000	1,000
Training/Ed	7,351	7,560	8,260	700	9.26%	8,260	8,260
Vaccine	0	500	500	0	0.00%	500	500
Uniforms	903	750	750	0	0.00%	750	750
Physicals	565	5,000	5,000	0	0.00%	5,000	5,000
FF Recognition	2,719	4,000	4,000	0	0.00%	4,000	4,000
Electricity	6,594	6,000	6,000	0	0.00%	6,000	6,000
Telephone	1,427	2,200	2,200	0	0.00%	2,200	2,200
Heating Fuel	15,188	19,500	19,500	0	0.00%	19,500	19,500
Water	318	640	640	0	0.00%	640	640
Workers Comp	3,703	3,375	3,750	375	11.11%	3,750	3,750
Office supplies	863	2,450	1,750	(700)	-28.57%	1,750	1,750
Equipment	7,455	9,425	5,790	(3,635)	-38.57%	5,790	5,790
Postage	53	250	250	0	0.00%	250	250
Photocopier	347	350	350	0	0.00%	350	350
Computers	790	0	1,000	1,000	100.00%	1,000	1,000
Dry hydrants	717	2,500	2,500	0	0.00%	2,500	2,500
Gas	2,557	2,585	2,585	0	0.00%	2,585	2,585
Diesel	2,318	3,990	3,990	0	0.00%	3,990	3,990
PP Equip	0	0	8,085	8,085	100.00%	8,085	8,085
Buildings	7,491	7,190	8,870	1,680	23.37%	8,870	8,870
Vehicles/Equip	27,011	21,625	21,625	0	0.00%	21,625	21,625
G R Fire	20,674	21,253	21,253	0	0.00%	21,253	21,253
C P Fire	17,229	17,712	17,712	0	0.00%	17,712	17,712
SUBTOTAL	303,110	351,317	347,553	(3,764)	-1.07%	347,553	347,553
Emergency Mar	nagement			, , ,			•
Operating sup	956	750	750	0	0.00%	750	750
SUBTOTAL	956	750	750	0	0.00%	750	750
Article #25	304,066	352,067	348,303	(3,764)	-1.07%	348,303	348,303

Article 26: To see what sum the Town will vote to raise and appropriate for the Fire Services capital expense account.

Amount requested: \$188,750

Selectmen recommend the amount requested – Voted 4-0. Budget Board recommends the amount requested – Voted 8-0.

		2011	2012			2012	2012
		Approved				Selectme	
	2010		Town	Increase	Percentage	n	Budget Bd
	Actual	Budget	Manager	(Decrease)	Difference	Request	Request
Capital Outlay/F	ire						
Equipment	30,346	17,550	22,200	4,650	26.50%	22,200	22,200
FF PPE	5,027	16,550	16,550	0	0.00%	16,550	16,550
Computers	5,406	0	0	0	0.00%	0	0
Miscellaneous	8,521	0	0	0	0.00%	0	0
Building Improv	0	0	33,000	33,000	100.00%	0	0
Radio Replace	4,958	15,000	15,000	0	0.00%	15,000	15,000
Hose Replace	4,730	5,000	5,000	0	0.00%	5,000	5,000
Apparatus Res	40,000	40,000	130,000	90,000	225.00%	130,000	130,000
Article #26	98,988	94,100	221,750	127,650	135.65%	188,750	188,750

Article 27: To see what sum the Town will vote to raise and appropriate for the Kennebunkport Emergency Medical Services account.

Amount requested: \$125,000

		2011	2012			2012	2012
	2010	Approved	Town	Increase	Percentage	Selectmen	Budget Bd
	Actual	Budget	Manager	(Decrease)	Difference	Request	Request
KEMS							
KEMS	91,875	109,000	125,000	16,000	14.68%	125,000	125,000
Article #27	91,875	109,000	125,000	16,000	14.68%	125,000	125,000

Article 28: To see what sum the Town will vote to raise and appropriate for the Public Safety – Special Enforcement account.

Amount requested: \$31,183

Selectmen recommend the amount requested – Voted 4-0. Budget Board recommends the amount requested – Voted 8-0.

		2011	2012			2012	2012
	2010	Approved	Town	Increase	Percentage	Selectmen	Budget Bd
	Actual	Budget	Manager	(Decrease)	Difference	Request	Request
Animal Control Officer							
Salaries/wages	5,992	6,148	6,363	215	3.50%	6,363	6,363
FICA	458	470	487	17	3.62%	487	487
Travel/Mtgs	760	750	750	0	0.00%	750	750
Operating sup	1,317	1,200	1,300	100	8.33%	1,300	1,300
AWS	4,613	4,613	4,942	329	7.13%	4,942	4,942
SUBTOTAL	13,140	13,181	13,842	661	5.01%	13,842	13,842
Harbor Master							
CPH Master	2,342	2,404	2,488	84	3.49%	2,488	2,488
FICA	176	188	194	6	3.19%	194	194
MSRS	0	84	109	25	29.76%	109	109
ICMA	2	48	50	2	4.17%	50	50
RH Master	12,133	12,133	14,500	2,367	19.51%	14,500	14,500
SUBTOTAL	14,653	14,857	17,341	2,484	16.72%	17,341	17,341
Article #28	27,793	28,038	31,183	3,145	11.22%	31,183	31,183

Article 29: To see what sum the Town will vote to raise and appropriate for the Piers, Rivers and Harbors account.

Amount requested: \$40,000

		2011	2012			2012	2012
	2010	Approved	Town	Increase	Percentage	Selectmen	Budget Bd
	Actual	Budget	Manager	(Decrease)	Difference	Request	Request
Capital Outlay/	Piers						
Reserve	13,448	50,000	50,000	0	0.00%	40,000	40,000
Article #29	13,448	50,000	50,000	0	0.00%	40,000	40,000

Article 30: To see what sum the Town will vote to raise and appropriate for the Solid Waste account.

Amount requested: \$457,100

Selectmen recommend the amount requested – Voted 4-0.

Budget Board recommends the amount requested – Voted 8-0.

		2011	2012			2012	2012
	2010	Approved	Town	Increase	Percentage	Selectmen	Budget Bd
	Actual	Budget	Manager	(Decrease)	Difference	Request	Request
Solid Waste							
Electricity	178	200	200	0	0.00%	200	200
Merc tip fees	174,074	200,000	215,000	15,000	7.50%	215,000	215,000
TriTown recyc	2,000	2,000	4,000	2,000	100.00%	4,000	4,000
Curbside colle	160,750	171,516	175,000	3,484	2.03%	175,000	175,000
Operating sup	800	1,700	900	(800)	-47.06%	900	900
Recycling prg	45,340	48,384	49,350	966	2.00%	49,350	49,350
Recycling bins	1,500	1,650	1,650	0	0.00%	1,650	1,650
Unacceptable	525	6,000	6,000	0	0.00%	6,000	6,000
Monitoring	0	5,000	5,000	0	0.00%	5,000	5,000
Article #30	385,167	436,450	457,100	20,650	4.73%	457,100	457,100

Article 31: To see what sum the Town will vote to raise and appropriate for the Health Department account.

Amount requested: \$154,220

Selectmen recommend the amount requested – Voted 4-0. Budget Board recommends the amount requested – Voted 8-0.

		2011	2012			2012	2012
	2010	Approved	Town	Increase	Percentage	Selectmen	Budget Bd
	Actual	Budget	Manager	(Decrease)	Difference	Request	Request
Health							
Salaries/wages	102,253	111,100	114,996	3,896	3.51%	114,996	114,996
Health Officer	0	150	150	0	0.00%	150	150
Overtime	97	300	300	0	0.00%	300	300
FICA	8,588	8,675	8,979	304	3.50%	8,979	8,979
MSRS	1,805	3,700	4,815	1,115	30.14%	4,815	4,815
ICMA	1,925	2,002	2,072	70	3.50%	2,072	2,072
RHSP	0	1,365	1,413	48	3.52%	1,413	1,413
Health	7,159	7,827	8,480	653	8.34%	8,480	8,480
Travel/Mtgs	4,482	4,500	4,800	300	6.67%	4,800	4,800
Training/Ed	313	200	250	50	25.00%	250	250
Uniforms	268	300	300	0	0.00%	300	300
Electricity	659	750	700	(50)	-6.67%	700	700
Telephone	723	1,000	800	(200)	-20.00%	800	800
Heating Fuel	1,100	1,100	1,100	0	0.00%	1,100	1,100
Office supplies	304	500	500	0	0.00%	500	500
Operating sup	1,538	1,200	1,500	300	25.00%	1,500	1,500
Postage	75	75	75	0	0.00%	75	75
Photocopier	302	340	340	0	0.00%	340	340
Buildings	1,332	1,350	1,350	0	0.00%	1,350	1,350
Unacceptable	1,102	1,100	1,300	200	18.18%	1,300	1,300
Article #31	134,025	147,534	154,220	6,686	4.53%	154,220	154,220

Article 32: To see what sum the Town will vote to raise and appropriate for the Welfare account.

Amount requested: \$10,200

		2011	2012			2012	2012
	2010	Approved	Town	Increase	Percentage	Selectmen	Budget Bd
	Actual	Budget	Manager	(Decrease)	Difference	Request	Request
Welfare							
Training/Ed	110	100	100	0	0.00%	100	100
Office supply	44	100	100	0	0.00%	100	100
Welfare	6,945	12,000	10,000	(2,000)	-16.67%	10,000	10,000
Article #32	7,099	12,200	10,200	(2,000)	-16.39%	10,200	10,200

Article 33: To see what sum the Town will vote to raise and appropriate for the Social Service Agency account.

Amount requested: \$20,500

		2011	2012			2012	2012
	2010	Approved	Town	Increase	Percentage	Selectmen	Budget Bd
	Actual	Budget	Manager	(Decrease)	Difference	Request	Request
Social Services							
YCCCA	3,200	3,500	3,500	0	0.00%	3,500	3,500
Day One	1,000	1,000	1,000	0	0.00%	500	500
Caring Unlimit	744	996	996	0	0.00%	1,500	1,500
Counseling	3,000	3,000	3,000	0	0.00%	3,000	3,000
Child Abuse	500	500	500	0	0.00%	500	500
SMAAging	2,000	2,200	2,200	0	0.00%	1,500	1,500
SC Lower Vill	2,500	2,500	2,500	0	0.00%	2,500	2,500
Bidd Free Clin	1,500	1,500	1,500	0	0.00%	2,500	2,500
Red Cross	600	600	600	0	0.00%	600	600
YC Shelters	2,000	2,000	2,000	0	0.00%	2,500	2,500
SMPAwareness	0	0	0	0	0.00%	0	0
SARS	500	500	500	0	0.00%	400	400
SMartha Food	0	0	0	0	0.00%	1,000	1,000
YC Food	650	650	650	0	0.00%	500	500
SMMC VN	0	0	0	0	0.00%	0	0
Article #33	18,194	18,946	18,946	0	0.00%	20,500	20,500

Article 34: To see what sum the Town will vote to raise and appropriate for the Health and Welfare – Other Services account.

Amount requested: \$34,215

		2011	2012			2012	2012
	2010	Approved	Town	Increase	Percentage	Selectmen	Budget Bd
	Actual	Budget	Manager	(Decrease)	Difference	Request	Request
Shellfish Conse	Shellfish Conservation						
Salaries/wages	2,000	1,987	2,057	70	3.52%	2,057	2,057
FICA	153	152	158	6	3.95%	158	158
Travel/Mtgs	574	500	500	0	0.00%	500	500
Operating sup	198	500	0	(500)	-100.00%	0	0
SUBTOTAL	2,925	3,139	2,715	(424)	-13.51%	2,715	2,715
HB-H20 Quality Program							
Expert/Profess	1,045	3,000	2,000	(1,000)	-33.33%	2,000	2,000
SUBTOTAL	1,045	3,000	2,000	(1,000)	-33.33%	2,000	2,000
Public Restroor	ns						
Dock Square	20,117	22,000	22,000	0	0.00%	22,000	22,000
GR portables	0	5,500	5,500	0	0.00%	5,500	5,500
Colony portabl	0	2,000	2,000	0	0.00%	2,000	2,000
SUBTOTAL	20,117	29,500	29,500	0	0.00%	29,500	29,500
Article #34	24,087	35,639	34,215	(1,424)	-4.00%	34,215	34,215

Article 35: To see what sum the Town will vote to raise and appropriate for the Highway Department account.

Amount requested: \$648,600

		2011	2012			2012	2012
	2010	Approved	Town	Increase	Percentage	Selectmen	Budget Bd
	Actual	Budget	Manager	(Decrease)	Difference	Request	Request
Highway dept							
Salaries/wages	257,377	279,525	290,850	11,325	4.05%	290,850	290,850
Overtime	8,344	17,000	17,000	0	0.00%	17,000	17,000
FICA	21,770	24,106	24,784	678	2.81%	24,784	24,784
MSRS	7,438	10,378	13,545	3,167	30.52%	13,545	13,545
ICMA	4,294	6,558	6,806	248	3.78%	6,806	6,806
RHSP	0	3,198	1,991	(1,207)	-37.74%	1,991	1,991
Health	86,296	96,274	103,399	7,125	7.40%	103,399	103,399
Uniforms	3,519	3,750	3,750	0	0.00%	3,750	3,750
Telephone	1,764	2,350	2,350	0	0.00%	2,350	2,350
Expert/Profess	1,416	3,500	3,500	0	0.00%	3,500	3,500
Rentals	4,253	4,800	4,800	0	0.00%	4,800	4,800
Street marking	4,884	7,500	7,500	0	0.00%	7,500	7,500
Office supplies	897	200	200	0	0.00%	200	200
Operating supp	1,414	3,300	3,300	0	0.00%	3,300	3,300
Equipment	6,025	5,000	5,000	0	0.00%	5,000	5,000
Photocopier	304	325	325	0	0.00%	325	325
Culverts	2,651	5,500	5,500	0	0.00%	5,500	5,500
Gravel	4,890	5,000	5,000	0	0.00%	5,000	5,000
Salt	54,749	60,000	60,000	0	0.00%	60,000	60,000
Sand	7,842	10,000	10,000	0	0.00%	10,000	10,000
Liquid road treat	5,000	6,000	6,000	0	0.00%	6,000	6,000
Patch	2,728	4,000	4,000	0	0.00%	4,000	4,000
Signs	4,905	6,000	6,000	0	0.00%	6,000	6,000
Hand tools	654	0	0	0	0.00%	0	0
Gas	6,479	9,000	9,000	0	0.00%	9,000	9,000
Diesel	10,165	25,000	25,000	0	0.00%	25,000	25,000
Safety Equipment	0	1,000	1,000	0	0.00%	1,000	1,000
Buildings	2,289	2,000	2,000	0	0.00%	2,000	2,000
Vehicles/Equip	36,483	26,000	26,000	0	0.00%	26,000	26,000
FEMA	1,246	0	0	0	0.00%	0	0
SUBTOTAL	550,076	627,264	648,600	21,336	3.40%	648,600	648,600
Town Forest							
Operating supp	0	0	0	0	0.00%	0	0
SUBTOTAL	0	0	0	0	0.00%	0	0
Article #35	550,076	627,264	648,600	21,336	3.40%	648,600	648,600

Article 36: To see what sum the Town will vote to raise and appropriate for the Highway Department capital expense account.

Amount requested: \$155,000

Selectmen recommend the amount requested – Voted 4-0. Budget Board recommends the amount requested – Voted 8-0.

		2011	2012			2012	2012
	2010	Approved	Town	Increase	Percentage	Selectmen	Budget Bd
	Actual	Budget	Manager	(Decrease)	Difference	Request	Request
Capital Outlay/Hig	hway						
Equipment	7,608	28,200	0	(28,200)	-100.00%	0	0
Building Improve	0	7,329	110,000	102,671	1400.89%	55,000	55,000
Vehicles	0	0	100,000	100,000	0.00%	100,000	100,000
Heavy Equipment	6,886	0	0	0	0.00%	0	0
Vehicle Reserve	0	100,000	0	(100,000)	-100.00%	0	0
Article #36	14,494	135,529	210,000	74,471	54.95%	155,000	155,000

Article 37: To see what sum the Town will vote to raise and appropriate for the Road Improvement capital expense account.

Amount requested: \$170,000

Selectmen recommend the amount requested – Voted 4-0. Budget Board recommends the amount requested – Voted 8-0.

		2011	2012			2012	2012
	2010	Approved	Town	Increase	Percentage	Selectmen	Budget Bd
	Actual	Budget	Manager	(Decrease)	Difference	Request	Request
Capital Outlay/Road improvement							
Road Improve	100,108	0	130,000	130,000	100.00%	170,000	170,000
Article #37	100,108	0	130,000	130,000	100.00%	170,000	170,000

Article 38: To see what sum the Town will vote to raise and appropriate for the Sidewalk Improvement capital expense account.

Amount requested: \$15,000

		2011	2012			2012	2012
	2010	Approved	Town	Increase	Percentage	Selectmen	Budget Bd
	Actual	Budget	Manager	(Decrease)	Difference	Request	Request
Capital Outlay/Sidewalk construction							
Miscellaneous	5,000	45,915	25,000	(20,915)	-45.55%	15,000	15,000
Article #38	5,000	45,915	25,000	(20,915)	-45.55%	15,000	15,000

Article 39: To see what sum the Town will vote to raise and appropriate for the Mechanic Department account.

Amount requested: \$102,969

Selectmen recommend the amount requested – Voted 4-0. Budget Board recommends the amount requested – Voted 8-0.

		2011	2012			2012	2012
	2010	Approved	Town	Increase	Percentage	Selectmen	Budget Bd
	Actual	Budget	Manager	(Decrease)	Difference	Request	Request
Mechanic							
Salaries/wages	52,225	54,124	56,023	1,899	3.51%	56,023	56,023
Overtime	850	2,000	2,000	0	0.00%	2,000	2,000
FICA	3,879	4,422	4,572	150	3.39%	4,572	4,572
MSRS	1,493	1,964	2,553	589	29.99%	2,553	2,553
ICMA	0	1,684	1,741	57	3.38%	1,741	1,741
RHSP	0	1,110	1,149	39	3.51%	1,149	1,149
Health	15,977	17,471	18,931	1,460	8.36%	18,931	18,931
Uniforms	1,424	1,400	1,400	0	0.00%	1,400	1,400
Electricity	3,631	4,000	4,000	0	0.00%	4,000	4,000
Heating Fuel	2,360	4,500	4,500	0	0.00%	4,500	4,500
Equipment	2,512	3,100	3,100	0	0.00%	3,100	3,100
Tools	1,813	3,000	3,000	0	0.00%	3,000	3,000
Article #39	86,164	98,775	102,969	4,194	4.25%	102,969	102,969

Article 40: To see what sum the Town will vote to raise and appropriate for the Utilities account.

Amount requested: \$155,489

		2011	2012			2012	2012
	2010	Approved	Town	Increase	Percentage	Selectmen	Budget Bd
	Actual	Budget	Manager	(Decrease)	Difference	Request	Request
Utilities							
Fire hydrants	103,657	105,790	108,039	2,249	2.13%	108,039	108,039
Street lights	46,983	47,450	47,450	0	0.00%	47,450	47,450
Article #40	150,640	153,240	155,489	2,249	1.47%	155,489	155,489

Article 41: To see what sum the Town will vote to raise and appropriate for the Public Works Boards and Committees account.

Amount requested: \$45,983

		2011	2012			2012	2012
	2010	Approved	Town	Increase	Percentage	Selectmen	Budget Bd
	Actual	Budget	Manager	(Decrease)	Difference	Request	Request
Conservation SI	hade Tree						
Shade Warden	500	500	500	0	0.00%	500	500
FICA	38	38	38	0	0.00%	38	38
Planting	3,621	2,000	2,000	0	0.00%	2,000	2,000
Tree treatment	10,514	18,000	18,000	0	0.00%	18,000	18,000
Cutting/pruning	8,571	8,000	8,000	0	0.00%	8,000	8,000
Fertilizing	0	3,000	3,000	0	0.00%	3,000	3,000
Miscellaneous	163	1,000	1,000	0	0.00%	1,000	1,000
SUBTOTAL	23,407	32,538	32,538	0	0.00%	32,538	32,538
Cemetery							
Salaries/wages	2,581	4,500	4,500	0	0.00%	4,500	4,500
FICA	197	345	345	0	0.00%	345	345
Cutting/pruning	5,260	2,500	2,500	0	0.00%	2,500	2,500
Miscellaneous	149	2,000	2,000	0	0.00%	2,000	2,000
Arundel Cem	4,100	4,100	4,100	0	0.00%	4,100	4,100
SUBTOTAL	12,287	13,445	13,445	0	0.00%	13,445	13,445
Article #41	35,694	45,983	45,983	0	0.00%	45,983	45,983

Article 42: To see what sum the Town will vote to raise and appropriate for the Recreation Department account.

Amount requested: \$299,570

Selectmen recommend the amount requested – Voted 4-0. Budget Board recommends the amount requested – Voted 8-0.

		2011	2012			2012	2012
	2010	Approved	Town	Increase	Percentage	Selectmen	Budget Bd
	Actual	Budget	Manager	(Decrease)	Difference	Request	Request
Recreation							
Salaries/wages	122,940	125,861	131,019	5,158	4.10%	131,019	131,019
Summer Salaries	26,565	28,887	29,619	732	2.53%	29,619	29,619
After school sal	4,206	4,922	6,125	1,203	24.44%	6,125	6,125
Overtime	43	0	0	0	0.00%	0	0
Program Events	3,590	7,000	7,000	0	0.00%	7,000	7,000
FICA	12,018	12,987	13,539	552	4.25%	13,539	13,539
MSRS	3,431	4,405	5,765	1,360	30.87%	5,765	5,765
ICMA	2,396	3,089	3,220	131	4.24%	3,220	3,220
RHSP	0	1,964	2,048	84	4.28%	2,048	2,048
Health	38,571	43,301	46,315	3,014	6.96%	46,315	46,315
Dues & Fees	120	120	120	0	0.00%	120	120
Travel/Mtgs	961	1,000	1,000	0	0.00%	1,000	1,000
Training/Ed	691	750	1,000	250	33.33%	1,000	1,000
Electricity	1,087	2,170	900	(1,270)	-58.53%	900	900
Telephone	615	856	720	(136)	-15.89%	720	720
Heating fuel	0	0	800	800	100.00%	800	800
Water	0	150	150	0	0.00%	150	150
Advertising	0	75	75	0	0.00%	75	75
Office supplies	192	200	350	150	75.00%	350	350
Operating supp	4,462	4,000	4,000	0	0.00%	4,000	4,000
Postage	75	75	75	0	0.00%	75	75
Concessions	2,107	2,200	2,200	0	0.00%	2,200	2,200
Vehicles/Equip	365	300	600	300	100.00%	600	600
Program events	43,927	42,304	42,930	626	1.48%	42,930	42,930
Article #42	268,362	286,616	299,570	12,954	4.52%	299,570	299,570

Article 43: To see what sum the Town will vote to raise and appropriate for the Recreation Department capital expense account.

Amount requested: \$10,000

		2011	2012			2012	2012
	2010	Approved	Town	Increase	Percentage	Selectmen	Budget Bd
	Actual	Budget	Manager	(Decrease)	Difference	Request	Request
Capital Outlay/Recreation							
Parsons Field	9,298	0	12,600	12,600	100.00%	10,000	10,000
Silas Perkins	0	25,000	0	(25,000)	-100.00%	0	0
Article #43	9,298	25,000	12,600	(12,400)	-49.60%	10,000	10,000

Article 44: To see what sum the Town will vote to raise and appropriate for the Louis T. Graves Memorial Public Library account.

Amount requested: \$111,000

Selectmen recommend the amount requested – Voted 4-0. Budget Board recommends the amount requested – Voted 8-0.

		2011	2012			2012	2012
	2010	Approved	Town	Increase	Percentage	Selectmen	Budget Bd
	Actual	Budget	Manager	(Decrease)	Difference	Request	Request
Graves Library	,						
Library	98,000	99,000	111,000	12,000	12.12%	111,000	111,000
Article #44	98,000	99,000	111,000	12,000	12.12%	111,000	111,000

Article 45: To see what sum the Town will vote to raise and appropriate for the Cape Porpoise Community Library account.

Amount requested: \$11,175

Selectmen recommend the amount requested – Voted 4-0. Budget Board recommends the amount requested – Voted 8-0.

		2011	2012			2012	2012
	2010	Approved	Town	Increase	Percentage	Selectmen	Budget Bd
	Actual	Budget	Manager	(Decrease)	Difference	Request	Request
Cape Porpoise Library							
Library	11,175	11,175	11,175	0	0.00%	11,175	11,175
Article #45	11,175	11,175	11,175	0	0.00%	11,175	11,175

Article 46: To see what sum the Town will vote to raise and appropriate for the Parson's Way account.

Amount requested: \$2,800

		2011	2012			2012	2012
	2010	Approved	Town	Increase	Percentage	Selectmen	Budget Bd
	Actual	Budget	Manager	(Decrease)	Difference	Request	Request
Parsons Way			_			-	-
Cutting/pruning	2,785	2,800	2,800	0	0.00%	2,800	2,800
Article #46	2,785	2,800	2,800	0	0.00%	2,800	2,800

Article 47: To see what sum the Town will vote to raise and appropriate for a Contingency account for unanticipated expenses of the Town's operation.

Amount requested: \$40,000

Selectmen recommend the amount requested – Voted 4-0. Budget Board recommends the amount requested – Voted 8-0.

		2011	2012			2012	2012
	2010	Approved	Town	Increase	Percentage	Selectmen	Budget Bd
	Actual	Budget	Manager	(Decrease)	Difference	Request	Request
Contingency						-	•
Salaries/wages	10,000	5,000	5,000	0	0.00%	5,000	5,000
Fuel	0	0	5,000	5,000	100.00%	5,000	5,000
Miscellaneous	30,000	30,000	30,000	0	0.00%	30,000	30,000
Article #47	40,000	35,000	40,000	5,000	14.29%	40,000	40,000

Article 48: To see what sum the Town will vote to raise and appropriate for the Miscellaneous Agencies account.

Amount requested: \$7,535

		2011	2012			2012	2012
	2010	Approved	Town	Increase	Percentage	Selectmen	Budget Bd
	Actual	Budget	Manager	(Decrease)	Difference	Request	Request
Miscellaneous	Agencies						-
Memorial Day	1,150	2,150	1,650	(500)	-23.26%	1,650	1,650
DS Monument	1,845	1,845	2,135	290	15.72%	2,135	2,135
4th of July	3,500	3,750	3,750	0	0.00%	3,750	3,750
Shore Trolley	7,000	0	0	0	0.00%	0	0
K'port Historic	0	0	0	0	0.00%	0	0
Article #48	13,495	7,745	7,535	(210)	-2.71%	7,535	7,535

Article 49: To see what sum the Town will vote to raise and appropriate for the payment of Bonds, Notes and Interest.

Amount requested: \$415,839

Selectmen recommend the amount requested – Voted 4-0. Budget Board recommends the amount requested – Voted 8-0.

		2011	2012			2012	2012
	2010	Approved	Town	Increase	Percentage	Selectmen	Budget Bd
	Actual	Budget	Manager	(Decrease)	Difference	Request	Request
Debt Service							
Sewer Bond 1992	75,000	75,000	75,000	0	0.00%	75,000	75,000
Sewer Bond 2003	27,779	28,162	28,563	401	1.42%	28,563	28,563
MMA Bond 2005	74,928	77,403	80,266	2,863	3.70%	80,266	80,266
GOB Roads 2009	160,000	160,000	160,000	0	0.00%	160,000	160,000
Int Sewer Bd 92	17,718	12,657	7,594	(5,063)	-40.00%	7,594	7,594
Int Sewer Bd 03	9,111	8,719	8,308	(411)	-4.71%	8,308	8,308
Int MMA Bond 05	21,195	18,243	15,169	(3,074)	-16.85%	15,169	15,169
Int GOB Rds 09	57,879	51,162	40,939	(10,223)	-19.98%	40,939	40,939
Article #49	443,610	431,346	415,839	(15,507)	-3.60%	415,839	415,839

Article 50: To see what sum the Town will vote to raise and appropriate for the Special Projects capital expense account.

Amount requested: \$100,000

Selectmen recommend the amount requested – Voted 4-0. Budget Board recommends the amount requested – Voted 8-0.

		2011	2012			2012	2012
	2010	Approved	Town	Increase	Percentage	Selectmen	Budget Bd
	Actual	Budget	Manager	(Decrease)	Difference	Request	Request
Capital Outlay/Special Projects							
S Brook Drain	0	0	180,000	180,000	100.00%	100,000	100,000
Article #50	0	0	180,000	180,000	100.00%	100,000	100,000

Article 51: To see if the Town will vote to ratify an overdraft in the Legal Fees account for the 2010-2011 fiscal year and to authorize the Selectmen to transfer a sufficient sum from the Undesignated Fund balance to cover said overdraft.

Selectmen recommend the adoption of this article – Voted 4-0. Budget Board recommends the adoption of this article – Voted 7-1. **Article 52:** To see what sum the Town will vote to raise and appropriate for the Legal Fees account.

Amount requested: \$385,000

Selectmen recommend the amount requested – Voted 4-0. Budget Board recommends the amount requested – Voted 8-0.

		2011	2012			2012	2012
	2010	Approved	Town	Increase	Percentage	Selectmen	Budget Bd
	Actual	Budget	Manager	(Decrease)	Difference	Request	Request
Legal fees							
Ordinance Develop	1,251	15,000	15,000	0	0.00%	15,000	15,000
Ordinance Compli	4,345	12,000	12,000	0	0.00%	12,000	12,000
Enforce/Appeals	4,248	37,000	37,000	0	0.00%	37,000	37,000
Admin/General	3,972	8,000	8,000	0	0.00%	8,000	8,000
Personnel/Union	1,140	4,000	4,000	0	0.00%	4,000	4,000
Sp Proj/Contracts	3,920	9,000	9,000	0	0.00%	9,000	9,000
GRB Litigation	104,983	250,000	300,000	50,000	20.00%	300,000	300,000
Article #52	123,859	335,000	385,000	50,000	14.93%	385,000	385,000

Article 53: To see if the Town will vote to appropriate the sum of \$2,052,071 from estimated non-property tax revenues to reduce the property tax commitment, together with all categories of funds, which may be available from the federal government, and to also use \$500,000 from undesignated fund balance to reduce the property tax commitment.

Selectmen recommend adoption of the article – Voted 4-0. Budget Board recommends adoption of the article – Voted 8-0.

Article 54: Shall the Town vote to accept and expend from the following categories of funds as provided by the State of Maine: Municipal Revenue Sharing, Educational Certification Block Grant, Educational Tax Relief Grant, Public Library State Aid, Urban Rural Road Initiative Program, Civil Emergency Funds, Snowmobile Registration Funds, Tree Growth Reimbursement, General Assistance Reimbursement, Veterans Exemption Reimbursement, Department of Economic & Community Development Grant Program, Maine Emergency Management Agency, Homestead Exemption Reimbursement, and all other state and federal grants and funds?

Selectmen recommend adoption of the article – Voted 4-0. Budget Board recommends adoption of the article – Voted 8-0.

Article 55: To see if the Town will vote to increase the property tax levy limit established by State law for the Town of Kennebunkport in the event that the municipal budget approved under the previous warrant articles will result in a tax commitment that is greater than the current property tax levy limit. (**By State law, the vote on this article must be by written ballot.**)

Levy limit amount: \$4,429,194

Selectmen recommend adoption of the article – Voted 4-0. Budget Board recommends adoption of the article – Voted 8-0.

HEREOF FAIL NOT TO MAKE DUE SERVICE of this Warrant and a return of your doing thereon, at a time and place of said meeting.

GIVEN UNDER OUR HANDS this 28th day of April, 2011, Kennebunkport, Maine.

Mathew J. Lanigan	Stuart E. Barwise
Allen A. Daggett	Sheila W. Matthews-Bull
D. Michael Weston, Chair	
A majority of the Selectmen of the To	own of Kennebunkport, Maine
A true copy of the warrant attest:	
April Dufoe, Town Clerk	

			PERTY TAX RE	VENUE			
		2011	2012			2012	2012
	2010	Approved	Town	Increase	Percentage	Selectmen	Budget Bd
	Actual	Budget	Manager	(Decrease)	Difference	Request	Request
Excise taxes							
Auto excise	797,876	750,000	750,000	0	0.00%	750,000	750,000
Boat excise	13,448	13,500	13,500	0	0.00%	13,500	13,500
Intergovernmental							
State revenue sharing	124,884	100,000	100,000	0	0.00%	100,000	100,000
Homestead exemption	39,273	29,500	29,500	0	0.00%	29,500	29,500
Local road assistance	52,356	52,356	52,356	0	0.00%	52,356	52,356
Snowmobile	576	0	0	0	0.00%	0	0
Veterans' exemption	2,447	2,000	2,000	0	0.00%	2,000	2,000
General assistance	3,214	6,000	5,000	(1,000)	-16.67%	5,000	5,000
Miscellaneous	41,311	0	0	0	0.00%	0	0
BETE reimbursement	0	0	0	0	0.00%	0	0
Wellness Grant	835	1,520	1,360	(160)	-10.53%	1,360	1,360
FEMA Reimbursement	34,027	0	0;	0	0.00%	0	0
Rachel Carson Wildlife	4,794	5,000	5,000	0	0.00%	5,000	5,000
COPS grant	0	0	74,505	74,505	100.00%	74,505	74,505
Charges for services			,				
Interest on taxes	27,454	30,000	30,000	0	0.00%	30,000	30,000
Lien costs	2,560	0	0	0	0.00%	0	0
Town clerk fees	6,038	7,000	7,000	0	0.00%	7,000	7,000
Dogs	3,030	3,100	3,100	0	0.00%	3,100	3,100
Agent fees	11,437	11,500	11,500	0	0.00%	11,500	11,500
Building permits	96,998	80,000	100,000	20,000	25.00%	100,000	100,000
Plumbing permits	7,243	6,000	8,000	2,000	33.33%	8,000	8,000
Land use ordinances	250	300	300	2,000	0.00%	300	300
	319	800	800	0	0.00%	800	800
Board of appeals	9,705	8,000	10,000	2,000	25.00%	10,000	10,000
Planning board	2,600	2,700	2,800	100	3.70%	2,800	2,800
Liquor license	2,900	3,000	2,900	(100)	-3.33%	2,900	2,900
Victualers licenses	2,900	2,100	2,250	150	7.14%	2,250	2,250
Passport fees		26,000	27,000	1,000	3.85%	27,000	27,000
Parking violations	35,114		5,000	2,500	100.00%	5,000	5,000
Police special detail	4,815	2,500	85,000	5,000	6.25%	85,000	85,000
Goose Rocks Beach stickers	86,104	80,000				5,000	5,000
Nurses fees	4,285	5,000	5,000	0	0.00%		185,000
Recreation fees	160,073	180,000	185,000	5,000	2.78%	185,000	4,600
Shellfish licenses	4,260	5,000	4,600	(400)	-8.00%	4,600	250
Fire miscellaneous	250	250	250	0	0.00%	250	250
Miscellaneous			2 200		0.000/	2.000	2.000
Recreation concessions	2,869	3,000	3,000	0	0.00%	3,000	3,000
Backstop donations	56	0	0	0 !	0.00%	70.040	70.040
MSR credit regular	35,420	61,288	79,949	18,661	30.45%	79,949	79,949
MSR credit police	36,826	56,136	74,601	18,465	32.89%	74,601	74,601
Police miscellaneous	9,983	2,500	2,500	0	0.00%	2,500	2,500
Investment income	81,716	36,000	40,000	4,000	11.11%	40,000	40,000
Miscellaneous income	4,056	10,000	10,000	0	0.00%	10,000	10,000
Use of undesignated fund	300,000	300,000	350,000	50,000	16.67%	500,000	500,000
Use of designated fund	0	61,277	23,500	(37,777)	-61.65%	23,500	23,500
Insurance dividend	4,317	0	0	0	0.00%	0	0
Shade Tree	500	0	0	0	0.00%	0	0
Dock Square Transfer	200,000	200,000	230,000	30,000	15.00%	230,000	230,000
Conservation Donation	10,014	10,000	10,000	0	0.00%	10,000	10,000
Sewer Trans	25,000	25,000	25,000	0	0.00%	25,000	25,000
Sale of town property	1,897	5,000	5,000	0	0.00%	5,000	5,000
Macomber transfer	500	500	800	300	60.00%	800	800
GA donations	9,340	0	0	0	0.00%	0	0
Health council	6,143	0	0	0	0.00%	0	0
DS transfer Restrooms	22,000	24,000	24,000	0	0.00%	24,000	24,000
DS transfer Trolley	7,000	0	0	0	0.00%	0	01
DO Garlotot Froncy	1,550						
Total Revenues	2,340,313	2,207,827	2,402,071	194,244	8.80%	2,552,071	2,552,071
	_,,•.•	,,	, /	,,			

INTRODUCTION TO THE FISCAL YEAR 2012 BUDGET

The budget as proposed represents an increase on the municipal side of 6.4% in the total municipal tax commitment. It is not easy or pleasant to have to ask for additional tax effort; however, this budget reflects a deliberate effort to meet the infrastructure and other capital needs facing the Town. Last year during the budget reviews, both the Board of Selectmen and the Budget Board asked the Town Manager to put together a multi-year capital plan for the FY12 budget that would allow the Town to better plan for future expenditures. As a result, the capital budget as presented for FY12 is almost 65% higher than the budget approved in FY11. In addition, staff has projected anticipated capital projects and needs through FY17, which can serve as a starting point for future planning by the Board of Selectmen and the Budget Board.

On the operating side of the budget, the department heads endeavored to hold the line or reduce costs wherever possible. Almost all departmental increases are related to personnel and benefits, and are therefore unavoidable without reducing staff and services. Neither the Board of Selectmen nor the Budget Board requested reductions in staff to achieve budget savings. There is actually a <u>decrease</u> in the non-personnel costs within the operating departments, and the combined increase in budget for all municipal departments is 3.3%.

Overall, the FY12 municipal budget as submitted is \$6.9 million, an increase of \$585,804. The capital outlay budget accounts for 51% of that amount with an increase in expenditures of \$297,706. The increase in salaries and benefits is \$217,479. However, 34% of this amount (\$74,505) is grant funded and does not increase the property tax.

Overall, the projected increase in revenues is 15.6%. This includes, however, a \$200,000 increase in use of fund balance and \$74,505 in grant funding. Non-property tax revenues less use of fund balance will experience modest growth. Removing the fund balance growth brings the increase in revenues to 7.2%. The most encouraging aspect of revenue growth is in development fees, including building permits, plumbing permits and Planning Board fees, which reflect an increase in economic activity.

The County assessment increased 4% (\$30,482) despite the fact that the County kept its budget essentially the same as FY11. This reflects the continuing strength of property values in Kennebunkport in comparison to those in other York County municipalities. The county assessment is based strictly on the State equalized valuation in each community. It should be noted that the State uses two-year-old data to determine valuation.

The final assessment for education will be determined by voters in all three member towns of RSU-21. The assessment increase is projected to be between 1.4% and 4.1% depending on the outcome of the vote on a ballot initiative that would change the existing cost-sharing formula.

ANALYSIS OF EXPENDITURES

	2011 Approved	2012 Selectmen/	Increase	%
Expense/Department	Budget	Budget Board	(Decrease)	Diff
Personnel salaries	2,370,708	2,476,109	105,401	4.45%
Staff retirement and health	859,385	971,463	112,078	13.04%
Staff development & education	80,015	82,105	2,090	2.61%
Utilities	248,394	250,489	2,095	0.84%
Legal	335,000	385,000	50,000	14.93%
Waste disposal	432,350	453,200	20,850	4.82%
Contracted services	200,735	192,127	(8,608)	-4.29%
Insurance	120,626	136,861	16,235	13.46%
Vehicle Fuel	76,775	81,775	5,000	6.51%
Road maintenance supplies	90,500	90,500	0	0.00%
Supplies	118,520	119,715	1,195	1.01%
Repairs & maintenance	89,765	91,945	2,180	2.43%
Debt service	431,346	415,839	(15,507)	-3.60%
Outside Agencies	247,766	278,252	30,486	12.30%
Other expenses	216,086	179,135	(36,951)	-17.10%
Social Services	18,946	20,500	1,554	8.20%
Capital Outlay	458,544	756,250	297,706	64.92%
Totals	6,395,461	6,981,265	585,804	9.16%

Personnel: Wages and salaries represent 38% of the operating budget. This year's increase of 4.4% includes a new grant-funded position in the Police Department. If the cost of this position is deducted from the proposed FY12 salary total, the increase from last year is \$58,268 or 2.4%. The budget reflects cost savings achieved through organizational restructuring in the Fire Department and in the Town office administration.

FY12 reflects the third and final year of the collective bargaining agreement with Town employees. The wage adjustments over the three-year period averaged 2.2% per year.

Staff Retirement and Health: Overall costs are up \$112,000. Over half of this increased cost is offset by revenues totaling \$60,000; including costs related to the grant-funded police officer and a required 30% increase in employer contributions to the Maine State Retirement System (MSRS). After taking into account these revenues, the net increase in this category is 6%. For many years, the Town has benefited from a positive credit balance with MSRS. This credit balance has remained stable because the annual cost to the Town for retirement contributions has been offset by investment growth in the MSRS account. The Town will need to monitor the sustainability of this credit balance in light of the decision by MSRS to increase municipal contributions to the retirement system. When the Town's credit balance fund is depleted, the Town would need to budget for the annual cost of retirement contributions. As this circumstance nears, the Town should begin a

phased increase in Town operating budget funding and a corresponding decrease in MSRS credit balance contributions.

This budget anticipates an 8% increase in health insurance costs over FY11, which equates to \$39,500.

Legal: The Town remains engaged in litigation with a number of beachfront property owners at Goose Rocks Beach. This is a complex and involved matter that requires extended legal work. The Judge has set a target date for trial in FY12. For this reason, the budget is increased \$50,000 over last year. The revenue budget includes a corresponding increase in the use of undesignated fund balance which would keep the contribution from property tax revenues equal to FY11.

Solid Waste: The 5% increase is primarily due to an increase in the cost of tipping fees for solid waste at the MERC plant (Maine Energy Recovery Company). For the past eight years, the annual adjustment to tipping fees has been tied to the CPI increase. This year, however, the tipping fee has increased an additional 20% because of the expiration of a temporary disposal credit that was implemented in 2004. The Town will work with its trash collection contractor, Oceanside Rubbish, to reduce tonnage directed to MERC by increasing the portion of waste that is recycled, particularly commercial waste.

Contracted Services: Down 4%. The Town is reducing the utilization of the Assessor's Agent over time as the Assessor's Assistant gains experience and additional training and certification.

Insurance: Up 13%. Workers Compensation insurance has increased \$12,000 due to an increase in the Town's experience rating over the past 18 months. One or two individual claims can have a large effect if the claims are lengthy and expensive.

Outside Agencies: Up 12%. The Town Manager's budget includes a \$16,000 increase for KEMS (the actual request was \$26,000). Graves Library is requesting an increase of \$12,000.

Other Expenses: Down 17%. Funding for the local circuit breaker program is reduced to \$20,000 which should be sufficient to fully meet the need. There are still sufficient funds available in a reserve account to fund this program without appropriating additional property tax dollars.

Capital Outlay: Capital costs are increased 65% from FY11 (\$297,706). The proposed capital budget represents 11% of total expenditures. Over the past two budgets, capital expenditures were reduced (5% and 7% respectively) to reflect the decline in revenues and the troubled economy. These levels are not adequate to the needs of the Town over time, and the proposed increase is reflective of that. By way of comparison, capital expenses represented 14.5% of the total in FY08 and 9% of the total in FY09. The capital budget is further discussed below.

Administration Capital

Historic Preservation: \$5,000 allocation for ongoing preservation of historical documents at Town Hall.

Police Capital

- o <u>Equipment</u>: \$7,500 is requested to purchase a mobile lap top unit for one of the new cruisers and to upgrade software and equipment for the video functions in all the cruisers.
- o <u>Vehicles</u>: The Department is requesting funds to replace two cruisers. As of March 1, the 2008 vehicle had 105,000 miles and the 2009 had 89,000 miles. The repair experience of both vehicles is accelerating due to the high mileage and constant use.

Communications Capital

o <u>Equipment</u>: The Town is on schedule to make required upgrades to make all radios narrowband-capable prior to 2012. The requested allocation of \$12,500 will fund three base radios.

Fire Capital

- o <u>Equipment</u>: The Fire Department has over 140 air bottles that must be replaced no later than 15 years from purchase. The Department has developed a replacement schedule through 2021 that will allow for a consistent budget allocation. Appropriation request is \$11,200.
- o <u>Equipment</u>: The Department must perform annual testing of 100 personnel who may wear airtight masks in performance of duties. This allocation of \$8,500 allows the Department to acquire the equipment needed to perform this test in-house.
- o <u>Personal Protective Equipment</u>: This allocation of \$16,500 will allow for the purchase of 9 sets of turn-out gear as either replacements to existing responders or first sets for new responders.
- o <u>Apparatus Reserve</u>: The Department has completed a long-term replacement schedule for all fire apparatus through 2034. This plan projects the use of funding from the Kittredge and Seavey trust funds as well as town appropriations. The funding request is \$130,000. The initial purchase of replacement apparatus would be in FY13.

Highway Capital

o <u>Building Improvements</u>: A structural assessment of the Highway barn revealed that inadequate heating and ventilation functions were causing the metal structure to rust and deteriorate. The requested allocation of \$55,000 is part of a three-year plan for improvements. This initial allocation will be used as a local match for \$42,000 in grant

- funds received for energy efficiency improvements. The grant funds must be expended by September 2011.
- o <u>Vehicles</u>: \$100,000 is requested to contribute to the purchase of a dump/plow vehicle, fully equipped. The truck to be replaced is 11 years old. A replacement schedule for Highway Department vehicles has been completed through FY17.

Road Improvements Capital

o An allocation of \$170,000 is requested for the FY11 paving program. Thirty thousand dollars will be used to repave the public parking lot at the Village Fire Station. This parking lot has not been improved since it was first constructed. The remaining funds (\$140,000) will be used to supplement State MDOT funds for paving much of Rt. 9. The work will be done between Beechwood Avenue and the bridge at Dock Square.

Sidewalk Construction Capital

o Fifteen thousand dollars is requested for the sidewalk reserve fund in order to continue with the pedestrian and bicycle enhancements that are ongoing.

Recreation Capital

o <u>Parson's Field Improvements:</u> \$10,000 is requested for the final phase of drainage improvements to Parson's Field. This work continues to be done by the Highway Department crews, which reduces significantly the cost to the capital budget.

Piers/Rivers and Harbors Capital

o Reserve: At the end of FY11, there will be \$128,000 in the Piers, Rivers and Harbors reserve fund. This budget request is for \$40,000 in anticipation of future maintenance needs at both Cape Porpoise Pier and Government Wharf. Design, engineering and environmental permitting has already been completed for major rehabilitation of Government Wharf at a cost in excess of \$300,000. The Town plans on applying for State funding through MDOT when the next opportunity arises. However, without substantial matching funds, it is very unlikely that the Town's application will be considered. The Town's application this past year was not accepted because of insufficient matching funds.

Special Projects Capital

o <u>S-Brook Drainage</u>: A portion of S-Brook is directed underground over a distance of 850', beginning at the rear of the Maine Stay Inn and

continuing across Maine Street to Elm Street, and then behind a private residence to the large swale near Union Street. This underground structure is made of several different materials, including granite blocks, and is well over 100 years old. Sections of it have collapsed and sinkholes are now appearing. A camera inspection of the drainage structure revealed several problem areas. Although the entire length needs to be replaced, the most urgent repairs are needed where the structure runs across Elm Street at the intersection with Maine, and continues on toward Union Street. There are already several large sinkholes in this section, and it poses the threat of sinkholes within the Elm Street road surface. One hundred thousand dollars is requested to address the portion at Elm Street to Union. Additional funding will be needed next year to replace the remaining section.

State Growth Limit

State law establishes a limit on the growth in municipal tax commitment from year to year. The growth limit can only be exceeded if authorized by voters at Town Meeting. This year, the growth limit on the Town's municipal budget expenditures is \$4,291,317, or 102.5% of the FY11 base. The proposed FY12 tax commitment will exceed the growth limit by \$137,877. For this reason, Article 55 asks voters to authorize exceeding the limit in FY12.

Larry S. Mead, Town Manager

CAPITAL IMPROVEMENTS PROPOSED EXPENDITURES: FISCAL YEAR 2012

Administration – Historic Preservation	\$5,000
Ongoing preservation of records.	
Police – Equipment	\$10,000
ID Maker – cost shared with Fire Department Cruiser Lap Top – Mobile Data Terminal Watchguard Video – cruiser video upgrades & repairs	\$ 2,500 \$ 4,000 \$ 3,500
Police - Vehicles	\$50,000
Cruisers (2): Vehicles (2) fully equipped Less trade-in x 2	\$58,000 (\$ 8,000)
Communications – Equipment	\$12,500
Base radios–Federally required narrow band 100 watt. Will allow to narrow band capability as required in 2012. Includes 3 base radios be years old. Fire Department – Equipment	
SCBA air bottle replacement All SCBA bottles must be tested every 5 years and replaced every 15 years. Over the next 8 years, 138 bottles need to be replaced. Dept. will budget for 14 bottles per year to average cost.	\$11,200
bottles per year to average cost. ID Maker Cost shared with Police Dept. ID pictures are out of date. This will allow use by all Town departments for	\$ 2,500
photo ID. SCBA fit test machine 100 Fire and Police personnel must be tested annually with a fit test for mask on each individual.	\$ 8,500
Fire Department – Firefighter PPE	\$16,550
To purchase required Personal Protective Equipment (turnout gear stringent and annual inspection is required.). Standards are
Fire Department – Radio Replacement	\$15,000

To replace older pagers and purchase new ones for new members.

Fire Department - Hose Reserve

\$5,000

To equip every engine with a lightweight high-rise pack hose and to replace existing damaged hose.

Fire Department – Apparatus Reserve

\$130,000

To place in reserve funds to be used for the future purchase of fire apparatus. A replacement schedule has been developed for all apparatus through FY33. The increasing cost of fire apparatus will require that Town funds be allocated in addition to the Kittredge and Seavey funds for apparatus replacement.

Highway Department – Building Improvements

\$55,000

Replacement of faulty door panels, worn tracks & rollers, and door adjustment. Initial year of a three-year allocation to replace oil fired heaters with efficient propane units, install ventilation, and replace ceiling and insulation. Lack of ventilation is rusting the metal roof deck and damaging insulation. Total cost of project is \$235,000.

Highway Department – Vehicles

\$100,000

Replace 2000 INT 4940 dump/plow truck

\$147,000 fully equipped (15,000) Trade or Sale

Cost: \$132,000

Balance of cost to be come from the vehicle reserve fund.

Road Improvement

\$170,000

Continuation of overlay program on Town roads. Funds will be used to enhance planned maintenance of Rt. 9 by the State DOT. Also, includes a \$30,000 allocation to resurface the North Street parking lot. These funds to be appropriated from Dock Square parking lot fund balance.

Sidewalk Construction

\$15,000

Continuation of sidewalk improvements and pedestrian/bicycle enhancements.

Recreation Department – Parsons Field

\$10,000

To put in proper drainage on the fourth and final side of the field. This will complete the drainage improvements to Parson's Field.

Piers Rivers and Harbors

\$40,000

Future capital repairs— Anticipated boat excise tax collections of \$13,500 and \$26,500 additional appropriation from the general taxes to be reserved for future capital improvements to the Cape Porpoise Pier and Government Wharf.

A portion of S Brook is directed underground between the rear of Maine Stay Inn and Union Street through a 125 year old granite conduit. It is collapsing in several spots and sink holes are forming. The aging drain runs under Elm Street at Maine and the structural integrity of the road is in question. Initial year of a two-year allocation.





Board of Selectmen Town of Kennebunkport, Maine

We were engaged by the Town of Kennebunkport, Maine and have audited the financial statements of the Town of Kennebunkport, Maine as of and for the year ended June 30, 2010. The following statements and exhibits have been excerpted from the 2010 financial statements, a complete copy of which, including our opinion thereon, is available for inspection at the Town Office.

Included herein are:

	<u>Statements</u>
Balance Sheet - Governmental Funds	3
Statement of Revenues, Expenditures, and Changes in Fund	
Balances - Governmental Funds	4
Statement of Net Assets - Proprietary Funds	7
Statement of Revenues, Expenses, and Changes in Net Assets - Proprietary Funds	8

	<u>Exhibits</u>
General Fund:	
Comparative Balance Sheets	A-1
Statement of Revenues, Expenditures, and Changes in Fund Balance - Budget and Actual	A-2
All Other Governmental Funds:	
Combining Balance Sheet	B-1
Combining Statement of Revenues, Expenditures, and Changes in	
Fund Balances	B-2
Nonmajor Special Revenue Funds:	
Combining Balance Sheet	C-1
Combing Statement of Revenues, Expenditures, and Changes in Fund	
Balances	C-2
Nonmajor Capital Projects Funds:	
Combining Balance Sheet	D-1
Combining Statement of Revenues, Expenditures, and Changes in Fund Balances	D-2
Nonmajor Permanent Funds:	
Combining Balance Sheet	E-1
Combining Statement of Revenues, Expenditures, and Changes in Fund Balances	E-2

Rungen Kurten Duellette

TOWN OF KENNEBUNKPORT, MAINE Balance Sheet Governmental Funds June 30, 2010

June a	30, 2010		
	General	Other Governmental Funds	Total Governmental Funds
ASSETS			
Cash and cash equivalents \$	282,288	4,282	286,570
Investments	5,276,917	721,149	5,998,066
Receivables:			
Accounts receivable	81,351	2,870	84,221
Taxes receivable - current year	192,720	-	192,720
Taxes receivable - prior year	1,514	Aus	1,514
Tax and sewer liens	33,922	-	33,922
Tax acquired property	9,387	_	9,387
Prepaids	4,916	-	4,916
Inventory	7,202	•	7,202
Interfund loans receivable	_	828,043	828,043
Total assets \$	5,890,217	1,556,344	7,446,561
LIABILITIES AND FUND BALANCES			
Liabilities:			
Accounts payable	159,086	34,492	193,578
Accrued wages	77,514	••	77,514
Taxes paid in advance	53,085	S AA	53,085
Other liabilities	4,239	**	4,239
Deferred tax revenue	160,023	-	160,023
Interfund loans payable	1,074,742	2,988	1,077,730
Total liabilities	1,528,689	37,480	1,566,169
Fund balances:			•
Reserved:			
Inventory	7,202	-	7,202
Unreserved, reported in:			
General fund - designated	154,534	-	154,534
General fund - undesignated	4,199,792	-	4,199,792
Special revenue funds - undesignated	-	101,484	101,484
Capital projects funds - undesignated	-	694,937	694,937
Permanent funds	-	722,443	722,443
Total fund balances	4,361,528	1,518,864	5,880,392
Total liabilities and fund balances \$	5,890,217	1,556,344	
Amounts reported for governmental activities in the states	nent of net assets are	different because:	
Capital assets used in governmental activities are not f	inancial resources		
and, therefore, are not reported in the funds.			8,863,237
Other long-term assets are not available to pay for cur	rent period expenditu	res	
and, therefore, are deferred in the funds.	•		160,023
Long-term liabilities, including bonds payable, are not	due and payable		
in the current period and therefore, are not reporte			
Bonds payable			(1,791,275
Capital leases			(21,836
Accrued interest			(7,660
Accrued compensated absences			(175,654
Net assets of governmental activities			\$ 12,907,227
ince appear of Baacitilicitat acriatiles			~

TOWN OF KENNEBUNKPORT, MAINE Statement of Revenues, Expenditures, and Changes in Fund Balances Governmental Funds

For the year ended June 30, 2010

American services of the service of		ine 30, 2010	Other	Total
			Governmental	Governmental
		General	Funds	Funds
Revenues:				•
Taxes	\$	12,264,718	va v	12,264,718
Intergovernmental	Υ	305,204	2,870	308,074
Licenses and permits		120,040	-	120,040
Charges for services		317,382		317,382
Investment income		81,716	31,777	113,493
Other		121,622	727	122,349
Total revenues		13,210,682	35,374	13,246,056
Expenditures:				
Current:				
General government		1,144,321		1,144,321
Public safety		1,828,017	-	1,828,017
Public works		822,578	8,165	830,743
Health and welfare		198,611	60,320	258,931
Recreation and culture		380,822	5,216	386,038
Grants		18,129	-	18,129
Education		6,618,663		6,618,663
County tax		853,785	-	853,785
Solid waste		385,167	_	385,167
Unclassified		78,718	387,678	466,396
Debt service		314,002	_	314,002
Capital improvements and reserves		239,899	_	239,899
Total expenditures		12,882,712	461,379	13,344,091
Excess (deficiency) of revenues over				
(under) expenditures		327,970	(426,005)	(98,035
Other financing sources (uses):				
Transfers from other funds		254,500	137,984	392,484
Transfers to other funds		(263,057)	(5,036)	(268,093
Total other financing sources (uses)		(8,557)	132,948	124,391
Net change in fund balances		319,413	(293,057)	26,356
Fund balances, beginning of year		4,042,115	1,811,921	5,854,036
Fund balances, end of year	\$	4,361,528	1,518,864	5,880,392

Statement of Net Assets

Proprietary Funds June 30, 2010

Business-type A	ctiviti	es - Enterprise I	unds	•	
		Sewer	Cape Porpoise	Dock Square	
		Department	Pier	Parking Lot	Total
ASSETS					
Current assets:		100	100	200	F00
Cash	\$	100	100	300	500
Investments		3,243,770	-	-	3,243,770
Accounts receivable		171,673	34,011	213	205,897
Liens		8,263	-	-	8,263
Inventory		9,198	~	-	9,198
Interfund loans receivable		75,363	49,341	124,983	249,687
Total current assets		3,508,367	83,452	125,496	3,717,315
Noncurrent assets:					
Property, plant, and equipment		16,599,749	1,435,794	162,785	18,198,328
Less accumulated depreciation		(8,499,739)	(461,257)	(41,687)	(9,002,683)
Total noncurrent assets		8,100,010	974,537	121,098	9,195,645
Total assets		11,608,377	1,057,989	246,594	12,912,960
LIABILITIES					
Current liabilities:					
Accounts payable		64,132	5,181	290	69,603
Accrued wages		13,254	2,044	2,643	17,941
Accrued liabilities		***	2,500	-	2,500
Accrued interest		7,329	-	-	7,329
Accrued compensated absences		22,254	279	-	22,533
Deferred revenue		41,828	_	**	41,828
Current portion of long-term bonds		171,937		-	171,937
Total current liabilities		320,734	10,004	2,933	333,671
Noncompact Relation					
Noncurrent liabilities:		022.002			
Long-term portion of bonds		933,902	- 40.004	2.022	933,902
Total liabilities		1,254,636	10,004	2,933	1,267,573
NET ASSETS					
Invested in capital assets, net of related debt		6,994,171	974,537	121,098	8,089,806
Unrestricted		3,359,570	73,448	122,563	3,555,581
Total net assets	\$	10,353,741	1,047,985	243,661	11,645,387

Statement of Revenues, Expenses and Changes in Net Assets Proprietary Funds

For the year ended June 30, 2010

Business-type A	ctivit	ies - Enterprise			
		Sewer	Cape Porpoise	Dock Square	
		Department	Pier	Parking Lot	Total
Operating revenues:					
Lease income	\$	-	40,000	_	40,000
Fuel sales	*		182,429	_	182,429
Dues		•	37,460	_	37,460
Fees		1,029,649	2,,,,,,	312,230	1,341,879
Other income		2,821	139	-	2,960
Total operating revenues		1,032,470	260,028	312,230	1,604,728
Operating expenses:					
Wages and benefits		541,259	61,939	42,352	645,550
Supplies		84,750	162,058	9,515	256,323
Repairs and maintenance		20,540	5,088	2,020	25,628
Insurance		22,173	2,730	_	24,903
Utilities		84,585	8,361	1,930	94,876
Contracted services		14,845	5,422	2,000	20,267
Equipment		8,007	999		9,006
Sewer upgrade		21,343	-	_	21,343
Other operating expenses		21,040	7,200	_	7,200
Loss on disposal of assets		8,512	7,200	_	8,512
Other expenses		119	(6,373)	(9,345)	(15,599)
Debt service			(0,575)	(5,545)	(13,355)
Depreciation		376,401	29,795	5,435	411,631
Total operating expenses		1,182,534	277,219	49,887	1,509,640
rotal operating expenses		1,102,004	211,235	45,007	1,505,040
Operating income (loss)		(150,064)	(17,191)	262,343	95,088
Nonoperating revenue:					
Interest income		54,123	_	_	54,123
Interest expense		(52,046)	-	-	(52,046)
Total nonoperating revenue		2,077	440	-	2,077
Net income (loss) before transfers		(147,987)	(17,191)	262,343	97,165
		(217,007)	(17,131)	202,010	37,203
Transfers: Transfer (to) from other funds in (out)		104,609		(229,000)	(124,391)
Total transfers		104,609		(229,000)	(124,391)
Total (Fails)C13		104,003		(223,000)	(124,331)
Income (loss) before capital transfers		(43,378)	(17,191)	33,343	(27,226)
Transfer capital assets		-	(50,210)	-	(50,210)
Change in net assets		(43,378)	(67,401)	33,343	(77,436)
Total net assets, beginning of year, as restated		10,397,119	1,115,386	210,318	11,722,823
Total net assets, end of year	\$	10,353,741	1,047,985	243,661	11,645,387

General Fund

Comparative Balance Sheets June 30, 2010 and 2009

		2010	2009
ASSETS			
Cash and cash equivalents	\$	282,288	4,898,017
Investments	•	5,276,917	71.8,464
Inventory		7,202	3,630
Receivables:		•	,
Taxes receivable - current year		192,720	165,005
Taxes receivable - prior year		1,514	5,063
Tax liens receivable		33,922	27,544
Tax acquired property		9,387	9,943
Accounts receivable		81,351	65,372
Prepaid expenditures		4,916	6,769
Total assets	\$	5,890,217	5,899,807
LIABILITIES AND FUND BALANCE			
Liabilities:			
Accounts payable and payroll withholdings		159,086	221,881
Accrued wages		77,514	72,447
Other liabilities		53,085	51,287
Taxes paid in advance		4,239	10,740
Interfund loans payable		1,074,742	1,365,697
Deferred tax revenue		160,023	135,640
Total liabilities		1,528,689	1,857,692
Fund balance:			
Reserved:			,
Inventory		7,202	3,630
Unreserved:		, –	,
Designated		154,534	253,619
Undesignated		4,199,792	3,784,866
Total fund balance		4,361,528	4,042,115
Total liabilities and fund balance	\$	5,890,217	5,899,807

General Fund

Statement of Revenues, Expenditures, and Changes in Fund Balance - Budget and Actual For the year ended June 30, 2010

	-		20	10	
	2009				Variance
	Carryforward	Original	Total		positive
	 balance	budget	available	Actual	(negative)
Revenues:					
Taxes:					
Property taxes	\$ -	11,561,239	11,561,239	11,561,313	7.
Supplemental taxes	_	-		13,829	13,82
Change in deferred property tax revenue	-	-	-	(24,383)	(24,38
Abatements and write-offs	<u></u>	-		(127,380)	(127,38
Excise taxes		668,500	668,500	811,325	142,82
Interest and costs on taxes	_	29,000	29,000	30,014	1,01
Total taxes	44	12,258,739	12,258,739	12,264,718	5,97
lado en accomencando la					
Intergovernmental:		110 000	110.000	17/ 00/	14,88
State Revenue Sharing Homestead reimbursement	<u>.</u>	110,000	110,000	124,884	14,00
State road assistance	-	39,273	39,273	39,273	
	-	52,356	52,356	52,356	 r.z
Snowmobile reimbursement	_	4 500	4 500	576	57
Veterans reimbursement	_	1,500	1,500	2,447	94
General assistance	-	7,000	7,000	3,214	(3,78
Police grants	-	-	***	37,524	37,52
FEMA grants	-			34,027	34,02
Wellness grant	-	1,500	1,500	835	(66
Recreation grant	••	-	-	1,482	1,48
Rachel Carson	••	5,000	5,000	4,794	(20
Harbor Plan	-	-	-	5,000	5,00
Other grants	~	-	-	(5,000)	(5,00
Miscellaneous	₩	_		3,792	3,79
Total intergovernmental	 -	216,629	216,629	305,204	88,57
Licenses and permits:					
Town Clerk fees	-	6,000	6,000	6,038	33
Plumbing fees	_	6,000	6,000	7,244	1,24
Building permits		75,000	75,000	96,998	21,99
Liquor license	_	2,400	2,400	2,600	20
Victualers license	•••	2,700	2,700	2,900	20
Shellfish license	_	6,000	6,000	4,260	(1,740
Total licenses and permits	 -	98,100	98,100	120,040	21,940

TOWN OF KENNEBUNKPORT, MAINE General Fund cont of Povopuos Expanditures, and Ch

			20	010	
	2009 Carryforward balance	Original Budget	Total available	Actual	Variance positive (negative)
Revenues, continued:					
Charges for services:					
Dogs fees	-	2,500	2,500	3,030	530
Agent fees	.	11,500	11,500	11,437	(63
Land use ordinance	•	4,300	4,300	250	(4,050
Planning board / appeals board	٠	8,800	8,800	10,024	1,224
Passport fees		6,000	6,000	2,200	(3,800
Parking tickets	në.	26,000	26,000	35,114	9,114
Police other	**	2,600	2,600	4,815	2,215
Goose Rocks		80,000	80,000	86,104	6,104
Nurses fees	**	5,000	5,000	4,285	(715
Parks and recreation revenue	_	175,000	175,000	160,073	(14,927
Fire other	L L	250	250	50	(200
Total charges for services		321,950	321,950	317,382	(4,568
Investment income	_	60,000	60,000	81,716	21,716
Total investment income	_	60,000	60,000	81,716	21,71
Other revenues:					
Donations	_	-	-	9,596	9,596
MSR credit	-	94,000	94,000	72,246	(21,754
Recreation	-	3,000	3,000	2,869	(131
Conservation	_	10,000	10,000	10,000	
Health Council	<u></u>		-	6,143	6,143
Miscellaneous	-	16,500	16,500	20,768	4,268
Total other revenues	**	123,500	123,500	121,622	(1,878
Total revenues	· ·	13,078,918	13,078,918	13,210,682	131,764

General Fund

			20	10	
	2009				Variance
	Carryforward	Original	Total		positive
	balance	budget	available	Actual	(negative)
Expenditures:					
Current:					
General government:					
Administration	\$ -	646,689	646,689	624,757	21,932
Assessing	-	71,396	71,396	59,315	12,081
Code enforcement	-	133,365	133,365	125,139	8,226
Planning	_	82,164	82,164	74,415	7,749
Zoning Board	-	550	550	266	284
Conservation	-	700	700	407	293
Growth planning	w	6,950	6,950	2,468	4,482
Legal fees	35,000	85,000	120,000	123,860	(3,860
Insurance	-	134,555	134,555	116,610	17,945
Community Development	=	19,897	19,897	17,084	2,813
Total general government	35,000	1,181,266	1,216,266	1,144,321	71,945
Public safety:					
Police department	**	1,100,453	1,100,453	1,077,745	22,708
Communications	-	326,836	326,836	326,536	300
Fire department	_	322,240	322,240	303,110	19,130
KEMS	**	91,875	91,875	91,875	, _
EMA	→	750	750	957	(207
Animal control	_	12,789	12,789	13,141	(352
Harbor master	_	14,761	14,761	14,653	108
KEMS contingency	_	20,000	20,000		20,000
Total public safety		1,889,704	1,889,704	1,828,017	61,687
Public works:		•			
Highway department	***	604,751	604,751	550,077	54,674
Mechanic	_	93,607	93,607	86,165	7,442
Utilities	**	153,185	153,185	150,641	2,544
Conservation	_	28,538	28,538	23,407	5,131
Town forest	••	250	250		250
Cemetery	•	14,445	14,445	12,288	2,157
Total public works		894,776	894,776	822,578	72,198

TOWN OF KENNEBUNKPORT, MAINE General Fund

			20:	10	
	2009				Variance
	Carryforward	Original	Total		positive
	balance	budget	available	Actual	(negative)
Expenditures, continued					
Current, continued:					
Health and welfare:				٠	
Solid waste \$	~	416,648	416,648	385,167	31,483
Health	••	139,588	139,588	134,026	5,56
Welfare	••	14,200	14,200	7,100	7,10
Social services	-	18,194	18,194	18,194	-
Shellfish cons	-	3,077	3,077	2,926	15:
HB-H20 Quality	-	3,500	3,500	1,046	2,45
Public restrooms		22,000	22,000	20,117	1,88
Health council	-	-		6,170	(6,17
General assistance donation	-	-		9,032	(9,03
Total health and welfare	•	617,207	617,207	583,778	33,42
Recreation and culture:					
Recreation		278,301	278,301	268,362	9,93
Graves library	***	98,000	98,000	98,000	
Cape Porpoise	_	11,175	11,175	11,175	_
Parsons Way	_	2,700	2,700	2,785	(8
Parks & Recreation donations	*	-,,	_,, -,	500	(50
Total recreation and culture	-	390,176	390,176	380,822	9,35
Grants:					
Police	-	-	-	16,647	(16,64
Recreation		_		1,482	(1,48)
Total grants	***	-	-	18,129	(18,129
Debt service:					
Principal	***	234,928	234,928	234,928	-
Interest	-	79,707	79,707	79,074	63:
Total debt service	•	314,635	314,635	314,002	633
Unclassified:					
Circuit breaker		80,000	80,000	25,223	54,77
Contingency	<i>p</i> -	40,000	40,000	40,000	-
Miscellaneous agencies	- m	13,745	13,745	13,495	25
County tax	_	853,785	853,785	853,785	-
Education	**	6,618,663	6,618,663	6,618,663	-
Overlay/abatements		311,552	311,552		311,552
Total unclassified		7,917,745	7,917,745	7,551,166	366,579

TOWN OF KENNEBUNKPORT, MAINE General Fund

	eponico medic			20	10	
		2009 Carryforward balance	Original budget	Total available	Actual	Variance positive (negative)
Expenditures, continued:						
Capital improvements and reserves:						
Special projects:						
Salt shed	\$	25,789	_	25,789	3,890	21,899
Land acquisition	Ą	14,027	_	14,027	1,979	12,048
Capital outlay:		14,027		14,027	2,515	42,040
Administration			11,000	11,000	3,460	7,540
Police		-	30,000	30,000	26,620	3,380
Fire			67,300	67,300	58,998	8,30
Highway		_	18,000	18,000	14,494	3,506
Road improvement		_	103,500	103,500	100,108	3,392
Sidewalk con			5,000	5,000	5,000	
Recreation			10,000	10,000	9,298	702
Designated:			20,000	20,000		
Ice skating		8,830	-	8,830	335	8,49
GRB restroom		1,707		1,707	1,707	-
Legal		10,000	-	10,000	10,000	_
Employee separation		20,000		20,000	1,535	18,46
Town building			-	-	2,475	(2,47
Total capital improvements and reserves		80,353	244,800	325,153	239,899	85,254
Total expenditures		115,353	13,450,309	13,565,662	12,882,712	682,950
Excess (deficiency) of revenues over						
(under) expenditures		(115,353)	(371,391)	(486,744)	327,970	814,714

General Fund

	Considerate of the Considerate o			20:	LO	
		2009 Carryforward balance	Original budget	Total available	Actual	Variance positive (negative)
Other financing sources (uses):	\$					
Transfers out:	7					
Fire apparatus		(80,000)	(40,000)	(120,000)	(120,000)	
Piers			(13,500)	(13,500)	(13,448)	(52)
Sewer debt (principal & interest)		-	(129,609)	(129,609)	(129,609)	_
Transfers in:						
Dock		···	200,000	200,000	200,000	-
Dock Square Restrooms			22,000	22,000	22,000	-
Dock Square Shoreline		~	7,000	7,000	7,000	-
Sewer		_	25,000	25,000	25,000	-
Macomber		-	500	500	500	-
Utilization of undesignated fund balance		35,000	300,000	335,000	•	(335,000
Utilization of designated fund balance		160,353	-	160,353		(160,353
Total other financing sources (uses)		115,353	371,391	486,744	(8,557)	(495,405
Net change in fund balances		-	_	-	319,413	319,309
Fund balance, beginning of year				,	4,042,115	
Fund balance, end of year	\$				4,361,528	

TOWN OF KENNEBUNKPORT, MAINE All Other Governmental Funds

Combining Balance Sheet June 30, 2010

		30, 2010 Special	Capital		Total Other
		Revenue	Projects	Permanent	Governmental
		Funds	Funds	Funds	Funds
	· · · · · · · · · · · · · · · · · · ·				
ASSET\$					
Cash and cash equivalents	\$	**	-	4,282	4,282
Investments		and .	-	721,149	721,149
Accounts receivable		2,870	-	-	2,870
Interfund loans receivable		103,977	724,066	are .	828,043
Total assets	\$	106,847	724,066	725,431	1,556,344
de yes, anne years that he made and the second consideration and the secon	and a second second second second				
LIABILITIES AND FUND BALANCES					
Liabilities:					
Accounts payable		5,363	29,129	-	34,492
Interfund loans payable			_	2,988	2,988
Total liabilities		5,363	29,129	2,988	37,480
Fund balances:					
Reserved for:					
Nonexpendable trust principal		_	**		
Unreserved, undesignated		101,484	694,937	722,443	1,518,864
Total fund balance		101,484	694,937	722,443	1,518,864
Total liabilities and fund balances	\$	106,847	724,066	725,431	1,556,344

TOWN OF KENNEBUNKPORT, MAINE All Other Governmental Funds

Combining Statement of Revenues, Expenditures and Changes in Fund Balances

For the y	ear ei	nded June 30, 20)10		
		Special Revenue Funds	Capital Projects Funds	Permanent Funds	Total Other Governmental Funds
Revenues:					
Intergovernmental	\$	2,870	-	-	2,870
Other		727	L	-	727
Investment income		-	10,866	20,911	31,777
Total revenues		3,597	10,866	20,911	35,374
Expenditures:					
Current:					
Government wharf		8,165	and.	-	8,165
Services		5,216		, -	5,216
Revaluation		60,320	-	-	60,320
Other	•	1,639	368,966	17,073	387,678
Total expenditures		75,340	368,966	17,073	461,379
Excess (deficiency) of revenues					
Over (under) expenditures		(71,743)	(358,100)	3,838	(426,005)
Other financing sources:					
Transfer from other funds		13,448	124,536	974	137,984
Transfer to other funds		-	(4,536)	(500)	•
Total other financing sources		13,448	120,000	(500)	
Net change in fund balances		(58 <u>,</u> 295)	(238,100)	3,338	(293,057)
Fund balances, beginning of year, as restated		159,779	933,037	719,105	1,811,921

\$

101,484

694,937

722,443

1,518,864

Fund balances, end of year

TOWN OF KENNEBUNKPORT, MAINE Nonmajor Special Revenue Funds Combining Balance Sheet June 30, 2010

		Jaile 30, 2010	2040				
			Piers, Rivers	Landfill	350th		
		Conservation	& Harbors	Closing	Anniversary	Revaluation	Totals
ASSETS							
Cash and cash equivalents	↔	I	ı	ı	ı	1	ſ
Accounts receivable		ì	2,870	ı	ı	1	2,870
Interfund loans receivable		12,090	75,373	5,255	2,155	9,104	103,977
Total assets	Ϋ́	12,090	78,243	5,255	2,155	9,104	106,847
LIABILITIES AND FUND BALANCES							
Liabilities:							
Accounts payable		1	134	5,216	13	1	5,363
Total liabilities		1	134	5,216	13	ı	5,363
Fund balances:							
Undesignated		12,090	78,109	39	2,142	9,104	101,484
Total fund balances		12,090	78,109	39	2,142	9,104	101,484
Total liabilities and fund balances	\$	12,090	78,243	5,255	2,155	9,104	106,847

TOWN OF KENNEBUNKPORT, MAINE Nonmajor Special Revenue Funds

Combining Statement of Revenues, Expenditures and Changes in Fund Balances

	r
010	andfill
For the year ended June 30, 2010	Diare Rivare
For the yea	

	For the year e	For the year ended June 30, 2010	010	-		
	-	Piers, Rivers	Landfill	350th		
	Conservation	& Harbors	Closing	Anniversary	Revaluation	Totals
Revenues:						
Intergovernmental \$	t	2,870	ì	ı	•	2,870
Other	ı	1	i	727	ŧ	727
Investment income	ı	1	ŀ	ı	1	1
Total revenues	4	2,870		727		3,597
Expenditures:					*	
Current:						
Government wharf	Ĭ	8,165	ı	•	j	8,165
Services	ı	ı	5,216	ı		5,216
Revaluation	1	1	,	•	60,320	60,320
Other	1,639	1	ı	ı	1	1,639
Total expenditures	1,639	8,165	5,216		60,320	75,340
Excess (deficiency) of revenues						
over (under) expenditures	(1,639)	(5,295)	(5,216)	727	(60,320)	(71,743)
Other financing sources (uses):						
Transfer from other funds	ı	13,448	ı	1	1	13,448
Transfer to other funds	ı	1	1	1	•	1
Total other financing sources (uses)	3	13,448	-	***	des	13,448
	()	6 1 3	, ,	1		1000
Net change in fund balances	(T,639)	8,153	(5,216)	171	(60,320)	(58,295)
Fund balances, beginning of year, as restated	13,729	69,956	5,255	1,415	69,424	159,779
Fund balances, end of year	12,090	78,109	6 8	2,142	9,104	101,484
		the second section of the second section of				And the Control of th

TOWN OF KENNEBUNKPORT, MAINE Nonmajor Capital Projects Funds Combining Balance Sheet

		June 30, 2010	, 2010					
	General	Road	30 North	Port Village	Town	Cape Pier Bldg	Fire	
	Capital Projects	Project	Street	Fire Station	Office	Renovation	Apparatus	Totals
ASSETS								
Interfund loans receivable	\$ 36,672	559,685	1,232	4,255	2,222	Ę	120,000	724,066
Total assets	\$ 36,672	559,685	1,232	4,255	2,222	1	120,000	724,066
LIABILITIES AND FUND BALANCES								
Liabilities;								
Accounts payable	t	29,129						29,129
Interfund Ioans payable	ŧ	1	ſ	,	1	ı	1	1
Total liabilities	1	29,129				3		29,129
Fund balances:								
Undesignated	36,672	530,556	1,232	4,255	2,222	ı	120,000	694,937
Total fund balances	36,672	530,556	1,232	4,255	2,222	1	120,000	694,937
Total liabilities and fund balances	\$ 36,672	559,685	1,232	4,255	2,222	1	120,000	724,066

TOWN OF KENNEBUNKPORT, MAINE

Nonmajor Capital Projects Funds

Combining Statement of Revenues, Expenditures and Changes in Fund Balances

		For the year ended June 30, 2010	ded June 30, 2	2010				
	General	Road	30 North	Port Village	Town	Cape Pier Bldg	Fire	
	Capital Projects	. Project	Street	Fire Station	Office	Renovation	Apparatus	Totals
Revenues:								
Interest income	٠	10,866	ī	•	1	1	i	10,866
Total revenues		10,866	1	*	#		1	10,866
Expenditures:								
Current:								
Other	298,558	70,408	1	1	ı	ı	1	368,966
Total expenditures	298,558	70,408	1	J	I		ġ	368,966
Excess (deficiency) of revenues								
over (under) expenditures	(298,558)	(59,542)	3	1				(358,100)
Other financing cources (11696).								
Transfer from other funds	•	ı	. 1	ı	1	4,536	120.000	124.536
Transfer to other funds	(4,536)	•	1		•	1		(4,536)
Total other financing sources (uses)	(4,536)	- (ŝ	7	1	4,536	120,000	120,000
Net change in fund balances	(303,094)	(59,542)	ı	,	ı	4,536	120,000	(238,100)
Fund balances, beginning of year	339,766	590,098	1,232	4,255	2,222	(4,536)	l	933,037
Fund balances, end of year	\$ 36,672	530,556	1,232	4,255	2,222	1	120,000	694,937

TOWN OF KENNEBUNKPORT, MAINE
Nonmajor Permanent Funds
Combining Balance Sheet
June 30, 2010

		Kittredge Family	Macomber	
		Fire Equip. Fund	Trust	Totals
ASSETS				
Cash and cash equivalents	⋄	4,282	ı	4,282
Investments		703,119	18,030	721,149
Interfund loans receivable		Å	1	j
	4			
lotal assets	Ş	707,401	18,030	725,431
I JABII ITIES AND				-
FUND BALANCES				
Liabilities:	•			
Accounts payable		i	ı	t
interfund loans payable		•	2,988	2,988
Total liabilities		48	2,988	2,988
				-
Fund balances:				
Nonexpendable trust principal		•	ı	1
Unreserved:				
Undesignated		707,401	15,042	722,443
Total fund balances		707,401	15,042	722,443
Total liabilities				
and fund halances	ď	707.401	18,030	725.431

TOWN OF KENNEBUNKPORT, MAINE

Nonmajor Permanent Funds

Combining Statement of Revenues, Expenditures and Changes in Fund Balances For the year ended June 30, 2010

	לכמו בוומכת			
	Fig. 7	Kittredge Family Fire Equip. Fund	Macomber Trust	Totals
c		ì		
Kevenues:				
Investment income	ş	20,610	301	20,911
Total revenues		20,610	301	20,911
Experiments.				
Village Fire Company		5,666	•	2,666
Goose Rocks		3,777	1	3,777
Wildwood Fire		2,518	ŧ	2,518
Cape Porpoise		3,777	•	3,777
Other		ŧ	1,335	1,335
Total expenditures		15,738	1,335	17,073
Excess (deficiency) of revenues				
over (under) expenditures		4,872	(1,034)	3,838
Other financing sources (uses):			·	
Transfer to other funds		r	(200)	(200)
Total other financing sources (uses)		4	(200)	(200)
Net change in fund baiances		4,872	(1,534)	3,338
Fund balances, beginning of year		702,529	16,576	719,105
Fund balances, end of year	ፉ	707,401	15,042	722,443

BOARD OF SELECTMEN REPORT



L-R: D. Michael Weston, Sheila Matthews-Bull, Allen A. Daggett, Mathew J. Lanigan, and Stuart E. Barwise

The three most important issues the Town of Kennebunkport and the Board of Selectmen dealt with in 2010/2011 were the Goose Rocks Beach lawsuit, the RSU 21 current and future cost allocation, and the school closing. All three of these issues will continue to get a lot of our attention during 2011 and beyond.

The Goose Rocks Beach issue: The Selectmen unanimously support the citizens of Kennebunkport in their defense of the lawsuit brought against the Town by a number of plaintiffs that own property directly on the beach, for the purpose of preventing nonbeachfront owners from walking or otherwise recreating on the beach. The Board of Selectmen applaud the voters of Kennebunkport for voting to fund \$250,000 to defend the Town against this suit. We expect the suit to be settled in favor of the Town, although a final decision by the courts is not likely within the next year; so, this is likely to go well into 2012. Members of the Board of Selectmen have attended several court hearings, an arbitration meeting, and numerous meetings with the Save Our Beaches organization.

The RSU 21 funding issue: Some members of the RSU want to revise the funding formula that was voted and approved by the citizens of Kennebunkport, Kennebunk and Arundel two years ago. The **Selectmen were unanimous in opposing** the proposal to reopen the cost sharing at this time. However, a majority of the School Board voted to do so, which led to the creation of a committee made up of representatives from all three towns. This committee was charged with reassessing the cost sharing formula. A proposal to revise cost sharing for the fiscal year 2012 school year will be on the ballot in May. It requires a two-thirds majority of voters in all three communities to change cost sharing.

There is also ongoing consideration by the RSU Board to make significant renovations to the high school, Mildred Day School in Arundel, and the Consolidated Elementary

School here in Kennebunkport. The <u>Selectmen unanimously agree</u> that all three schools require substantive upgrades in the near future. The Board of Selectmen believe, however, that decisions regarding whether the RSU should take on new debt must wait until the matter of cost sharing has been resolved so that voters know fully what the tax impacts of such debt would be.

The school closing/consolidation studies: The Selectmen unanimously support renovating and maintaining Consolidated School as Kennebunkport's community school.

While these three items involved a lot of our time and are the most pressing issues facing Kennebunkport, there were a number of other significant actions taken by the Selectmen during the year. Some of those highlights are as follows:

- Confirmed the appointment of Allan Moir as Fire Chief.
- Approved revaluation abatements totaling \$147,933.72 to date.
- Approved a change in auditors to Runyon, Kersteen and Ouellette.
- Approved the modification of the Goose Rocks Beach parking sticker rules and regulations.
- Approved numerous liquor and special amusement license renewals and referred one back to the applicant for clarification of state and local permitting.
- Approved several changes to the Administrative Code relative to the Town Manager and Selectmen's segregation of duties.
- Approved a number of dock applications that are sent to the Planning Board for consideration.
- Voted to end Kennebunkport's affiliation with Seaside Trolley.
- Voted to restrict kayak launching and parking at the Town pier.
- Approved the award of the wastewater treatment plant upgrade to Weston & Sampson for \$1,823,540.
- Voted changes to the Clam Ordinance as recommended by Warden David Conway that included reducing the resident commercial licenses from 20 to 12 due to the risk of over harvesting. Nonresidential commercial licenses remain at 2, and there is no change to the recreational license levels.
- Approved numerous changes to the Ordinances, the Comprehensive plan, and the Administrative Code to be included on the Town Warrant for the voters of Kennebunkport to consider.

- Voted to not change the current license fees in 2011.
- Invited town department heads to present to the public their activities, goals and accomplishments, which was very well received.

The Board of Selectmen would like to thank all of the volunteers that support our various boards and committees—without them the Town would have a difficult time functioning.

The Board would also like to thank Town Manager Larry Mead for his knowledge, insight and guidance on the various complex issues that arose this year, which I am sure will keep coming at us.

Mike Weston, Chair, Board of Selectmen



Senator Nancy B. Sullivan 3 State House Station Augusta, ME 04333-0003 (207) 287-1515

> 20 Westwood Drive Biddeford, ME 04005 (207) 282-5594

Dear Friends,

Thank you for the opportunity to serve as your State Senator. It is a great honor to represent Kennebunkport.

This legislative session is unique for me since it will be my final term in the Maine Senate. My journey as State Senator has been a one-of-a-kind experience. Throughout the good and the bad, I am proud of our many accomplishments for a better Maine. I am confident in the prospect of a stronger future for the people of our beautiful state.

This session will be challenging and I understand that we may not always agree on the specifics of an issue, but I respect and welcome any well-mannered conversation. I value this kind of relationship and want to extend an invitation to contact me anytime by email at SenNancy.Sullivan@legislature.maine.gov. Since I am serving on 3 working committees, I am usually in Augusta five days a week. Feel free to contact me at the State House (207) 287-1515 Monday through Friday or at home (207) 282-5594 over the weekend.

Please sign up for legislative updates at www.mainesenate.org to stay informed as the Maine Legislature does its work.

I am forever grateful for the support and opportunity to serve as your State Senator.

Sincerely,

Nancy Sullivan State Senator

Nancy Sullivan

Rep. Alan Casavant 22 Meetinghouse Rd Biddeford, ME 04005 207-284-4690



House Representatives 2 State House Station Augusta, ME 04333

REPORT TO THE CITIZENS OF KENNEBUNKPORT

Dear Friends and Neighbors:

Another year has passed, and, as I write this letter, snow is swirling outside of my window. It has certainly been a blustery winter thus far (and not from the politicians!). On the one hand, while I dread the associated shoveling and snow blowing that corresponds to each storm, the cold and the whiteness remind me of the frozen winter tundra of my youth: days that I passionately loved and captured with each frosty breath. The memories of living in Maine with those towering snow banks and huge drifts are forever with me, as are, for many of you, the memories of your experiences with Maine's weather and landscape.

Living in Kennebunkport remains special and unique, and I believe that I am incredibly lucky to be part of this community. While time has altered the places and things from my past, our town is still vibrant, friendly, and culturally creative. Still, we do face many challenges, and I sincerely believe that it is our duty to ensure that the quality of life that we cherish today will be inherited by our children. Our beaches, our river, our ocean, our shops, and the people, who are part of the fabric of Kennebunkport, are part of an environmental quilt that is unlike any other place in Maine. Jewels within our town, such as the acres of land being preserved by the Kennebunkport Land Trust, or our historical story being preserved so elegantly by our Historical Society, are wonderful examples of giving, volunteerism, and passion. While time will instill changes on our way of life, the special qualities and places that we hold dear deserve our watch and protection.

As your representative in the Maine Legislature, such environmental, historical and cultural oversight is my duty, but it is also the responsibility of our collective community. We all play a part in our day to day living in Kennebunkport. Whether it is the simple task of requesting legislation, participating in a town meeting, or helping a neighbor shovel his or her yard, it is all a part of our obligation to ensure a better town. Such core values appear in our small businesses, our schools, our shops, our fisheries, and our homes. We all must be informed citizens who not only vigilantly seek understanding about policies and change, but who also must possess the will to energetically challenge or support the many opportunities, obstacles, or situations that Kennebunkport, and the state of Maine, will inevitably face.

In Augusta, there will be controversies and discussions about the environment, business climate, and the health of our people. Sometimes we will agree on the issues, and sometimes we will disagree. That is the nature of the political world, but while we may have a difference of opinion, I believe that all of us hope for a better tomorrow. Through hard work, community spirit, and the giving of our ourselves to the greater good, we can improve the quality of our lives and the quality of our landscape.

Thank you so much for your continued faith and confidence in me. As always, I urge you to contact me with your thoughts and ideas. I also want to thank the wonderful staff and elected officials who serve our town, as well as the many volunteers who participate in our groups, clubs, societies, and trusts. It is they who lend the stitches to the patches of the colorful quilt that we call Kennebunkport.

Sincerely,

Alan Carrott

Alan Casavant State Representative SUSAN M. COLLINS MAINE

413 DRAKSEN SENATE OFFICE BUILDING WASHINGTON, DC 20510-1904 (202) 224-2523 (202) 224-2693 (FAX)

United States Senate

WASHINGTON, DC 20510-1904

COMMITTEES:
HOMELAND SECURITY AND
GOVERNMENTAL AFFAIRS,
RANKING MEMBER
APPROPRIATIONS
ARMED SERVICES
SPECIAL COMMITTEE
ON AGING

January 14, 2011

Town of Kennebunkport PO Box 566 Kennebunkport, ME 04046

Dear Town of Kennebunkport:

As the new session of Congress began, I was honored to become the longest, currently serving member of the U.S. Senate to have never missed a roll call vote. As the 111th Congress ended, I cast my 4,563rd consecutive vote. It is a privilege to represent you in Washington, D.C. and I appreciate this opportunity to share some of my recent work as we look forward to the opportunities and challenges that lie ahead in the 112th Congress.

Creating jobs and strengthening our economy remain our nation's most pressing challenges. Far too many families and individuals throughout Maine and our nation are still suffering from a sluggish economy and high unemployment. That is why it was so vital for Congress to extend the 2001 and 2003 tax relief laws. I strongly supported a two-year extension because allowing these laws to expire would have resulted in one of the largest tax increases in our nation's history, and job killing tax hikes could well have plunged our economy deeper into recession.

Last year, I spoke to small business owners throughout Maine who told me that a tax increase could result in a loss of jobs and threaten the viability of their businesses. It is good news that Congress passed the two-year extension of these tax relief laws before 2010 came to a close, providing more certainty to businesses and relief for all taxpayers.

After years of repeated but unsuccessful attempts by the Maine delegation to address the federal truck weights law, I authored a successful truck weights pilot program in 2009 that was in effect for one year. The pilot program permitted trucks weighing up to 100,000 pounds to travel on Maine's federal interstates, where these trucks belong, rather than being diverted to secondary roads, through small communities, downtown areas, and school zones. The benefits have been evident: improved safety, lower costs, reduced energy use, and reduced emissions. I was disappointed that the U.S. House of Representatives failed to take action either to extend the pilot program or to make it permanent. Making the truck weights program permanent will be one of my top priorities this year and will be the first bill I introduce in the new Congress.

The President signed into law a number of bills that I authored or coauthored. I was proud to join Senator Joe Lieberman in leading the effort to repeal the so-called "Don't Ask, Don't Tell" law that applied to our armed forces. This long-overdue repeal enables the U.S to join 35 of our closest allies in welcoming the military service of any qualified individual who is willing and capable of serving our country.

My efforts to counter the smuggling of illegal drugs across the Canadian border into Maine, and vice versa, were advanced when the President signed the "Northern Border Counternarcotics Strategy Act." I was the lead Republican sponsor of this law, which requires the Office of National Drug Control Policy to develop a counternarcotics strategy similar to that of the Southwestern border in collaboration with our Canadian partners. The Senate Homeland Security Committee also conducted an extensive investigation into the Fort Hood terrorist attack. We will soon release a report with recommendations on how to reduce the possibility of such an attack in the future.

Former Senator Evan Bayh and I authored a new law that establishes a new Advisory Council to develop a national plan for combating Alzheimer's disease. For the first time, this law charges federal agencies to develop a strategy to advance efforts to fight this devastating disease, at no additional cost to taxpayers. As far too many people know, Alzheimer's disease inflicts pain and hardship on families, and costs Medicare and Medicaid billions, yet our nation has been lacking a national strategy to focus on this disease.

Maine's natural resource industries are essential to our prosperity. Last October, along with other Delegation members, I testified at an International Trade Commission hearing that resulted in a ruling that Chinese and Indonesian paper companies had been engaging in illegal trade that is unfair to our domestic industry. During the debate on the Food Safety Modernization Act, I successfully advocated for an amendment, backed by Maine's small and organic farmers, to protect our small farms from excessive regulation.

In my ongoing efforts to save jobs in Maine, I succeeded in convincing the EPA to rework regulations known as "boiler MACT" in a manner that protects the environment and public health without jeopardizing jobs in the forest products industry. I also authored successful legislation to provide small contractors more time to comply with EPA lead-based paint regulations. The high fines for non-compliance would have put many small contractors in Maine out of business.

Working with the University of Maine, I helped advance the development of deep water, off-shore wind energy. Last summer, Energy Secretary Steven Chu visited UMaine at my request, which resulted in an announcement that the Department would dedicate \$20 million to develop and test deepwater offshore wind technologies. UMaine remains on the cutting edge of this work, which has the potential to create 15,000 jobs.

I secured funding for a number of important transportation projects in 2010. For example, following my request, U.S. Transportation Secretary Ray LaHood announced that the Department would award \$10.5 million for Maine's effort to save freight railroad service in Northern Maine, and \$20 million for the rehabilitation of the Memorial Bridge between Kittery and Portsmouth.

As a member of the Senate Armed Services Committee, I worked to ensure that our men and women in uniform have the resources and support they need to protect our freedom. In 2010, I supported efforts to improve health care and other services for our military personnel and veterans, and authored key provisions to strengthen our national defense by supporting the vital work at Bath Iron Works, the Portsmouth Naval Shipyard, Pratt & Whitney, the Maine Military Authority, and other Maine industries. Following my letter last year to the President's top budget official urging him to include increased funding for the DDG-51 program in next year's budget, Defense Secretary Gates recently announced that the Pentagon would seek an additional DDG-51 in its five-year budget.

The 112th Congress will bring extraordinary challenges as we work to improve the economy, lower the unemployment rate, seek ways to reduce federal spending to bring the federal debt under control, and debate a host of other important issues. I am grateful for the opportunity to serve Kennebunkport and Maine in the United. States Senate. If ever I can be of assistance to you, please contact my Biddeford Office at (207) 283-1101, or visit my website at http://collins.senate.gov. May 2011 be a good year for your family, your community, our state and our nation.

Sincerely,

Susan M. Collins

United States Senator

OLYMPIA J. SNOWE

154 RUSSELL SENATE OFFICE BUILDING (202) 224–5344

Web Site: http://snowe.senate.gov DEPUTY WHIP



February 11, 2011

COMMERCE, SCIENCE, AND TRANSPORTATION

OCEANS, ATMOSPHERE, FISHERIES AND

FINANCE

INTELLIGENCE

RANKING MEMBER, SMALL BUSINESS

Dear Friends:

Thank you for the opportunity to offer my best wishes and warmest greetings to the people of the Town of Kennebunkport. With the New Year upon us, many of us have no doubt made resolutions that we will be striving to keep. For my part, I have renewed my pledge to tirelessly serve you as your Senior Senator in the United States Senate and to do so always with our great state of Maine at the forefront of every issue I consider and decision I make.

Undeniably, our economy remains the foremost challenge facing us today. We are confronted by an economic crisis that has already lasted for more than three years. There is still much to be done, with some Maine counties still experiencing an unemployment rate over 9 percent. The climate of economic uncertainty created by myriad new federal health care mandates and tax increases has created additional obstacles for our nation's small businesses and resulted in a consistently high unemployment rate. As Ranking Member of the Senate's Small Business Committee, it is unfortunate that several actions for which I have advocated that could have immediate and measurable effects on job creation nationwide have not been put into action.

At this very moment our nation's primary job creators – small businesses – are wrestling with the onerous reporting requirements that will force employers to file '1099' statements on all transactions over \$600. I will continue to fight alongside my colleagues from both sides of the aisle for decisive policies that simultaneously thwart tax increases and repeal the policies that devastate potential for job growth in the economy so that our nation's small businesses have an opportunity to expand, thrive, and put Mainers and all Americans back to work.

The world is moving ahead with action on innovative technologies and it is past time that we set a new course for how we think about energy. Energy efficiency has emerged as one of the most effective and expeditious initiatives that can be taken to preserve valuable resources for producers and consumers. I believe we can build upon the success of past tax credits with critical energy efficiency tax incentives, which will spark innovation in our building and industrial sector and afford our constituents and businesses financial incentives to simultaneously reduce energy bills and invest in our economy. This is why I introduced and will work to pass a comprehensive package of advanced energy tax incentives that will create thousands of clean-energy and manufacturing jobs and increase U.S. energy security. And, of course, we remember today – and every day – the extraordinary contributions and courage of our brave men and women in uniform in Iraq, Afghanistan, and around the world who are the faces of the world's finest defense force.

Again, you may be assured I will continue to work tirelessly on behalf of the people of Maine and America and – in so doing – I deeply appreciate the input of all those who share with me their insights, concerns, and opinions. I encourage you to visit my Senate website www.snowe.senate.gov for additional details on my efforts, to obtain helpful government information, and to share any concerns or legislative input you may have. You can also find links there to follow me on Twitter and Facebook, as well as signing up for my email newsletter and checking out videos on my YouTube page.

You may also visit with members of my staff at my Regional Office located at 227 Main Street, Biddeford or by calling 282-4144 or toll-free in Maine at 1-800-432-1599.

United States Senator

Sincerely.

Twitter: @SenatorSnowe

Youtube: <u>www.youtube.com/SenatorOlympiaSnowe</u> Facebook: <u>www.facebook.com/SenatorSnowe</u>

TWO GREAT FALLS PLAZA SUITE 7B AUBURN, ME 04210 (207) 786–2451 AUGUSTA 40 WESTERN AVENUE, SUITE 408C AUGUSTA, ME 04330 (207) 622–8292

BANGOR 202 HARLOW STREET, SUITE 214 BANGOR, ME 04401 (207) 945–0432 BIDDEFORD 227 MAIN STREET BIDDEFORD, ME 04005 (207) 282–4144 PORTLAND 3 CANAL PLAZA, SUITE 601 PORTLAND, ME 04101 (207) 874–0883 MAINE RELAY SERVICE PRESQUE ISLE 169 ACADEMY STREET, SUITE 3 PRESQUE ISLE, ME 04769 (207) 764–5124

I. SNOWE



CONGRESSWOMAN CHELLIE PINGREE IST DISTRICT

Dear friends,

I'm proud to live in a state where individuals work so hard to sustain their communities.

We hold town meetings where neighbors can find compromise amid their disagreements, while still being able to say hello the next morning at the corner store. We help our neighbors through tough times by sending care packages to overseas troops, donating to local food pantries, and raising money for sick members of the community. And we work with each other to make the most out of bad situations.

There's no doubt that times are still hard for Maine's working families, but I'm optimistic about the future because all this hard work is starting to pay off. This year, Mainers have been able to turn bad news into good for Maine's economy. In Brunswick, Kestrel Aviation announced that it would start making airplanes with composite materials on the site of the closing naval base. In Biddeford, small businesses are thriving in the space once occupied by the now closed North Dam Mill. In Port Clyde, fishermen are starting to create jobs after forming a co-op in the wake of declining prices.

What's more, Maine communities are doing what's needed to take full advantage of these and other opportunities.

We're strengthening the infrastructure on which we do business by protecting Memorial Bridge in Kittery, bringing the Downeaster to the Midcoast, and expanding broadband Internet.

Local groups and businesses are working with me to fight for regulations that recognize the successful conservation efforts of our fishermen, don't overburden our small family farms, and protect our paper companies from Chinese trade practices meant to undercut them.

We're educating workers for new jobs, like in Kennebec Valley to train solar technicians, at SMCC for composite materials, and the University of Maine for other green jobs.

And we're taking care of our people by making sure veterans get the benefits they've earned, families aren't bankrupted by illness, and seniors don't lose their hard-earned savings to the excesses of Wall Street.

It's an honor working with your communities to move Maine forward and to represent your families in Washington. If you have comments, or need help with any federal issue, please contact me at (207) 774-5019 or www.pingree.house.gov/contact.

Hope to see you in Maine soon,

Chellie Pingree

Member of Congress

TOWN MANAGER REPORT



Town Manager Larry Mead

In Maine, we all treasure the too short weeks of sunshine and warmth. Two thousand ten was memorable for the fabulous stretch of warm, sunny days that began in April and continued right through Columbus Day. Here in Kennebunkport, residents and visitors alike made the best advantage of a standout season. The beaches, restaurants, shops and hotels were extremely busy, and people everywhere seemed to make the decision to enjoy our beautiful town to its fullest.

It was a productive year in Town government as well. Staff continued to work on the proposed floodplain changes that FEMA plans to implement, with far-reaching consequences in Kennebunkport. With the support and good work of our Senators and Congresswoman, and the cooperative efforts of other Southern Maine towns, we were successful in convincing FEMA to withdraw the draft floodplain maps. Alternatively, the Town will work to persuade FEMA to do more detailed analysis of our coastline and historical weather and storm activity in the hopes of obtaining a more accurate and fair floodplain designation. This work will continue throughout 2011. One of the side effects of FEMA's planned changes to floodplain designations has been a small building boom in parts of town, particularly in Goose Rocks. Property owners have been making major changes to homes in an effort to complete work before any potential new restrictions are implemented.

The Board of Assessment Review had an extremely busy year in hearing appeals by property owners of assessed values resulting from the 2009 revaluation. The Board members put in long hours to review lots of information from appellants and from the Assessor in order to arrive at a fair decision for each property owner. It was a learning process for all involved. Many thanks to the Board members and to the Town's staff, Werner Gilliam and Assessor's Agent Donna Hays.

Progress was made this past year in improving pedestrian safety on some of our busy roads. The Town is seeking to improve pedestrian and bicycle linkages between neighborhoods. We have older, narrow roads that make it uncomfortable and difficult to walk

or ride. This past year, work was completed on Rt. 9 to extend the paved shoulder on one side of the road. As a result, there is now a much safer opportunity for residents to walk, jog or ride along Rt. 9 between the village center and Cape Porpoise. Many people are taking good advantage. In addition, work was completed on a similar project on Dyke Road at Goose Rocks Beach. This stretch was extremely well used this past summer. The Town will continue to make improvements incrementally, within available funding, on other Town roads including North Street and Ocean Avenue.

The Town was busy this past year in responding to the lawsuit filed by 25 Goose Rocks waterfront owners seeking to control and restrict the public's right to use Goose Rocks Beach for recreational activities. This is complex litigation that has been slowly moving through the court process. Most of the activity in 2010 was behind the scene, involving legal research and documentation. I appreciate the patience and support of Town residents in the effort to keep the beach open and available for all of us to use. It is likely that the matter will come to trial within the next year.

There were organizational changes within the Fire Department and at Town Hall in 2010. Allan Moir took charge as Fire Chief in May. He is well known to Town residents as our long-time Superintendent of the Sewer Department. In addition he has served over the years in many capacities within the Fire Department, serving most recently as District Chief. Because he will also continue to oversee wastewater operations, Dick Stedman was appointed to the position of Fire Administrator and will provide the day-to-day administrative support to the Department.

We welcomed back to Town Hall Audrey Williamson, who formerly worked in the Code Enforcement office. She, along with Rose Wills, will work at the front counter and handle customer transactions for both town clerk and tax collection and payments under the supervision of April Dufoe, who has taken on the management of these newly combined functions.

All of us at Town Hall were deeply saddened in July by the death from cancer of Anita Troegner. She served as Tax Collector and was a friendly, caring person who always had a good word and a smile to all who came into Town Hall. She was a good friend and a wonderful employee. She is greatly missed.

My thanks go out to the Town's staff for their continuing good work and dedication, and to my department heads, who help to keep me straight and sane. Thank you to the many volunteers on boards and committees for your selfless commitment and love of Kennebunkport, and to each of the Selectmen. Public service is not for the faint of heart in this day and age. I hope you know how very much I appreciate your willingness to serve and to make sometimes difficult decisions.

Larry Mead, Town Manager

ASSESSING DEPARTMENT REPORT

The 2011 mill rate remained at \$6.34 per thousand. The taxes were committed to the Tax Collector on July 22, 2010, with due dates of October 11, 2010, for the first half and March 10, 2011, for the second half.

The 2010 assessed valuation of the Town was \$1,816,952,830. Based on the \$6.34 mill rate, the sum of \$11,519,480.94 was committed to the Tax Collector. The 2011 assessment ratio is 100 percent of market value based on the sales that took place prior to April 1, 2010. All records in the Assessors Office are open to the public and available for review from 8:00 a.m. to 4:30 p.m., Monday through Friday. Assessing data is also available on-line by visiting the Town's website www.kennebunkportme.gov and following the Assessors Database link to the Vision Appraisal website. If you have any questions regarding assessed values, please call (207) 967-4243 extension 102.

After 33 years of service, Lorraine Brooks, the assessors assistant, retired. Her wit and knowledge are truly missed. Werner Gilliam assumed her duties while relinquishing his code enforcement responsibilities. Donna Moore Hays, a Certified Maine Assessor, continues to serve the Town as a professional consultant.

This past year, the Town has transitioned to maintaining its tax maps in a digital format. While paper maps are still available for display and use, we are now able to view properties using the Town's GIS (Geographic Information System).

We would like to also mention that veterans of wartime service and un-remarried widows of veterans are eligible for a partial tax exemption if certain criteria are met. There is also a Homestead Exemption for residents who meet certain residency requirements. Please call or stop by the town office where these forms and applications are available. Both have to be filed on or before April 1 of the year in which they are to take effect.

In closing, we would like to thank the Town Manager, the office staff, the residents of the Town, and the Board of Assessors/Selectmen for their cooperation and support during the past year.

Donna Moore Hays, CMA Assessors' Agent

Werner Gilliam Assessor's Assistant/Town Planner

CODE ENFORCEMENT REPORT

Commercial construction picked up a bit this year as reflected in project costs and permit income, both of which increased from last year. We also issued 1 subdivision and 10 non-subdivision growth permits for new residential dwelling units. The zone with the greatest number of new dwelling units built was Goose Rocks with 4, followed by Free Enterprise and Farm & Forest with 2 each, and Cape Porpoise East, Cape Porpoise West and Cape Arundel with 1 each. The total number of permits issued for the year was 331.

Daily code enforcement office (CEO) operations include examining building plans; issuing growth, building and plumbing permits; and performing job site inspections, as well as victualer inspections at 61 B&Bs, inns, hotels, restaurants and shops in town. Our office also worked with other town departments on special projects such as the Government Wharf project and the Wind Turbine project, from assisting with filing documents to assistance through the Planning Board process and later, the permit process. The code enforcement secretary continued to assist with the abatement process that came from the revaluation that was done, working directly with the Board of Assessment Review, the assessing department, and the residents going through the process. The CEO staff also continues to assist the Planning Board and Zoning Board of Appeals members as well as their applicants.

Residents continued to come in to the office to view their properties in relation to the proposed FEMA floodplain maps. After many meetings with various Southern Maine towns, FEMA ultimately withdrew the proposed maps, and as of the end of 2010, no new maps have been presented.

One of the biggest changes in our office in 2010 came with the retirement of Lorraine Brooks in the assessing department. Prior to her departure, she began training Werner Gilliam, our assistant code enforcement officer, who ultimately took over Lorraine's position upon her departure. We will miss him in code enforcement, but wish him the best of luck in his new position.

PROJECT COSTS/VALUE ANALYSIS FOR PREVIOUS YEARS			
Year (Jan to Dec)	Project Cost/Value		
2002	\$33,674,630.50		
2003	\$22,018,472.28		
2004	\$23,502,236.00		
2005	\$21,930,776.00		
2006	\$18,235,002.00		
2007	\$21,696,401.00		
2008	\$16,063,353.34		
2009	\$12,329,205.00		

NEW HOME PERMITS	NONSUBI	DIVISION	SUBDIV	<u>ISION</u>
	2009	2010	2009	2010
Zoning District				
Cape Arundel	0	0	0	1
Village Residential	1	0	0	0
Village Residential East	0	0	1	0
Goose Rocks	0	4	0	0
Cape Porpoise East	0	1	0	0
Cape Porpoise West	0	1	0	0
Cape Porpoise Square	0	0	0	0
Free Enterprise	1	2	1	0
Farm & Forest	4	2	2	0
River Front	0	0	0	0
Total	6	10	4	1

Permits for 2010	Number Issued
Hotel Units	26
Renovations/Additions	183
Re-inspection Fees	3
Driveways and Roads	9
Change of Use	2
Fill/Clear Site for Construction	46
Shop Openings/Signs	12
Telecommunications Facilities	0
Timber Harvesting	0
Demolition/Relocation of Buildings	12
Tents	22
Government	1
Renewal of Permits	1
Blasting Permits	2
Other permits not listed above (sidewalk sales)	9
New Home Permits	11
Replacement Homes	3

Total BuildingPermits Issued:331\$19,097,798.00Total Plumbing Permits issued:123\$ 10,671.00

(TOWN share \$8,839.25 ~ STATE share \$1,761.75 ~ Subsurface Wastewater share \$90.00)

TOTAL NUMBER OF ALL 2010 PERMITS ISSUED: 454

Brian S. Shaw, Code Enforcement Officer Lisa Harmon, Code Enforcement Office Administration

KENNEBUNKPORT EMERGENCY MANAGEMENT AGENCY REPORT



The Dock Square parking lot is flooded during a severe winter storm on March 1, 2010.

The Kennebunkport Emergency Management Agency (EMA) maintains the Town's Comprehensive Emergency Plan and works with local, county, state, and federal officials to prepare for possible disaster situations. In an actual emergency, we will establish an Emergency Operations Center and coordinate our community's response to the situation.

Jim Burrows serves as Emergency Management Director, a volunteer position he has held since 1974. He is assisted by Dick Stedman, who has served as deputy director since 2003. Public Health Officer and Town Nurse Judy Barrett serves as the Town's shelter officer.

There were two federal disaster declarations involving York County in 2010. Both were for severe winter storms and flooding that occurred from February 23 to March 2, and again from March 12 to April 1. The Kennebunkport Emergency Management compiled local costs for response and clean up of these storms, met with FEMA officials and processed the Town's public assistance claims totaling \$44,487 for the two events. These storms resulted in numerous emergency calls for trees and wires down, a prolonged power outage, and significant flooding of streets and basements. In a federally declared disaster, the costs incurred by town agencies for response and clean up are usually eligible for reimbursement.

In any disaster situation, protecting the lives of our residents and visitors is always our highest priority. Of special concern are those residents who for health or other reasons may need help during a major emergency. In some situations, such as the 2008 ice storm, members of the Kennebunkport Police and Fire Departments and the Kennebunkport Emergency Medical Services (KEMS) may go door-to door throughout the community doing well-being checks. If you need assistance, please do not wait for this to happen! You may call the Kennebunkport Communications Center at anytime

at **967-2454** or **967-2700** to advise us of your situation. As always, if you have an immediate emergency, please call 9-1-1 without delay.

As in prior years, we remind all property owners in Kennebunkport to be certain the street number for your property is displayed in a prominent location and clearly visible from the road so that Police, Fire, and KEMS personnel can find you without delay in an emergency. Your street number is becoming increasingly important in an era when many people no longer maintain a land-line telephone; and instead, rely on a cell phone for all communications. Calling 9-1-1 from a cell phone provides only a general location and not a specific, verified street address to our Communications Center. Emergency personnel will need to find you based on signage and your knowledge of your location. If you maintain rental property, numbers displayed on the house may be the only way your tenants will know their actual location.

Jim Burrows, EMA Director Dick Stedman, Deputy EMA Director

RENNEDURATORI FIRE DEI ARTIMENT REI ORT

KENNEBUNKPORT FIRE DEPARTMENT REPORT

In July, 2010, Kennebunkport firefighters were joined by several Arundel members for a training exercise in handling propane fires.

The Kennebunkport Fire Department consists of over 80 volunteer members responding from the Town's four stations: Cape Porpoise, Goose Rocks Beach, Port Village, and Wildes District. We presently operate 12 pieces of fire apparatus, plus 2 small boats and a jet-ski for water rescue.

Kennebunkport's firefighters are men and women of all walks of life who are committed to the safety of our town. We are a volunteer "call force" and are paid only for response to calls and some training time. We respond to fire calls, motor vehicle accidents, water rescue situations, hazardous materials incidents, missing person searches, and many

other types of emergencies. We routinely provide mutual aid to the fire departments of Arundel, Biddeford, Kennebunk, and Wells. We train regularly in many areas of our operations. Approximately 45 of us are trained at the Firefighter 1 or 2 level. Many of us have training in HAZMAT and Weapons of Mass Destruction Operations, automobile extrication, water rescue, technical rescue, and other specialized areas.

In May 2010, Allan Moir was appointed Fire Chief following the resignation of Chief Paul Moshimer. We would like to thank Paul for over 35 years of service to the Fire Department and the Town of Kennebunkport. We would also like to express our appreciation to Dave Chisholm for again serving as Acting Chief during this transition time. Also in May, Dick Stedman was appointed to serve as the Fire Administrator, a position he had previously filled on an interim basis on three separate occasions.

Chief Moir brings over 16 years experience with the department, with most of that time served as an officer, and most recently as District 2 Chief. Since his appointment, he has spent considerable time in filling open officer positions, securing training opportunities, updating policies and procedures, and maintaining the readiness of the department to respond to the Town's emergencies. Maintaining our volunteer force is a high priority and represents a considerable benefit to the Town.

In 2010 we responded to 156 emergency calls, including two extended periods of storm coverage during which multiple calls were handled for issues such as trees or electrical wires down and assisting residents with flooded cellars. We were fortunate not to experience many serious calls such as major structure fires or motor vehicle accidents with serious injury. However, in August, the Kennebunkport Fire Department assisted the US Coast Guard in a lengthy search and rescue case involving a small pleasure craft that went aground on Folly Island off of Cape Porpoise. The firefighters using the department's rescue boats were able to access the passengers on the vessel and bring four of them to safety. A Coast Guard helicopter airlifted two other persons suffering minor injuries. The nighttime operation took several hours to complete, and a Coast Guard press release acknowledged the high degree of coordination between our agencies that lead to the successful outcome.

Our most important asset continues to be our volunteer members. In 2010, we were fortunate to have three new members join our ranks! Firefighter Chris Welch successfully completed the York County Firefighter 1 & 2 Academy, and several other members are participating in our own in-town training programs. If you are interested in learning more about what we do and possibly becoming a member, please call the Fire Department business office at 967-2114 or ask any Kennebunkport Firefighter. Your inquiry may lead to the most rewarding thing you have ever done!

Dick Stedman, Fire Administrator

Kennebunkport Fire Department Monthly Call Report 2010

Calls by Month	Jan	Feb	Mar	Apr	May	Jun	Jul	Aug	Sep	Oct	Nov	Dec	YTD
Fires													
Structure Fire		2	3		1	1				1			8
Brush Fire	1		1									1	3
Other Fire											1		1
Rescues													
Assist to KEMS												1	1
Boat Call					1	1	1	2			1		6
Missing Person		1					1						2
Motor Vehicle Crash	1	1				3	2	2	2		2	1	14
Other Rescue							1		1				2
Hazardous Cond.													
Elect/Wires Down		2	2			3	3			1	2	1	14
Flammable Release	1				1	2							4
Service Calls											,		
Storm Response		*1	**1										2
Water Problem		2	7	2			1						12
Other					1				1	1	2		5
Alarm Activation	1	8	11	6	4	8	12	6	8	2	3	6	75
Mutual Aid Calls													
Arundel													0
Biddeford			1			1					1		3
Kennebunk			1			1							2
Wells					1		1						2
CALL TOTALS	4	17	27	8	9	20	22	10	12	5	12	10	156
	*Storm Response Feb. 25 & 26, 2010 = 57 calls in 29 hours! **Storm Response March 30, 2010 = 7 calls in 4 hours!												

2010 Roster Kennebunkport Fire Department Officers

Chief Allan Moir
Assistant Chief Dave Chisholm
Lieutenant Mark Auld
District Chief Jim Burrows
Lieutenant Jamie Houtz
District Chief Noel Graydon
Lieutenant Bob Kember

District Chief Bob Thibodeau Forestry Warden Ricky Brown
Captain George Dow Safety Officer Jim Stockman
Captain Scott Lantagne Chaplain Ruth Merriam

Firefighters

Adam Andrews Marc Laflamme Colin Ayer Mike Lovejoy Dan Beard Gary Martin Henry Beauvais Dick Mason Gabidson Boisrond Dave McCarron John Boulanger Max McNally Junior Bridges Jean Moulton Bob O'Connell Charlie Brown Bill Bover Roxanne O'Connell Jay Byron Dave Pelletier Lou Champagne Kevin Philbrick Matt Philbrick Todd Chisholm Terry Philbrick Christophe Colinet

Justin Cooper Dick Roy

Marc Cote

Mike Drew

Dan Saunders

Clayton Shuffleburg

Bill Dugan Dave Smith

Sean Dunegan

Freeland D Smith

Brian Ellis

Carl Frechette

George Gagnon

Bave Smith

Freeland D Smith

Freeland K Smith

Shawn Smith

Brandon Solari

Dick Stedman Tim Good Russ Grady Sue Stedman Chip Howarth Jim Steele Phil Stone Jacquie Hurlburt Michael Hurlburt Brian Strack Jill Warner KJ Hurtubise Chris Welch Mike Hutchins Sonny Hutchins Drew Welch Jenne James John Whalen Barry Jones Susan Wildes Bill Junker, Sr Tom Willey

Courtenay Kinney

Rick Wolf


2010 Annual Report Kittredge Family Fire Equipment Fund

Kittredge Account (CD)	
Beginning Balance 7/1/2009	688,206.00
CD Interest Earned	20,567.43
Transfer to Checking Account	<20,567.43>
Ending Balance 6/30/2010	688,206.00
Kittredge Account (Checking)	
Beginning Balance 7/1/2009	14,322.86
Received from CD Account	20,567.43
Checking Account Interest Earned	42.74
Annual Disbursement to Fire Companies	<15,738.75>
Ending Balance 6/30/2010	19,194.28
Atlantic Hose Company (Cape Porpoise)	
Beginning Balance 12/31/2009	132,533.91
Annual Share of Fund Disbursement	3,777.30
Interest Earned	844.11
Adjustment from 2009/2010 CD	<854.18>
Ending Balance 12/31/2009	136,301.14
Goose Rocks Beach Fire Company	
Beginning Balance 12/31/2009	49,166.82
Annual Share of Fund Disbursement	3,777.30
Interest Earned	197.91
Ending Balance 12/31/2010	53,142.03
Kennebunkport Village Fire Company	
Beginning Balance 12/31/2009	55,098.06
Annual Share of Fund Disbursement	5,665.95
Interest Earned	7,653.93
Ending Balance 12/31/2010	68,417.94
Wildwood Fire Company (Wildes District)	
Beginning Balance 01/01/2010	63,385.17
Annual Share of Fund Disbursement	2,518.20
Interest Earned	469.66
Ending Balance 12/31/2010	66,373.03

Fire Equipment Purchased by the Proceeds of the Kittredge Family Fire Equipment Fund

Vehicle	Year/Mfr	Type	Location	Condition
Tank 1	2008 International	3500 Gal Tanker	Goose Rocks Station	Excellent
Ladder 4	1989 KME	Quint w/75' Aerial	Cape Porpoise Station	Fair
Engine 13	1989 E-One	Water Supply Pumper	Port Village Station	Good
Brush 15	1984 GMC	4WD Brush/Utility	Port Village Station	Fair
Engine 23	1989 Hahn	Pumper	Wildes District Station	Fair
Ladder 33	1991 E-One	Rescue Pumper	Goose Rocks Station	Fair
Ladder 34	1998 HME/Smeal	Quint w/75' Aerial	Goose Rocks Station	Good

CAPE PORPOISE PIER HARBORMASTER REPORT



Cape Porpoise harbor

Another year has passed and Cape Porpoise Harbor remains an active and productive fishing harbor. Currently paying for pier use at this time are: 48 fishing boats 28 recreation, 4 lobster dealers and one water user.

Pier dues did increase for recreational use in 2010 to \$400.00. All others remained the same:

Dealers	\$715.00
Lobster Boats	\$605.00
Water Users	\$330.00
Recreation	\$400.00
Punt Fisherman	\$310.00

We continue to make progress on the Waterfront Ordinance and are getting very close to having a fair, working mooring plan for our waterfront. The ideas and support of everyone involved with this Ordinance has been greatly appreciated.

As predicted, a third ½ ton Lodestar chain hoist was purchased along with a new chain bucket and rain covers at a price of \$3,340.88. We will replace one remaining old hoist in the near future.

In 2010, the exterior of the Chowder House needed paint. We received bids for the paint job by several local painters and awarded the bid to Seaside Painting for the sum of \$3,684.00. Painting was completed in September.

Government Wharf needed new floats at their pier, so I dusted off my carpentry tools and built three badly needed floats for their facility. The highway department launched and secured the floats and removed the waste.

The loading and off loading of kayaks and personal watercraft is prohibited at the pier from May 15 to September 15. We are truly sorry for this inconvenience; but, due to increasing popularity of this sport, it has placed a heavy burden on the intended use of our parking lot.

I would like to remind everyone that the dumpster at the pier is for boat and pier trash only. Home trash is starting to get out of hand and is prohibited. The dumpster is monitored and violators will be reported.

I would also like to thank our parking lot attendants for an outstanding job organizing the parking situation at the pier again this year and hope to see them again this summer.

Lee F. McCurdy, Harbormaster

KENNEBUNK RIVER HARBORMASTER REPORT

Nearly 10 years have passed since I first came on board as harbormaster. Since that time, many changes have taken place, some positive and some negative. Through the years and the changes, I have diligently abided by the rules and regulations set forth in the Kennebunk River Harbor Ordinance (KRHO). On occasion, this has met with disagreement and other times with agreement to the positions I have taken in the performance of my duties. My decisions have always been in line with the provisions of the KRHO as I have understood them. The support I have received from the commercial fishing fleet, mooring holders, marinas, recreational boaters, and the administrative offices of both Kennebunk and Kennebunkport has enabled me to perform my duties to the best of my abilities.

As I review these past 10 years, I feel a strong sense of pride in what we have been able to accomplish. The number of moorings have increased. All moorings are now constructed by the requirements set forth by the harbormaster. Moorings are safety inspected biannually and all moorings are registered and charted. None of these conditions were in effect when I came onboard, but thanks to the help and cooperation of all boaters, we accomplished these tasks. We continue to be a popular harbor with a long list of applicants in line to be appointed a mooring location in the harbor. The waiting list is maintained in accurate fashion and each applicant is mailed a copy of this list on an annual basis so that they may be assured their position on the waiting list is accurately maintained.

These are just a few of the accomplishments I can proudly walk away from with a strong feeling that we have improved the conditions in the Kennebunk River Harbor. It is time for perhaps a new or different approach to maintain a safe and viable harbor. I have notified the Kennebunk River Committee that I will not seek reappointment to another term as harbormaster. I can leave the harbormaster position feeling confident that I have done my best to improve and maintain a safer, more organized harbor than when I came onboard.

In closing, I wish to thank all committee members, past and present, for your support and assistance. A special thanks goes to Bob Williamson who has generously volunteered more time and resources toward the performance of my duties than can ever be repaid. Thanks Bob.

James M. Nadeau, Harbormaster

HIGHWAY DEPARTMENT REPORT

The Highway Department was extremely busy with plowing and snow removal.

The Department crew continues to perform the work to extend pavement on roads that have a lot of pedestrian and cyclist activity. The shoulder work on Dyke Road between Rt. 9 and Kings Highway was completed in the spring and was very busy with walkers and bicycle traffic throughout the summer and fall. Along Rt. 9 the extension of paved shoulders was extended first to the Police Station and then beyond to Cape Square. As a result, Rt. 9 is now much safer for pedestrians and cyclists all the way from the village at Maine Street into Cape Porpoise. The crew also repaired a section of sidewalk on Mills Road near Cape Porpoise Square.

Maintenance to Arundel Road is now complete with the paving work that was done between North Street and the intersection of River Road.

A new sidewalk on Ocean Avenue from Chestnut Street to Greene Street will be completed in Spring 2011. A new section of sidewalk on the Pier Road from the Head of Cove back to the square will also be completed.

I would like to thank the Highway Department crew and the mechanic for the long hours and their great work they have done this year.

John Hirst, Highway Superintendent

TOWN MECHANIC REPORT

To follow up on last years' Town Report, I would like to relay this information to the townspeople:

The salt storage building staining was put out to bid, and the stain application was accomplished with outstanding results.

We plan to replace the fuel facility control system computer in the spring.

The inspection on the highway maintenance building by Woodard and Curran produced a two page report of concerns. Two items on the list have already been addressed: we replaced the rusty entrance door on the south side of the building, and also the old broken and corroded floor drains on both sides of the building. The Town Manager is applying for a grant to replace the lighting system and repair overhead doors, so nothing has been done as this is written. Some of the higher concern level items on the report are being researched for budget consideration.

As always, the Town's equipment is another year older, a little more rusty, and repair costs continue to rise. The fleet remains ready for the job asked of it, even though staying within the budget is becoming more of a challenge.

Russell Welch, Town Mechanic

PARKING LOT/DOCK SQUARE REPORT

2010 was another great year for the parking lot. We grossed \$312,230 in revenues. As usual, our staff, the police, and highway departments all contributed to a very successful summer.

Rusty (Anne) Zeddis, Parking Lot Manager

PARKS & RECREATION DEPARTMENT REPORT

The mission of the Parks & Recreation Department is to provide programs and facilities that enhance the quality of life for all of our citizens. My personal philosophy is that we maintain a small town department with a personal touch; that those involved in our programs know us and we know them.

I am very proud of the staff and the services we provide to our community. We love what we do! My biggest problem has been keeping three such dedicated individuals to a 40 hour week. The amount of revenue produced is directly proportional to the hard work we put in. We generate approximately 63% of our annual budget through program fees. Tax dollars only cover 82% of the salaries/wages of our three full-time staff. Employee benefits, program expenses, field and vehicle maintenance, utilities, and all other departmental expenses are paid through program fees. Unlike other departments, our services are used on a strictly voluntary basis, and people pay to participate out of choice, not by mandate.

Some highlights of 2010 follow. We average close to 100 children each day in our summer day camp, which is our largest piece of the budget puzzle, on both the revenue and expense sides. One parent whose son has gone from camper, to counselor in training, to part-time counselor wrote on our program evaluation:

I had to do this! Thank you for all you have done through the years. I still remember our first phone conversation, and look at him now! The best aspect of the program was growing up with the same, safe, intimate and cozy group of really nice kids and counselors. The summers spent at Kennebunkport Rec. prepared our son for a lifetime of excellent social skills and leadership.

Other parents called it affordable, active, flexible, convenient, close-knit, busy, and a ton of fun. Our Outdoor Adventure program raised \$1,300 for the York County Shelter and its Thanksgiving baskets. We had 28 sponsored soccer teams in our fall program; Paulin's Tire and Auto donated soccer balls to over 400 players. Fall baseball was added to our program line-up. Our Halloween Festival on Temple Street was very well received. Youth basketball had over 90 children in our introductory level program, an almost 300% increase in participation from 2009. Coach Dube, boys' varsity coach at KHS, ran basketball skills clinics for our 3-6 grade leagues. Our ice skating area at the Park at Crow Hill has been used more with each passing year. The Prelude Craft Fair was no longer shared with the KCPTA so all revenue came to the department. We contracted a coach bus to Boston for the Radio City Rockettes' Christmas show;

this first-ever venture left many participants wanting more such trips.

Nationally, "the impact of sedentary lifestyles is causing a health crisis of epidemic proportions resulting in nearly 365,000 deaths per year that are attributable to obesity. Over the last decade, obesity among adults has increased by 60% and children are increasingly overweight and at-risk for many adult-onset diseases such as diabetes and cardiovascular disease." That very sobering statement should call all of us to action. The Parks & Recreation Department has a unique opportunity to foster livable communities and improve lifestyle behaviors that contribute to health. The access, affordability, and inclusive nature of our programs and facilities are critical to reversing the obesity trend by engaging the public in active recreational pursuits.

We solicited public input through a needs assessment on election day in November. Approximately 21% of those who voted that day took the time to complete our survey. The statistical data gathered will be used in grant applications for the number one expressed need of walking/bike trails, listed by over 70% of respondents. Cross country ski/sledding areas received the next highest number of votes which again directs us toward trails. The development of new walk/bike paths was also the need that respondents were most willing to fund through tax dollars, with the purchase of land to preserve open space as a close second. We also separated our surveys to be able to compare the needs/desires of our demographic groups.

Teamwork, collaboration, and flexibility are vital to our success. We work with the Highway Department, the Sewer Department, the Health Office, and the Police Department. Outside of Town departments, we share resources and programming with Consolidated School and the school district, the CSPTA, Kennebunk Hoops, Travel Soccer, Kennebunk Kennebunkport Little League, Youth Lacrosse, and Boy and Girl Scouts. We hope to strengthen our relationship with the Kennebunkport Conservation Trust in the development of trails and sharing of facilities.

Thank you for the opportunity to serve you for another year.

Carol G. Cook, Director of Parks & Recreation

PLANNING DEPARTMENT REPORT

While the economy may have slowed the number of construction projects, planning for the future continues. Work continues on the Comprehensive Plan with the Growth Planning Committee which has consisted of an approved portion of the Land Use and Transportation Chapter. The 2011 June warrant will include the Recreation and Cultural Resources Chapter. We continue to have a good working relationship with Spatial Alternatives who provides useful data that will help to guide future planning. Other significant planning projects include:

FEMA

Last year FEMA released their preliminary floodplain maps which indicated some drastic changes for most coastal properties. Kennebunkport and Kennebunk jointly

hired Robert Gerber of Sebago Technics to review FEMA's data to ensure that these maps were as accurate as possible. Numerous other communities did the same and the findings indicated that these maps were far from perfect. As a result of these imperfections, the preliminary maps were suspended and ultimately rescinded. Kennebunkport along with other communities is now in the process of working with FEMA to determine where additional study is needed. Thanks also to Senator Susan Collins' office for assisting with this process. We are confident that the revised maps will more accurately represent the coastal flooding hazards that are experienced here.

Map Digitization

The transition toward digital tax maps has assisted greatly in the development of other maps and analysis beneficial for the Town. As an example, many property owners were able to obtain copies of maps which showed the specific effects of FEMA's preliminary flood maps. We now have mapped water resources that will aid with the development of a highly accurate Shoreland Zoning Composite. With the assessing data linked to these maps, we are also able to assist other departments with their analysis and data display needs.

While building permit and site plan reviews have continued to be slow, many other tasks take place behind the scenes, such as continued work on developing the Town's digital database of maps and property information, inventorying our collection of property surveys, and responding to numerous questions and concerns dealing with subdivision and land use development.

Werner Gilliam, Planner/Assessor's Assistant

POLICE DEPARTMENT REPORT

Steven Shisler, Chief Joseph Bruni, Jason Hafner, Nathan Jones Kurt Moses, Christopher Simeoni, Mark Vaughan

In 2010, The Kennebunkport Police Department received a grant from the federal

government for \$217,047.00 to place a full-time officer in the Kennebunk Middle School. Obtaining funding to cover this position has been eight years in the making, and we are extremely proud that we were one of six police departments in the State to receive the grant award. Officer Nathan Jones has been assigned to this much needed position and will work full-time during the school year at the Middle School, then return to patrol in Kennebunkport during the busy summer months.

Congratulations go out to Officer Shane "Tucker" Brooks who we hired full-time in December of 2010. He will replace Officer Jones in the patrol schedule. I also wanted to mention that his family has lived in Kennebunkport for generations. He is truly a "local." He will be attending the Maine Criminal Justice Academy in August of 2011.

The Town of Kennebunkport is under an FCC mandate to convert our two- way radio operations to "narrowband" channel usage by January 1, 2013. This process involves relicensing, replacing or reprogramming all of our radios. As mentioned last year, it would be prudent for the Town to make the changes over the three fiscal budgets to minimize the monetary impact on a given fiscal year. Two years ago, the police department was awarded a federal grant that paid for all of the cruiser radios. This past year, we purchased portable radios for the police department and obtained our radio frequency licensing well in advance of the January 2013 deadline. For fiscal year 2012, we plan on replacing the base station radios, one of which has been in service since 1974.

From all of us here at the police and communications departments for the continued support and acknowledgements from you our citizens that we proudly serve and protect, we say THANK YOU!

Lastly, to the staff of officers and dispatchers, thank you for your dedication to the safety of our citizens and keeping up with the changes in laws and training to make you better at your jobs.

Kurt Moses, Interim Chief of Police

POLICE DEPARTMENT ACTIVITY REPORT				
4.000	2009	2010		
Homicide	0	0		
Assault Reported	12	8		
Burglaries Report	8	4		
Thefts Reported	58	47		
Motor Vehicle Accidents				
Fatalities	0	0		
Personal Injury	5	3		
Property Damage (over \$1000)	58	68		
All Other	59	53		
Total Accidents	122	124		
Estimated Dollar Loss	\$198,864.00	\$219,100.00		
Arrests/Summons (Motor Vehicle & Criminal)	398	541		
Warnings	2,731	3,260		
Defect Cards Issued	336	394		
Parking Tickets	1,139	975		
Assists to Public & Other Agencies	1,263	1,091		
Alarms (Home & Business)	407	391		
Building Checks	24,417	24,082		
Total Complaints	13,586	14,550		
Total Patrol Miles	151,236	159,280		
Gallons of Gasoline Used	11,030.60	11,811		
Training Hours (Manditory and Elective)	1,863.80	1,951		

PUBLIC HEALTH AND NURSING SERVICE REPORT

The Kennebunkport Public Health Department is located at 101 Main Street, sharing the site with the Kennebunkport Police/Communications Departments. A nurse is in the office Monday–Friday, from 8:00–9:30 a.m. and from 1:00–2:00 p.m.

Messages may be left on the nurses' answering machine by calling 967-4401. The oncall nurse checks the machine for messages on weekends and holidays. Any messages left after 4:00 p.m. will be returned the following morning.

Residents are encouraged to visit the nurses during office hours for blood pressure readings, blood sugar evaluations, dressing changes, treatments and consultation. The office provides a variety of free resources and materials regarding disease prevention, health promotion/education, and community events.

The Public Health Department continues to actively promote programs that focus on improving the health and welfare of our community members. Our service provides skilled nursing care in residents' homes as well as at the Public Health Office. Interim Health Care assists our staff by providing Medicare covered services such as occupational therapy, physical therapy, speech therapy, home health aides and certified nursing assistants. The Public Health Department is Medicare B certified.

The nurses made 2,256 home nursing visits and 539 health supervisory home visits. Residents made 373 office visits for treatment and 274 for consultations. We would like to remind residents that the Public Health Department has a free durable medical equipment loan closet; this closet is funded by the Health Council. Articles include wheelchairs, walkers, commodes, toilet risers, crutches, and canes.

Five Medical Officer Complaints were filed and responded to by the Public Health Administrator. All Health Officers were to be certified by July 1, 2010. Since all Health Officer complaints are directed to and investigated by me as your Public Health Administrator, I have completed the State's requirements. Kennebunkport remains in compliance with this policy.

The Public Health Administrator administers the General Assistance Program, as well as the social service programs for Kennebunkport residents and guests. The status of this function can be found in the General Assistance report.

Our annual Flu and Pneumonia Clinic was held in October. We administered 330 doses of Flu vaccine and 20 doses of Pneumonia vaccine. The Public Health Department continues to be responsible for the Hepatitis B administration and TB testing programs for town employees, volunteer Fire and KEMS.

A free hearing clinic was conducted by Marti Andrews, M.A., C.C.C.A. February 5 was our kick off promotion for a stronger healthier Kennebunkport. Four hundred and fifty pamphlets focusing on Heart Disease—the number one cause of death for women—were distributed to Kennebunkport businesses and organizations. The Public

Health Office and KEMS earned the distinction of making Kennebunkport a Healthy Heart Community. We will continue to work together to help the residents and guests of Kennebunkport adopt healthier lifestyles. This years' Public Health programs varied from teaching the Brownie Scouts first aid, sponsoring physical activity events such as Be Well Kennebunks and Walk 100 Miles in 100 Days, Brown Tail Moth and Lyme disease prevention programs to FEMA Emergency Preparedness Informational kits.

The Shelter Alliance Program continues to be a very successful project. Funds from recycled phones are donated to Caring Unlimited, Sanford Maine. Please bring your used wireless phones to the Health Office.

Residents are reminded not to discard unused prescription and over-the-counter medications in your household trash or sewer/septic systems. Please bring them to the Public Health Department for proper disposal. Disposing medications in your septic or sewer system can adversely affect the systems efficiency as well as influence the status of our watersheds. Kennebunkport Public Health and Police Departments participated in the drug disposal project sponsored by the Maine Attorney General's Office. Those who are using sharps such as syringes to treat Diabetes, please bring them to our office for disposal in our Hazardous Wastes container to prevent accidental needle sticks by family members, trash handlers and pets.

We would like to thank the Atria staff and the Kennebunkport Health Council for providing the monthly senior brunch at Atria. We would also like to thank the Nonantum for providing our Senior Holiday lunch.

The Kennebunkport Public Health Department continues to manage the Healthy Maine Beach Program. We post, per EPA guidelines, an advisory when the enterococci level is over 104 colonies of bacteria. The summer of 2010 was for the most part hot and dry. An advisory was in place at Goose Rocks Beach for 16 days. The highest enterococci reading was 7,701 on July 14. This sample was taken at the mouth of the Batson Smith River. Colony Beach had an advisory in place for seven days. The highest reading was 187 on June 2. The summer of 2010 dedicated water sampling testing team consisted of Linda Hanna, Bob Osthues, Lee Mc Curdy and Judy Barrett.

The Portside Rotarians, local lobstermen, and volunteers from the Conservation Commission and Kennebunkport Trust conducted two huge beach/island clean-up days. Glenna Turner of Beach Grass, spearheaded a five day community celebration in observance of World Oceans Day. Several educational and fun activities were conducted at various businesses. A clean up of Colony Beach was part of these events. This past summer, the Public Health Department distributed over 200 Healthy Maine Beach Swimming Guides and 200 Healthy Boating pamphlets.

The Kennebunkport Health Council invites any resident of the Town who is interested in the health and social welfare of the community to join the volunteer board. Please contact the Public Health Department for meeting dates and times.

We wish to extend our appreciation to Dr. Willard Stitzell, D.O., the members of the

Kennebunkport Health Council, the Healthy Maine Beach volunteers, and to all who have assisted us in our efforts to maintain a healthy community. We also wish to thank all of our patients' families and friends who remembered our office with memorial donations.

Judith A. Barrett, R.N., B.S Susan Y. Jackson, R.N.

GENERAL ASSISTANCE REPORT

General Assistance Program

The General Assistance Program is mandated by the State of Maine legislature. All recipients are responsible for meeting their own basic needs by any means available before applying for General Assistance. All eligible recipients are required to perform workfare; a failure to do so or falsifying information on an application results in an automatic disqualification of benefits for 120 days in any state of Maine community. Kennebunkport's General Assistance Program passed the Department of Health and Human Services audit.

Eighteen General Assistance applications were filed during July 1, 2009, and June 30, 2010. The number of actual applications filed does not reflect the residents who requested an application and a meeting to discuss the process, but then decided not to apply for this program mostly due to the budget review and accountability process. As Kennebunkport's GA Administrator, the focus continues to be assisting residents with finding resources that meet the escalating rental, mortgage, food or heating costs. During the winter of 2009–2010, the Kennebunkport Emergency Fuel Program provided for 34 emergency fuel deliveries of 100 gallons. This program is funded by donations. Your generosity is assisting many families who would be struggling to keep warm. The Kennebunkport Emergency Fuel/Food Program has enabled me to dedicate all funds budgeted toward the State of Maine General Assistance Program to be used for housing assistance. Affordable housing and lack of medical coverage, especially for non-emergency care continue to be the major problems that are placing our families in crisis. In the past, completing an application and budget review before a GA Administrator could refer a resident to a social service program was not necessary. It is currently a requirement for the majority of social service programs. It takes time to assist residents or a relative who needs guidance as to where to start through the maze of options in both the private and governmental sectors.

York County is fortunate to have three medical/dental clinics to provide care for those without insurance. Note: In the State of Maine, a dental issue is one of the four top reasons for an emergency room visit. The lack of routine dental care is a major contributing factor to several chronic medical conditions.

The Biddeford Free Clinic 189 Alfred Street Biddeford, Maine

Hours: 6:00 to 9:00 p.m. (Monday and Thursday)

York County Community Action Free Clinic 32 Patriots Lane Sanford, Maine

Hours: 8:30 a.m. to 5:00 p.m. (Monday, Wednesday, Thursday, Friday) 10:30 a.m. to 7:00 p.m. (Tuesday)

Community Dental Thacher Brook Business Park Biddeford, Maine Hours: 8:00 a.m. to 4:30 p.m. (Monday–Friday) 282-1305

Food Distribution

My major concern as your General Assistance Administrator is the number of families who are experiencing difficulty with providing meals for their household. Requests for access to the local food pantries, soup kitchens and the State of Maine Food Stamp Program are rising at an alarming rate.

The residents of Kennebunkport are extremely fortunate to have several resources to assist them. The Church Community Food Panty was utilized 139 times this past year by Kennebunkport families. To access this program, residents must contact the Public Health Department at 967-4401, Monday—Friday. The Church Community Outreach Service also offers a fresh produce/bakery goods distribution every Friday morning, 9:00 a.m., at Saint Martha's Church, Route One, Kennebunk. Kennebunkport residents have also obtained groceries at the York County Shelter and area soup kitchens.

The monthly Surplus Food Distribution Program is held on the "teen" Tuesday of the month, from 12:30–1:30 p.m., at the Dorothy Stevens Community Center, Thompson Road, West Kennebunk. This distribution is sponsored by the General Assistance Departments' of Arundel, Kennebunk and "the Port." All food is obtained through the Food Rescue Program out of Jaggers Mills, Sanford. At this time, I would like to extend a special thank you to all who donate nonperishable food at the various collection sites, and to those who pick up the goods at grocery stores and bakeries and deliver them to our county food pantries, soup kitchens, and shelters. Thank you the stockers of shelves, the packers of boxes, and the special needs shoppers. Thank you to the Plant-A-Row volunteers who are out in the fields gleaning fruits and vegetables and to the home gardeners and farmers who dedicate part of their harvest to feed our neighbors. Thank you to those who took time out of their busy holidays to shop, pack, and deliver holiday dinners. And, last but not least, the Kennebunkport Health Council and Portside Rotary for sponsoring Stuff the Bus on both Election Days. Kennebunkport residents filled the pantry shelves and corridors.

Secret Santa provided Christmas gifts for 17 Kennebunkport children. Forty-four holiday dinners were delivered. There was no Salvation Army activity this past year.

Used cell phones are collected for Shelter Alliance to assist Caring Unlimited. Please leave them at our door, and we will be sure to pass them along to the appropriate agency.

General Assistance Administrators

York County General Assistance Administrators continue to meet with various federal, state and private sector representatives to review methods of funding and alternative resources to meet community residents' basic needs. GA Administrators are also required to attend Department of Human Service classes to keep current with new legislation. As Kennebunkport's GA Administrator, I represent Kennebunkport on the York County Winter Emergency Task Force. Due to time restraints, I have had to step down from a number of committees this past year.

Thank Yous

A special note of thanks is extended to the Wildwood Fire Company's Ladies Auxiliary, Church on the Cape, Village Baptist Church, Secret Santa, Senior Elves, the Church Community Food Pantry, Seacoast Garden Club, American Legion Auxiliary, Eastern Star, Portside Rotary and the Kennebunkport Health Council. I would also like to thank those in our community who donate their time and resources to help the less fortunate in our community.

Any resident of Kennebunkport who is in need of assistance to meet a basic need, or who has any questions concerning federal, state, or county programs is encouraged to call the Health Office at 967-4401.

Judith A. Barrett, R.N., B.S.

REGISTRAR OF VOTERS

People often ask me how many registered voters we have in Kennebunkport. This is a difficult question to answer because the number changes daily. Every day people move into town, move out of town, pass away or reach their 18th birthday. All of these events cause the numbers to change. So, I will answer the question as of the day I wrote this report. There are 2,626 registered voters. Of those that are registered, there are: 742 Democrats, 977 Republicans, 70 Greens, and 837 Unenrolled Voters.

As usual, I must thank Barbara Barwise, my Deputy Registrar of Voters. If you registered to vote, changed your address or changed your party enrollment at the polls, or if you came into Town Hall and I wasn't there, she was the one who probably helped you. She is always there when I need her, and she puts in long hours at the polls. I couldn't do it without her.

If you have any questions about the election process, voting, or registering to vote, please call me at 967-4243 ext. 110. Otherwise, please don't forget to exercise your right to vote!

April Dufoe, Registrar of Voters

SEWER DEPARTMENT REPORT

In 2010, the Wastewater Treatment Plant processed a total of 124,206,000 gallons of wastewater and no septic waste. The wastewater treatment process generated a total of 1,362,395 gallons of biosolids that was composted into 1,833 yards of compost. Just for comparison, here are the numbers for the last four years:

Year	Gallons Treated	Gallons of Biosolids Produced	Yards of Compost Produced
2010	124,206,000	1,362,395	1,833
2009	146,939,000	1,247,550	1,200
2008	140,869,000	$1,\!529,\!747$	1,200
2007	119,540,000	1,293,945	1,423

The treatment plant has maintained a ninety five (95%) percent removal rate.

Two thousand ten was another busy year for the department at the treatment plant and the collection system. We are still inspecting and working with the restaurants to bring them into compliance with the Sewer Use Ordinance in regards to having grease traps. We will be back out there in the spring doing more inspections.

We have also been doing the maintenance on the collection system such as cleaning sewer lines, manholes, and pump stations. We also had a number of manhole covers to raise because the highway department overlaid the road with asphalt.

The water district has installed a new water main on Kings Highway at Goose Rock Beach and Turbats Creek Road, which meant more work for us. Before they could dig up the roads, we had to layout all of the sewer mains and all of the house services on those roads. We did not want them hitting any of our sewer lines. While they were installing the water mains, we were down there constantly checking on their progress and confirming the location of our sewer lines.

We signed a contract with Weston & Sampson from Peabody, Massachusetts to do an upgrade to the treatment plant. They started work at the plant in October and will be at it until April 2011. While they are doing the upgrade, we still need to operate the plant and meet all of our discharge requirements. This upgrade presents a challenge to both them and us. We have to keep all of the plant operating and still be able to shut down and bypass equipment that is going to be replaced.

Allan K. Moir, Sewer Superintendent

TOWN CLERK REPORT

This year has been full of changes for the Town Clerk's department. With the passing of our dear friend and colleague Anita Troegner in July of 2010, the Town Manager made the decision to merge the Town Clerk and the Tax departments, with me as the Department Head for both departments. In time, once all training is complete, all of us "out front" will be able to assist you with all Town Clerk, tax and registration functions. The Town Clerk and Assistant Clerks will be able to license your dog, issue your hunting or fishing license, sell beach stickers, and register your vehicles. We believe this will be more efficient and more convenient for everyone. Our goal is to carry on Anita's tradition of excellent customer service while still upholding the laws we have taken an oath to obey.

When you come into Town Hall, you will see a new face out front. Audrey Williamson began working as an Assistant Clerk and Assistant Tax Collector in September of 2010. Some of you will recognize her from the Code Enforcement Department where she worked from 2003–2008. In 2008, she and her family moved to the Netherlands for two years. I feel very lucky to have her since she is a quick learner and has wonderful customer service skills.

The following is a brief summary of 2010 town meetings/elections.

May 4, 2010 - R.S.U. #21 District Budget Meeting

May 18, 2010 - R.S.U. #21 Budget Validation Referendum Election

We voted on the school budget in a two-step process as required by the school consolidation law. The first step was to vote on the various segments of the budget at a district-wide meeting of Kennebunk, Kennebunkport and Arundel voters. It was held at Kennebunk High School at 7:00 PM for the purpose of approving the 2010/2011 school budget; the total budget proposed was \$35,077,000. All of the articles were approved as written in the warrant.

The second part of the school budget process was the Budget Validation election held 14 days later. Kennebunkport, Kennebunk and Arundel each held elections at our own town polling places to approve the budget that was adopted at the above district budget meeting. In Kennebunkport, there were 394 ballots cast either in person or by absentee ballot, and when combined with the vote totals from the other two towns, the budget passed. The voters also voted to continue the budget validation referendum process for an additional three years.

June 8, 2010 – State Primary Election

On this day, those enrolled in a political party had their chance to vote for their candidates to go on the November ballot. The offices to be filled this year were: Governor; Representative to Congress-District 1; State Senator-District 4; Representative to the State Legislature-District 137; York County Treasurer; York County Register of Deeds; York County Sheriff; York County District Attorney-District 1; and, York County Commissioner-District 2. There were 479 Democrat, 618 Republican, and 20 Green ballots cast.

June 8, 2010 - State Special Referendum Election

The State had four bond questions and one citizen's-initiated People's Veto to repeal the tax law changes that were passed by the legislature in the previous session. There were 1,339 ballots cast either in person or by absentee ballot, and all questions were passed in Kennebunkport.

June 8, 2010 - Annual Town Meeting

The first half of our Annual Town Meeting is a secret ballot vote to elect our Town officials and to vote on any referendum questions that the Selectmen might propose. This year, there were two Selectman seats and one R.S.U. #21 Director seat open. Sheila Matthews-Bull and D. Michael Weston each ran unopposed for the three-year terms to the Board of Selectmen. Norman Archer ran unopposed for the R.S.U. #21 Director's seat and was elected to a three-year term. There were also seven referendum ballot questions: five regarding amendments to the Property Tax Assistance Ordinance, the Comprehensive Plan and the Land Use Ordinance concerning Mobile Home Parks, the definition of Accessory Apartments and the expansion of non-conforming buildings passed easily. The last two questions asked voters to release two sewer easements, which they did. This day saw 1,337 people voting either in person or by absentee ballot.

June 13, 2010 - Continuation of Annual Town Meeting

On Saturday morning at 9:00 a.m. at Consolidated School, voters reconvened to vote on the 2010-2011 Town budget. Anyone who was there will tell you that Town Meeting is definitely alive and well in Kennebunkport! It was standing room only for the 500-plus concerned citizens that were present. The article that drew the most interest was the one to raise and appropriate money for the legal budget to fund the Town's defense of the Goose Rocks Beach lawsuit. The vote was overwhelmingly in favor of the Town's position to defend the public's right to use the beach. It was a wonderful thing to see local democracy in its purest form. All other articles were approved as written in the Warrant.

November 2, 2010 - Special Town Meeting

At this election, the Town ballot had four questions. The voters easily passed amendments to the Comprehensive Plan, the Kennebunk River Ordinance, the Administrative Code and the Land Use Ordinance regarding Mobile Homes and Subdivision Reviews. There were 2,045 people who voted either in person or by absentee ballot.

November 2, 2010 - State General Election

The State had two ballots on this day. Statewide, voters elected Paul LePage for Governor; Chellie Pingree as Representative to Congress; Nancy Sullivan as State Senator for District #4; Alan Casavant for Representative to the State Legislature in District #137; Debra Anderson as York County Register of Deeds; Maurice Ouellette as York County Sheriff; Kathryn Slattery as York County District Attorney; and Richard Dutremble as York County Commissioner for District #2. There were 2,047 ballots cast either in person or by absentee ballot.

November 2, 2010 - State Referendum Election

The second part of the state ballot had three referendum questions on it. The first question was a Citizen's Petition to allow a casino to be built in Oxford County. The question failed in Kennebunkport but passed statewide by a small margin. Questions 2 and 3 were bond questions, both of which were approved by local voters.

I want to thank Rose Wills for stepping up and helping while Anita was sick and also for being patient with me during the transition of the two departments into one. It has been a lot of work, and we never could have done it without her.

I also want to thank Sally McKay who came out of retirement to help us when we were shorthanded this year. Every time we needed her help, she was always right there, and her wonderful sense of humor brought smiles to our faces and brightened our day.

I want to thank Barbara Barwise. Words cannot express how helpful and supportive she is to me. She is a wealth of knowledge, especially about the history of Kennebunkport. At this point, we have worked together for so long now that Barbara knows what I want and how to do it sometimes even before I ask. I am beyond grateful.

I also want to thank Christian Barner, our Moderator; Wayne Adams who stepped in as Deputy Moderator for several articles at Annual Town Meeting this year; and Barbara Rencurrel and Claire Julian who serve as wardens for our elections. They are required to put in very long hours on election days and keep the polling place compliant with all the election laws. I thank all my ballot clerks as well. This year Lillian Bartlett, Joan Sutter, Raven Dufoe, Mark Dufoe, Chris Perry, Pierre Boulanger, Ki Leffler, Lisanne James, Joan Dawson, Sally McKay, Ellen Doubleday, Dave Doubleday, Lynda Parrott, Ann Marie Perry, Mary McLaughlin, Kathy Jones and Mette Eglinton all gave up their time to work at the polls to make it possible for all of us to express our opinions and vote. Most have been with me for quite a while and are an invaluable resource to our town.

And now the statistics for 2010. I issued 84 marriage licenses, many hunting and fishing licenses and certified copies of vital records, 730 dog licenses, one kennel license, 28 liquor licenses, 14 special amusement permits, 58 victualers licenses, 20 non-resident recreational clam licenses, 100 resident recreational clam licenses, two non-resident commercial clam licenses, 10 resident commercial clam licenses, 71 daily clam licenses, two trolley permits, two horse-drawn carriage permits and three pedicab permits. I also processed 90 passport applications, five new business licenses and 12 burial permits. There were 33 recorded deaths and 15 recorded births, of which eight were girls and seven were boys.

Please feel free to call me Monday–Friday, 8 AM to 4:30 PM with your questions or concerns at 967-4243 ext. 110.

April Dufoe, Town Clerk

DATE		DECEASED	AGE
January	23	Mary Shea Trant	94
February	1	Robert J. Shuris	81
	1	John J. Rubero	65
	21	Llaney C. Norby	74
	23	Mildred Louise Redlon	93
March	8	Candide Elise Slattery	86
	19	George W. Wassell	85
	19	Ruth Ada Cluff	93
April	16	Phyllis R. Cluff	93
	24	Elizabeth S. Russell	75
May	5	James Greer Anderson	82
	30	Donald Almon Holbrook, Sr.	67
June	1	Michael Dobson	63
	9	Walter C. Johnson, Sr.	80
	18	Howard W. Gamble	80
July	2	Donald Freeman Tompkins	70
	22	Judith Ann Hughes	73
	24	James Edward Fitzpatrick	84
August	10	Richard Thomas Chivas Korsgren	67
S	12	Arline M. Nowell	85
	17	Edythe Marion Ellig	93
September	27	Peter J. Morgane	83
_	29	Marguerite R. Kelley	97
October	15	Charles Leslie Wildes, Sr.	68
	21	Neville Wilson	74
	28	Patrick Andrew Slattery	88
November	7	Kyle Christopher Purvis	9
	11	Albert Wakefield Meserve	76
	21	Jennifer A. Willey	31
December	3	Ella Christine Chappell	92
	8	Phila J. Pierce	97
	10	Patricia Ann Scott	63
	21	Cynthia R. Bailey	25

BUDGET BOARD REPORT

The Budget Board is again pleased to submit its report to the citizens of Kennebunk-port. As in previous years, we continue to have an excellent rapport with the Board of Selectmen and excellent communication. Again this year, we will meet with them in joint session as the budget is presented by the Town Manager and department heads. We will listen carefully to the dialogue and reasoning, ask questions, and make notes. We will then meet in a series of meetings, as a separate Board, with the Town Manager and department heads, and review carefully every budget request that has been made. We will then make the Budget Board's recommendations.

As in previous years, the Budget Board will request that the administrative recommendations, the Board of Selectmen's recommendations, and the Budget Board's recommendations be printed in each Article and be reported in the Town Meeting Warrant.

The Budget Board feels that the process continues to be done in keeping with the democratic processes that have long been a custom and tradition of Maine and New England.

The Budget Board expresses it appreciation to all town employees, the department heads, the Town Manager, and the Board of Selectmen for their cooperation, assistance, and dedication to our community.

Leo Martin, Chair	Douglas Dicey	Kathryn Leffler
Grace Adams	Dennis George	Chris Perry
Dan Beard	John Gurski	Michelle Powell
David Betses	David James	Robert Sullivan

CEMETERY COMMITTEE REPORT





Before and after the clean up at the Rhodes-Somers Cemetery.

The evidence of Kennebunkport's patriotism lies in its cemeteries. Soldiers from this town have gone to war as far back as the French and Indian Wars (1756-1763). There are veterans of the American Revolution, War of 1812, Civil War, World War I and II, Korean War and the Vietnam War, buried in Kennebunkport cemeteries. In the Arundel Cemetery alone, there are about 336 veterans. At least 38 other veterans are buried throughout the Town in its 80 or so smaller cemeteries.

Here is a little known fact about the monument in Dock Square. This information is from the Town records from 1909: "At the dedication of the soldiers and sailors monument at Kennebunkport, Monday, May 31, the names of the soldiers who served their country during the Civil War were read together with their time of service and other honorable mention. These names are to be placed in a strong box that will be placed in a receptacle beneath the monument in honor of meritorious service. The list was read at the dedication with the following introduction: Names of men who were natives or residents of the Town of Kennebunkport who volunteered and served with honor on land and sea in the war that preserved the Union, 1861 to 1865, and who were brave and true, in these, the days and hours of our countries greatest peril."

Each year the veterans of the American Legion honor our veterans by putting a flag at their burial site. If you are aware of a veteran's headstone that does not get a flag around Memorial Day, please let us know.

This past year, the Cemetery Committee did major clean up at the Robinson Cemetery and the Rhodes-Somers Cemetery (along with the help of a youth doing community service). Chains were attached to granite posts on cemeteries in the Cole Benson Road area and also to a cemetery down Bufflehead Lane. Trees were removed in several cemeteries. The list of veterans was updated with better descriptions of location.

More tree work needs to be done in the Tristram Perkins Cemetery and the Wildes Cemetery along with whatever the winter and spring winds leave us. The beautiful fence in the School Street Cemetery is undergoing repairs. The remainder of our money will go toward repairing headstones in the Village Cove (North Street) cemetery.

Thanks to all those who care for the cemeteries on their properties and for all of the others who work on our town cemeteries.

Ruth Fernandez,Chair Ann Doe Ann Sanders Lynda Bryan Greg Pargellis Rita Schlegel

CONSERVATION COMMISSION REPORT

The Conservation Commission continued its efforts to educate the public about the importance of maintaining water quality in our coastal towns as well as strengthening its goal of raising awareness on energy efficiency and renewable energy.

Over the last year, the "Lawns for Lobsters" program has continued to grow both in our town and across the state. More and more lawn signs popped up on peoples' lawns. Members of the Conservation Commission continued to attend conferences and meet with other Commissions to help grow the program. To learn more about the program, please visit our webpage under the link "appointed boards" on the Town Website at www.kennebunkportme.gov.

Work continued on our Town's educational renewable energy project of installing a wind turbine at the police station. A comprehensive sound study took place to make sure that all abutters to the project would not be adversely affected from noise produced by the wind turbine. The sound study demonstrated that there would be insignificant sound disturbances at the neighboring homes in almost all scenarios. On the rare occasion that extreme winds occurred, we did learn that the system could be turned down during those periods if a neighbor was being adversely affected. After this satisfactory sound study, we received approval from the Planning Board to install a SkyStream wind turbine on a 60' pole. Requests for proposals have been sent out, and we hope to begin construction in the summer.

Once the wind turbine is in place, we will be working with Kennebunkport Consolidated School to provide lots of educational opportunities in math and science, as well as social responsibility in regards to renewable energy. The students will be able to compare the wind turbine's energy production to that of the solar panels installed on their rooftop at the school. They will see how on some days, solar panels produce more energy than wind turbines; and on others, wind turbines produce more than solar. We will also work to educate the students on the concept that Maine has one of the highest rates of asthma in the country. Doing our part to reduce the amount of energy produced from coal, reduces the amount of particulates in the air, and will help reduce the amount of asthma attacks and deaths as more and more people choose cleaner solutions to producing energy.

During this cold winter, we focused most of our energy researching opportunities for our residents to improve their home energy efficiency and therefore decrease their heating fuel consumption. We read up on the Property Assessed Clean Energy (PACE) program being offered to municipalities by Efficiency Maine and invited Dana Fischer, who is running the program, to come and educate us on the benefits of getting involved.

Basically, PACE is a program that provides a way for people to spend less money heating their homes. A qualified home energy auditor comes to your home and performs a very detailed energy audit. You are then given a list of suggested home energy improvement measures to take, like adding cellulose insulation in your ceiling. Through PACE, you can get a low interest rate loan for up to \$15,000, and for up to 15 years to help you get the work done. One of the main goals of the program is that your monthly savings on fuel costs will be more than your monthly payment on the loan, making it a win-win solution from the beginning. There are a lot more details to share with you as we move along in the process. The Kennebunkport Conservation Commission looks forward to the opportunity to provide workshops and meetings with the public so we can make this program a success here in Kennebunkport.

As we have in the past, a few of our members worked with the Kennebunkport Conservation Trust with the Discovery Days, and the Trust in our Children programs. We also worked with the DMR in their phytoplankton monitoring program.

Sarah Lachance, Chair Deborah Bauman Alice Finnegan

Nancy Kling Lynn Jourdan

Stacy Towne

GOVERNMENT WHARF COMMITTEE REPORT



Government Wharf

The reporting year for 2010 was yet another very quiet one with business as usual. The members got together in the spring to do some much needed maintenance repairs. The moneys used for maintenance is obtained from our annual dues from the members. With aging pilings and structural supports starting to decay below the water line, the Wharf is still in need of all new supports and building. The Wharf revitalization project is still in the works, but slowed due to the lack of full financial funding. We still hope to move forward with the project in the upcoming year.

Once again, we thank you for the support of the commercial fisherman.

Raymond Billings, Chair Jeff Davis Ron Francoeur Dennis H. Goulet

GROWTH PLANNING COMMITTEE REPORT

Since our last report of February 2010, the Growth Planning Committee submitted an addendum to the Comprehensive Plan Land Use chapter "Growth Areas" for the June 2010 referendum. That warrant item passed and was accepted with 1,477 votes in favor and 408 against. The "Transportation" chapter that was submitted in November 2010 passed and was accepted with 908 votes in favor and 299 votes against.

These two warrants contain numerous references to the "character" of the Town. (Not to be confused with the "characters" that live in our community). This character has additional distinction and diversity within the community as defined by zones, districts, neighborhoods and developments. Creating vocabulary that encourage these distinctions and conceive supportive ordinances that protect and guide community vision is the strategy of any Comprehensive Plan. Explaining our past, defining the present, and portraying the future is the true tactical work that the GPC undertakes twice a month. I am very fortunate as chair to have such a dedicated volunteer committee to share this work with, but truly the Town (all of us) is to be congratulated for supporting Werner Gilliam as Town Planner, he is the foundation on which we, the GPC, build our work.

Our current sights are twofold:

Mapping out the identified <u>Publicly-Owned-Facilities</u>, <u>Privately-Owned Facilities Open to the Public</u>, and <u>The Kennebunkport Conservation Trust parcels that are described in the "Recreational and Cultural Resources" chapter using "Google" maps with access at the Kennebunkport Town website.</u>

Revising the "Economics" chapter with current census data.

We have lost our newest member Laurie Petersen to the demands of life and work. She was a very intelligent listener and will be sorely missed. As always, we could use additional members; so if interested, please contact the town offices and ask for Werner. Thanks to you all again for your votes of confidence and your questions about our work.

Jamie Houtz, Chair John Daggett Dan Saunders, Secretary Bob Almeder, Vice-Chair Charles Reid, Sr. Laurie Peterson

1 vacancy

KENNEBUNK RIVER COMMITTEE REPORT

The Committee continues to meet monthly to review all activity relative to the Kennebunk River. The significant event of 2010 was the withdrawal of the Town of Arundel from the group. This will leave Kennebunk and Kennebunkport as the participating towns. Also, members of the committee will be from these two towns, plus two other members to be voted upon by the two member towns.

The 2010 boating season appears to have gone well with no major issues. The Pumpout station was deployed for the full season and was well utilized and of great benefit to boaters. Several dock, wharf, and mooring applications were handled with virtually no significant issues.

The DEP grant money for the pump-out vessel and support was approved and will be received early in 2011.

The existing River Ordinance was updated and approved by both towns. The Committee has developed a "Plan for a Plan" relative to pursuing the permitting and funding to dredge the River. This strategic initiative will be a priority for 2011.

The Harbormaster, Jim Nadeau, continues to provide outstanding support to the Towns, Committee, and its residents.

The Committee recognizes continued support and cooperation from Kennebunk and Kennebunkport.

Joel Beck, Acting Chair

Kennebunk River Committee Members

Kennebunk	Kennebunkport	At Large
-----------	---------------	----------

Peter Hatch Mark Sutton, Secretary Joel Beck, Acting Chair David Parr Richard Woodman Robert Williamson

Peter Donovan

LIGHTING COMMITTEE REPORT

We see our mission as preserving the night sky for residents, visitors and future generations. The old incandescent platter lights create a unique ambience to our area. Yet, there are areas in the Dock Square where tourists and residents feel the lighting is inadequate.

This past year, the Committee started an inventory of all the lights in the Dock Square area including the corridor to the North Street Parking lot. The purpose was to see where lighting was located and where it might be needed. This investigation and solutions shall be our mission in 2011.

Anyone interested in our night environment in town is encouraged to join the Lighting Committee.

Please read our ordinance, available on line, and evaluate your own exterior lighting for compliance. If there are any questions give our Committee a call for assistance.

The Committee was sorry to lose a long-term member Scotty Falconer who has moved out of town. We thank him for his counsel and participation over the years.

James M. Stockman, Chair George Acker Robert Fairbanks Julie Gerrish Marie Henriksen

PARSONS WAY COMMITTEE REPORT

The Parson Way Committee continues to care for Parsons Way. Our mission to maintain the vegetation persists with annual trimming, thus preserving the intent of Henry Parsons that the parcel "...should be kept free for its scenic effect and natural beauty and for the enjoyment of the townspeople and their guests... and should be kept open and clear for the unobstructed view of the ocean..."

The Parsons Way Committee meets periodically as needed to discuss the annual trimming, the possible eradication or control of invasive species and bench installation, maintenance and requests. The Committee also meets periodically with the Conservation Commission to discuss their concerns with invasive species and any new developments to deal with the containment of them. The Committee also meets periodically with our Town Manager, Larry Mead, to discuss any public concerns or developments.

Our newest venture may be the installation of a granite bench that will be engraved repeatedly over time. We envision this bench as a permanent memorial for people to remember loved ones similar to the wooden benches. However, this bench will be a collection of names over time. We are still working out the details with the Town Manager on how this might work. Stay tuned.

Louise Spang, Chair Richard Griffin

PLANNING BOARD REPORT

The Planning Board had another active year in 2010 with no major projects, but a steady stream of residential and commercial applications as well as several proposed changes in the Land Use Ordinance. The Board was very pleased to have Peter Fellenz join us as a new alternate member.

The applications before the Board in 2010 included the following:

PURPOSE OF APPLICATION	NUMBER OF CASES	
PURPOSE OF APPLICATION	2009	2010
Residential building renovation, rebuilding, or landscaping	8	10
Nonresidential additions or change of use	6	14
Piers, ramps, wharves and walkways	5	10
Revision of previously approved subdivision or site plan approvals	5	6
Maintenance dredging (Kennebunk River)	3	
Bank stabilization	1	
Easement creation/driveway installation	1	
Golf course improvements	1	2
Wind turbine		1

The increase in applications for improvements in the Shoreland Zone/Floodplain continued, some presumably prompted by the impending change in FEMA's floodplain maps.

Gordon Ayer, Ken Burford, Leo Famolare, Peter Fellenz, John Hathaway, and Greg Reid all were active contributors to the Board's work during the year. We also wish to especially thank Lisa Harmon in the Code Enforcement Office and Trish Saunders (minutes) for their excellent support during the year. Two thousand eleven will undoubtedly be another busy year for the Board.

David Kling, Chair

RECREATION COMMITTEE REPORT

2010 proved to be both successful and informative.

The winter afforded lots of use of the Park at Crow Hill and the provided skating. This has proven to be a wonderful success. The community had asked for this several years ago and through collaborating with so many we were able to fulfill a desire of the Town's folk with outstanding success. We hope you have taken the opportunity to enjoy our community skate park.

Spring and fall soccer was very well supported by area youth athletes, volunteering parents, and sponsorships from our very supportive business community.

The senior trips were once again well attended. The coach bus trip to Boston to see the Radio City Rockettes was a huge success.

We again had an outstanding Halloween Festival on Temple Street. The sub-committee and volunteers put together a wonderful evening of parading, dancing and neighborly fun. We hope everyone is looking forward to the 2011 festival!

As we have stated before, we are always looking to the future. This year's top achievement was the completion of a Parks and Recreation Needs Assessment. Our community was asked what they would like and how they were willing to achieve it. With over 300 assessments returned, we as a committee have a better understanding of what to focus our efforts on and how we may go about achieving the desired goal.

Thank you to everyone who took the time to fill out the assessment and return it to us. We hope to be able to address your concerns and make this wonderful community of ours just that much better.

We as a Committee would like to publicly acknowledge the dedication and passion of the staff of the Recreation Department. Their efforts on the behalf of our community are truly appreciated by this Committee.

The Recreation Committee would like to give thanks and acknowledgement to our very supportive townspeople, our wonderful volunteers, and to the generous local businesses. Without the trust and support of all of you, we could not provide the programming we believe so much in, both now and in the future. Thank you.

Seth Kenneway, Chair Doug Dicey Dave Johnson Sean Ferrick, secretary Eileen Miller

SEWER ADVISORY COMMITTEE REPORT



Sewer Advisory Committee members: Front-Stephen Couture Back, L-R: Joseph Martin Mead, C. Ripley Emerson, Jr., Bob Convery, Richard Johnson

This past year, the Sewer Advisory Committee met three times with a quorum for two of the meetings.

In December of 2010, the group discussed the proposed budget for 2011. There was a full discussion of containment of costs and adequate funding for the coming year.

Earlier in the year, the Committee inspected the latest plant construction and how the schedule was being met. Expansion is required for new development and improved waste handling.

The sewer department has maintained its reliable operation during the year. Old lines were flushed and internally inspected. The traveling video camera viewed the inside lines along Ocean Avenue.

The Sewer Superintendent is now shared with the Fire Department as its Chief. The department is well organized and doesn't suffer with joint leadership. The employees are well trained and keep the department ready for all situations.

C. Ripley Emerson, Jr., Chair Bob Convery Stephen Couture Richard Jonson Joseph Martin Mead

SHADE TREE COMMITTEE

This year, nature spared our tree canopy from any major ice storms or wind damage, so all of our removals and pruning were only a result of growth, aging or decay. The large maple tree overhanging Dock Square has decayed to the point where it is a potential hazard to the public, and it will be removed early in 2011. Fortunately, it was a good year for our Elm trees with only one loss due to disease. Annually, the Shade Tree Committee plants six to eight new trees in strategically selected locations throughout the Town.

The Shade Tree Committee monitors approximately 1,240 tagged shade and ornamental trees throughout the community. This year, the condition of each tree was updated noting its location, structure, health and vigor. Together with members of the Shade Tree Committee, the Town Arborist, Robert Palmer, evaluated each tree and the resulting data will be entered into the Town's GIS (Geographical Information System) database.

The GIS is a comprehensive database with many municipal uses. The Shade Tree Committee has participated in this program for several years. In 2011, the Shade Tree Committee will be applying for a grant that will dramatically enhance our use of this software program.

Arbor Day was celebrated locally at Consolidated School on May 21. The students prepared a special program for the day; the Tree Warden, Rick Griffin, spoke and then the Committee displayed the new Tree City USA flag commemorating our 33rd year. Retiring school Principal Kathy Pence was surprised with a lovely "Susan Magnolia" that was later planted in her honor to thank her for her 25 years of service to Consolidated School.

A new *Tree City* brochure is in the planning as is a republication of the bookmarks with local tree information. The Kennebunkport Shade Tree Committee looks forward to installing the "34 years" banner on our two Tree City USA signs next spring.

Joanne Gamble, Chair Ron Hanby Suzanne Stohlman

Steve Doe Ki Leffler Rick Griffin, Tree Warden

SHELLFISH CONSERVATION COMMITTEE REPORT

During 2010, the occurrences of Red Tide and flood closures were much less than previous years, so that the softshell clam harvest was greater for our commercial diggers.

License sales remained steady, i.e. 100 residential recreational, 20 nonresident recreational, 71 daily recreational for residents and nonresidents, 10 resident commercial, and 2 nonresident commercial.

Harvest limits remained at one peck (12.5 lbs.) for recreational diggers per day, and 50 lbs. per day for commercial diggers, except for an increase to 100 pounds per day at Back Cove for the months of September, October, and November as recommended by the Department of Marine Resources' biologist in order to increase flats turnover and promote growth. Also, acting upon the advice of the DMR biologist, we closed the Cape Porpoise High Flats during December, January, and February in order to protect the unusually large number of juvenile clams from being frozen by digging.

Since the number of commercial license applicants has remained fairly steady over the past three years at a lower number than we had anticipated when we began offering commercial licenses, we decided to cap the number conservatively at 12.

Looking ahead, we believe that we have a good future for our flats and opportunity for our diggers.

David Conway, Clam Warden Ross Anderson J. Steven Kingston Chris Nunan

Norman Nunan, Sr. Eric Wildes Charles Zeiner

SIDEWALK COMMITTEE REPORT

I would first of all like to thank Joe Bruni for his valuable participation in our sidewalk meetings over the past years. We wish you well Joe, and want you to know that you will be missed.

This past year the sidewalk-bicycle path along Route 9 was built to extend all the way from Bailey Court to Bradbury's Market. In Goose Rocks, the left side shoulder on Dyke Road to the Kings Highway was also completed, as was a strip of sidewalk across from Nunan's Lobster Hut in Cape Porpoise that was in disrepair.

There are several projects in the works for the future, but for 2011, we want to complete the following three projects:

- 1. On Ocean Avenue from Union Square to Green Street, the existing sidewalk is narrow in places and in disrepair. This is a heavily traveled area especially in the summer when there are a series of craft shows on the Village Green. A new sidewalk will be constructed with curbing where needed, hopefully before summer.
- 2. In Dock Square, there are steps leading from Mountain Tops T-Shirts down to a hardtop walkway that extends across the entrance to the Honor Parking area. From there, pedestrians have nowhere to go but out into the busy street. A new sidewalk will allow them to continue safely around the corner to a crosswalk which will lead to steps heading back up Union Street and perhaps a stop for an ice cream cone.

3. In Cape Porpoise on Pier Road, the existing sidewalk from the Wayfarer extending down to the head of the Cove narrows to a crosswalk, presenting a safety issue because of the sharp curve. This part of the sidewalk will be removed and grassed over. In its place, a new sidewalk with granite curbing will be built on the opposite side of the street, extending from the head of the cove around the curve to the driveway before the Wright Gallery where a crosswalk will be placed.

Thanks for your support in helping keep our beautiful town looking good and safe for everyone.

Tony Viehmann, Chair Joseph Bruni, Chief of Police Ralph Clement

John Hirst, Highway Superintendent Barbara Winterson

SOLID WASTE COMMITTEE REPORT

If solid waste is an economic indicator, then things are looking up in Kennebunkport. Our waste to be burned at MERC increased 302 tons! Yes, tons—which is a 13% increase over 2009. The weather was better, so we had more tourists and more of everything that goes along with more people in our area.

Our recycling, however, was less—only 296 tons—31%!!! less than 2009. We must do better. With all items mixed recycling, it is not that difficult for all of us to participate. With our new governor proposing to stop the bottle deposit program, we could see a dramatic upswing in the waste we take to MERC. Remember, solid waste disposal is the third largest item in our budget and is one area we can change by changing our habits. To borrow from Tony Payne in the Portland Press Herald, "What do you think, and what are you going to do about it?"

Saturday summer pick up at Goose Rocks continues and is still much appreciated by all. Unfortunately, homeowners are still taking their lobster dinner waste, etc. to the bins by the beach, and the two at each entrance are overflowing regularly. Another area we could improve on. Any ideas out there?

The shared hazardous waste pick up at Sea Road in the fall is still available for our citizens to dispose of old paint, chemicals, and the like.

Remember, all Kennebunkport citizens may take recycling and yard waste to the Sea Road station at no cost. You would still need to pay to dispose of other items like computers, TV's, furniture, etc. They do not accept any garbage.

Again, a big "thank you" to Oceanside Rubbish for all their good service. We appreciate their coming no matter the weather or congestion. Good job!

Ki Leffler, Chair Rip Emerson, Vice-Chair

ZONING BOARD OF APPEALS REPORT

The Zoning Board of Appeals (ZBA) is made up of members of the Town who consider three types of applications: Administrative Appeals, Variances, and Conditional Uses.

Administrative Appeals come from someone who is appealing a decision of the Town Code Enforcement Office in regards to some land use proposal. A Variance to the ordinance's regulations can be granted for lot size, lot width, lot frontage, lot coverage, building height, and lot line setbacks. However, certain conditions must apply in order to be approved for any of these. The possible Conditional Uses that may be granted, which vary from zone to zone, are Animal Husbandry, Home Occupation, Child Care, Hand Crafts, and Roomers. These also require certain conditions.

The members of the ZBA are Mark Messer, chair; Beth Maloney; Herb Cohen; Janet DesChenes; Chris Perry; Thomas Shore and Richard Smith. The meetings are the second and fourth Monday of the week, as needed. In 2010, there was only one application that was presented to the board.

Mark Messer, Chair

ARUNDEL CEMETERY CORPORATION REPORT

2010 was another active year for the Arundel Cemetery.

On February 25, 2010, there was a huge storm that damaged some of the largest trees in the cemetery. One in particular broke off at its base. Luckily, when it fell, it did not hit any monuments. Several other trees had to be topped in an effort to save them. Later in the year, these trees were removed because they were failing to respond to treatment. In late summer, we had to remove four more trees due to their deteriorating condition.

Care of our old trees is a constant problem. The rock maples were planted by the road in 1909, and several of them had to be removed or trimmed. In 1934, 30 spruce trees were planted. These trees are an integral part of the beauty and sense of peace at the cemetery. Over the years, we have fought to keep them healthy by fertilizing, trimming and removing those that are a threat to monuments on gravesites. Each year, an arborist meets with the Board to discuss the condition of the trees and select any that should be removed due to their unhealthy condition.

This year, two lot owners made gifts of flowering trees to the cemetery in memory of their husbands. These trees were planted in the fall in Sections 25 and 28. At that time, the Board also established a policy regarding gifts of trees.

The Clerk's Office recorded deeds for four new lots sold. There were 39 burials and 1 disinterment in the past year. Of the burials, 19 were full and 20 were cremations making cremations 51 percent of the total.

Reverend Robert Howes resigned from the Board in October. He has been a vital member of the Board since 2002. His insight and wisdom will be greatly missed.

The Board will elect a new member at the Annual Meeting in January. Dorset Norby has been nominated for that position.

As in the past, we wish to thank the Town of Kennebunkport for its continued support in our efforts to care for the graves of our veterans. We also wish to thank the American Legion for putting the flags on the veterans' graves for Memorial Day.

Lois Badger, Secretary

Officers Directors
Cecil Benson, Jr., President Rev. Patricia Adams
Ben Nest, Vice-President Robert Badger

Lois Badger, Secretary
Daan Troost, Treasurer
Linda Littell, Clerk
Lillian Bartlett
Virginia Bradbu
Ellsworth Bridg

Linda Littell, Clerk Ellsworth Bridges, Jr. Wilbur Cluff, Sexton

Robert Badger Rev. Robert Howes
Lillian Bartlett William Wildes
Virginia Bradbury Kris Woodman

John Cluff

Stanley Fifield, Superintendent

KENNEBUNK, KENNEBUNKPORT AND WELLS WATER DISTRICT REPORT

The Kennebunk, Kennebunkport and Wells Water District is a quasi-municipal public water utility that was established in 1921 by an act of the Maine State Legislature. The District serves an area that encompasses the Towns of Kennebunk, Kennebunkport, Wells, Ogunquit, Arundel and small portions of Biddeford and York. The area includes a population which varies seasonally from about 30,000 to over 100,000. It is directed by a four-member Board of Trustees, one each elected from the Towns of Kennebunk, Kennebunkport, Wells and Ogunquit.

For the Water District, 2010 was, from a financial perspective, a very good year. Compared with the prior year, 2010 saw a 14 percent rebound in water production, a \$500,000 increase in revenues, and a significant reduction in operating costs. All of this contributed to a projected positive net income for 2010 of about \$367,000 as compared to a net loss of \$108,971 for 2009. The 5 percent water rate increase that went into effect on April 7, 2010, contributed approximately \$200,000 to the increase in revenues. The remainder was due to increased water usage.

Is spite of a somewhat sluggish economy, the District experienced modest growth (143 new accounts, as compared to only 74 in 2009), resulting in a customer growth rate of slightly over 1 percent, as compared with the typical 1½ to 2 percent growth rate prior to 2009.

Operating costs were reduced by a variety of factors, including several previously reported cost-cutting measures that were implemented in 2009, an unexpected drop in the cost of water treatment chemicals, and the District's award of a \$391,000 grant and a \$1.636 million, 0 percent bond package for a 2-1/2 mile water replacement project in Goose Rocks Beach in Kennebunkport. This District-designed and installed project allowed a large amount of District labor and equipment to be charged to this "capital" account, which is financed by the 0 percent long-term bond, thereby reducing operating costs. Another significant cost reduction was realized during 2010; through attrition and cross-training between departments, one additional full-time position was eliminated, saving over \$60,000 in wages and benefits.

Although 2010 was an overall wetter year than was 2009, the 65" of precipitation was distributed quite differently than it was in 2009, resulting in a relatively dry and beautiful summer, improving tourism and overall water usage. As a result, the total annual water production of 1.008 billion gallons was 14 percent more than the 881 million gallons produced during 2009, which had been the lowest water production year since 1995. The District's recently (2007) developed groundwater sources were once again instrumental in helping the District meet water demands without the need for purchasing water from neighboring utilities, producing 41 percent of all of the District's water supply for 2010 while reducing chemical costs by nearly \$60,000. As previously reported, due to the many financial, operational and water quality benefits relating to the use of groundwater, the District is developing an additional high-quality, high yield groundwater supply in the Alewive area of Kennebunk.

During 2010, the well site, which is located off Kimball Lane, was approved by Maine's Drinking Water Program for use as a public drinking water supply. In order for it to be placed in service, water main extensions along Alewive Road and Kimball Lane will be installed. The first extension along Alewive Road is already scheduled for construction in 2011. Once the new well is placed into service, which should occur by 2013, it is expected to produce 40 percent of the District's water needs. At that point, approximately 80 percent of the District's total water supply will be from groundwater, with the remaining 20 percent coming from Branch Brook.

The District is proud to have been honored with two prestigious awards in 2010. One from the American Water Works Association was for the New England Region annual Safety Award. This was given in recognition of the District's excellent safety record and its achievement of being awarded by Maine's Department of Labor and Bureau of Labor Standards the SHAPE award in 2009. This award, whose acronym stands for "Safety and Health Award for Public (Sector) Employers," is to recognize employers that strive to provide a "safe and healthful" workplace for its employees. The District is one of only two water utilities in Maine to have ever been given this recognition. The second award, from the New England Water Works Association, was their annual Exemplary Source Water Protection award. It recognizes the District's longstanding leadership, commitment and cooperative efforts with numerous stakeholders to preserve and protect the land and water resources of the Branch Brook aquifer.

The following is a partial list of distribution projects funded and installed by the District during 2010. These projects typically relate to our goal of optimizing water quality, enhancing fire suppression capabilities and improving system reliability by replacing outdated and substandard facilities with an eye toward accommodating anticipated growth.

Storer Street, Kennebunk: Replaced 220 feet of old 10-inch cast iron water main with a 12-inch ductile iron main. (Relocation of the water main due to a Sewer District project.)

Marshall Point Road and Skipper Joe's Point Road Kennebunkport: Replaced 2100 feet of old 10-inch cast iron main with 16" polyethylene (HDPE) and 16" ductile iron main. (Water quality, system reliability and fire suppression improvement.)

King's Highway and Sand Point Road, Goose Rocks Beach, Kennebunkport: Replaced 10,400 feet of old 10-inch cast iron main with 16-inch ductile Iron main. (Water quality, system reliability and fire suppression improvement.)

<u>Turbat's Creek Road, Kennebunkport:</u> Replaced 1250 feet of old 8-inch cast iron main with an 8-inch PVC main. (Water quality and fire suppression improvement.)

<u>South Street, Kennebunkport:</u> Replaced 350 feet of old 2-inch galvanized steel main with a 3-inch HDPE main. (System reliability and in conjunction with a Town of Kennebunkport street project.)

Ogunquit Tank Access Road near South Street, Ogunquit: Installed 400 feet of 16-inch ductile iron main. (Performed in conjunction with a relocation of the Ogunquit Heights Booster Station, improving system reliability and efficiency.).

In addition to the above projects, individuals and developers funded numerous water main extensions totaling over 3,000 feet in length.

During 2010, the District undertook significant changes to its water treatment process. As a result of its ongoing migration toward groundwater as a primary source of supply, several chemical changes were necessary. Due mostly to the higher mineral content of groundwater, the water treatment regimens for both corrosion control and disinfection were changed. The specific changes and their ramifications are discussed in detail in the District's Winter 2011 issue of *What's on Tap* and on the District's website, www.kkw.org.

Drinking water quality remains a top priority. We are pleased to report that in addition to making significant water quality improvements with our unique blending of groundwater and surface water, all State and Federal water quality standards were met during 2010. By maintaining a dedicated, well-trained staff and continually upgrading our process equipment and control systems, we continually strive to assure the highest degree of reliability in the quality of drinking water for our customers.

The Trustees of the District appreciate the continuing effort and dedication of their employees, as well as the support and cooperation of their customers, area contractors and State and local municipal officials.

Thomas P. Oliver, President Robert A. Emmons, Vice President Richard H. Littlefield, Trustee James E. Burrows, Trustee Normand R. Labbe, Superintendent Scott J. Minor, Assistant Superintendent Wayne A. Brockway, Treasurer

KENNEBUNKPORT CONSERVATION TRUST REPORT

"The Kennebunkport Conservation Trust (KCT) is dedicated to preserving land in conservation for use by all people of current and future generations and to provide preservation and maintenance of properties that reflect on the heritage of Kennebunkport."

2010 was a year in which the mission statement of the Kennebunkport Conservation Trust was well served, for in no previous year has so much been done in so many different areas to fulfill its objectives. The underlying foundation of the KCT is land protection, and a limited and well defined list has been created to accomplish the Trust's goals. Most of these properties serve to connect or enhance existing holdings. Last year saw five of these pieces protected. A bargain sale purchase of a piece of land owned by Scott and Kate Eaton, bordering Tyler Brook on the ocean side of the Mills Road, protected a beautiful view shed. Across the street, the Trust made another bargain sale purchase of a 13.5 acre lot owned by Don and Luverne Preble Tinkham which has frontage on the Batson River. Together, these properties will help to maintain the appearance of

the Mills Road between Cape Porpoise and Goose Rocks Beach. In the central woods just above Cape Porpoise square, the Trust purchased the 31 acre Lynch property. It connects to our Tyler Brook holdings and will provide a wonderful space for wildlife habitat and passive recreation. At the head of our Jim and Agnes Steele trail is the 25.8 acres King property. This property was purchased for \$100,000 during the year, and contained enough valuable habitat to receive a \$75,000 state protection grant. At the end of the year, the Trust was delighted to receive a 14.6 acre piece of land near Mast Cove, the very generous gift of David and Lisanne James. This wooded parcel located between School Street and North Street not only helps to protect the look and feel of the downtown section of Kennebunkport, it also offers the opportunity to create a learning trail between the Consolidated School and our Grist Mill property. It is a wonderful piece of protection of our community for which we are very grateful!

For those holdings that reflect the heritage of our community, the Trust has taken the position that we should bring and maintain them to the period of their greatest historic significance. On that basis, after years of diligent work led by Scott Dombrowski and Mike Weston, the Trust finally completed the permitting process to bring Goat Island back to the look of the mid 1950s. This coming summer, the walkway between the house and tower will be rebuilt, as will the bell tower and a small fuel shed. The construction will not only give the island back its distinctive look, it will also allow for the full historic interpretation of the lighthouse and the role it played, and continues to play, in our town's history. Come spring, we will encourage everyone to follow the work taking place, as well as the beauty of the island and its surroundings, from our new webcam. It will be found on our webpage: kporttrust.org.

During the year, Steve Simcock was hired as a project manager to oversee all that is taking place on our Grist Mill property. He helped lead the effort to obtain the permits necessary to revitalize the Clem Clark boathouse. Electricity will be brought back to the building, seasonal private bathrooms installed and new pilings added with the intent of making this piece of our maritime history able to last another 100 years and more. In fulfillment of our pledge to use this property for passive access to the Kennebunk River, a ramp and float were installed to allow for the launching of kayaks and canoes. It has been very well received by all who have seen or used it. And in keeping with our pledge to bring our properties to their highest and best use, we are exploring the possibility of bringing back the tidal grist mill that once was a focal point of the community. Were it recreated, it would be one of only two remaining tidal mills in America and would add both beauty and historic significance to the Town and property. It could also play a significant role in our "Trust in our Children" program. Private funding has been provided for both the mills construction and endowment, allowing membership contributions to remain going to our primary land protection efforts.

The highest and best use of most of our land involves leaving it just the way it is. In some areas, trails are highly desirable and a great deal of work was done in 2010 to enhance our trail network. With the addition of so many other properties, it was voted to rename our town forest holdings to the Edwin L. Smith Preserve and a large stone sign was created and placed at the beginning of the trail system. Mr. Smith, Agnes Steele's grandfather, was the first to start to consolidate the land in that part of town.

Bill Case, Bud Danis, Brandon Gillard, Chris Smith worked tirelessly with other volunteers and by the year's end over 10 miles of trails had been created there including very attractive walkways over wet areas. David Jourdan used his GPS experience to map not only these trails but also those located at Tyler Brook and the Emmons Preserve. The use and enjoyment of the property has increased dramatically.

In order to extend the trails on the Emmons Preserve to our holdings across the Batson, Keith Fletcher put together a grant proposal to the state to fund a walking bridge across the river at its narrowest point off of the Mark and Gail Roller Trail. The effort was successful, all the permitting completed, and the bridge will be put in place this year.

Maintenance of all of our properties was accomplished by our exceptional volunteers. Bob Osthues did a great job mowing the lawn of the Emmons Preserve while David James took care of the Grist Mill property. Work was done on most of our holdings. Upgrades were made to our barn, tractor, lawnmowers and other equipment. Scott Dombrowski oversaw volunteers who went out to Goat Island every other Wednesday to accomplish specific tasks. More visitors than ever before found their way there and all were warmly greeted. Adam Kyasky and Kyle Dimock helped to keep the lawns mowed, the docks and floats repaired in addition to the countless other requirements of the island. Bob Haskell and the Island Stewards did another great job watching over the islands. Brown Tail Moths were again a challenge, but on March 16, Bob was successful in bringing 25 forest entomologists from around the northeast (Quebec to Pennsylvania) to Vaughn's Island to examine and discuss our problem. Hopefully, a solution can be found. The Trust also worked with state wildlife experts this year and used Stage Island as a place to try and bring back the threatened New England Cottontails.

The Trust's investment committee worked diligently to keep our portfolio safe but growing, and figured out the best ways to finance projects. The Trust's Capital Campaign Committee was formed and met often to finish off the capital campaign which would allow the organization to continue its active role within Kennebunkport, having years of accomplishments and activity like this one. Timber Point, the land that defines the eastern side of Goose Rocks Beach, as well as our other future protection efforts, is also an integral part of the capital campaign.

Archaeological work was done on Goat Island as part of our permitting process. There, it was discovered that the original stone house was actually located about 10 feet east of today's structure. Work was also done at the Grist Mill. This year, a phase two dig will be completed there. And some days were devoted to digs on the islands as we continue to search for our past. Finds there included many remnants of our earliest ancestors.

Our programs continued to run and be enjoyed by many. Our "Trust in our Children" partnership with the Consolidated School brought spring and fall field trips to our properties and tied in the experiences to the science, math and history curriculums. In order to improve and better coordinate the various activities, Leia Lowery was hired on a stipend basis to work with volunteers and establish schedules and agendas. She

will also oversee our "Discovery Days" summer activities which also took place last year, seeking to find those areas that "spark" our children's curiosity and interests and lead them to greater learning and fulfillment.

The Trust headquarters was used extensively in 2010 by a number of organizations. The University of New England, Kennebunk High School, the Animal Shelter, Equest, Save Our Beach and many others used the building for meetings, retreats, fundraisers, appreciation nights or other worthwhile functions. The Chamber of Commerce held a fundraiser for Haiti. Abigail Ackley raised money for relief work in Africa. Nathan Poore organized a ride to fund Autism research. The Trust charges no fee for the use of the building to those whose work helps our community or those in it.

The KCT made many organizational improvements in 2010 as well. Mike Weston continued to improve our accounting. Our fundraising software was upgraded to a Giftworks program. Chris Smith created a Facebook page for the organization to improve upon our outreach and communication. Our e-mail list grew to over 750 and our beautiful photos and thoughts of the week continued to be sent out each Friday. An advisory committee was established to help advise the executive director and talk through ideas and issues. Ed Hutchins was added to the Board of Directors and brings with him a lifetime of knowledge and a long family history regarding the community. Because of their many contributions, Chris Smith and Brandon Gillard were added to our Board of Trustees. And, most of all, Lisa Lassey was hired from a large pool of candidates to be the Trust's new Assistant Director. She brings to the Trust many needed skills and has already moved the organization forward in its efficiency, quality, number of newsletters and ability to seek out funding.

A number of successful events were held during the course of the year. Twelfth Night had a large and appreciative audience celebrating Kennebunkport's, until that night, unknown connection to ancient Rome. David Mallett's concert was enjoyed by all who filled Atlantic Hall. Jennifer and John Comeau and their band performed a wonderful benefit concert at the Trust in June. The Colony Hotel hosted a July, Sunday afternoon concert by Top Hatz in their ballroom which was great fun. The Phillip H. Matthews Memorial Lobster bake was another great success with the largest crowd ever, free t-shirts, a wonderful meal provided by Ed Bull, Mark and Giselle Nadeau, Dick Ackley, Paul Carr, Port Lobster, Langsford Road Lobster, Bob O'Reilly, Allen Daggett and many other local lobstermen. Music by Billy Billy, Straight Lace and the James Montgomery Blues Band kept everyone happy and dancing. And the day ended with spectacular fireworks donated by Steve Pelkey and Atlas Fireworks in honor of Phil. What a day! The Flotilla of Friends filled the shore of Goat Island with colorful Kayaks on Labor Day. Brian Prichard brought color and style to our streets with his antique car rally. The Nonantum held a breakfast buffet to benefit the Trust in October. Also in October, the Trust united with the Heartwood College of Art for its annual Trust in Art auction where renowned local artists painted scenes from Trust properties and auctioned them off. The artwork was some of the best yet and the evening was successful for all. Keep an eye open for this year's auction where the theme will be Goat Island.

The 2010 Volunteer of the Year award went to two individuals. David Jourdan was one recipient. He has done countless tasks for the KCT. He has walked each of the trails with his GPS, created maps, printed and distributed them. He has solved our computer questions and helped to install our new programs. He has worked on trails, taken photographs, assisted with programs and much more, including stepping forward to be our next treasurer. For years now, Charlie Wright has been in charge of our webcam on Goat Island. Every day he has focused the camera on the best scene available, sunrises, sunsets, high surf, ships going by, animals, visitors, whatever came into his artistic eye. He has also helped with such activities as Trust in Art, auctions, the website or anything else that we asked of him. For years of service to the Trust and community, our thanks and appreciation go out to Dave and Charlie as the representatives of the many who faithfully serve.

During the year, memorial contributions were received in loving memory of: Mary Pierce, Reverand Ward Gamble, Priscilla Berry, Paul Emmons, John Pinel, Henry Griffin, Helen Murray, Harold Guy Boyce, Gloria Hall and Harry Hall III, Ellen Garrity, Dr. Charles McCullough, Dorset and Llaney Norby, Donald Tompkins and Barbara Barner. Contributions were also received in honor of: Sasha Wentworth and Uriah Moon Simonsic, Robert and Linda Rice, Reenie Perlmutter's retirement, Pixie and Bob Lown, P. Roland and Beatrice Whitworth, Herber and Maxine Weintraub's 50th wedding anniversary, Dick Mason, Jack Calcutt, Joan Junker, Hildy and Don Aldrich, Deborah Marathon, Alba Mangone, Catherine O'Brien, and Bill Forrest's birthday. As always, we are very grateful for the support that has been given us. It is only by all of us working together, supporting a common cause in this special place, that such great victories have been won. That's what a community is all about. That's what we're all about, and we hope that you will continue with us as we carry on with our efforts to forever protect the beauty and character of Kennebunkport. Your membership is key. Together we can make a difference. Together we can do great things.

Tom Bradbury, Executive Director

KENNEBUNKPORT EMERGENCY MEDICAL SERVICES, INC. (KEMS)



KNOW THE SIGNS OF HEART ATTACK.

DON'T MISS A BEAT. Heart Attack Warning Signs

- Pain or discomfort in the jaw,neck or back.
- Feeling weak, lightheaded, or faint.
- Chest pain or discomfort.
- Pain or discomfort in arms or shoulders.
- Shortness of breath.

*Women often report symptoms of discomfort rather than pain.

At the first sign of heart attack,

Call 911 Immediately!

Don't miss a beat!

FACE STROKE BEFORE IT FACES YOU

Stroke Warning Signs

Knowing the signs of a stroke can help you or someone you know get quick treatment. Warning signs of stroke usually appear very suddenly and there is often more than one.

Warning signs include:

- Numbness in the face, arm or leg.
- Slurred speech.
- Blurred vision.
- Dizziness or loss of vision.
- Severe headache.

At the first sign of stroke,

Call 911 Immediately!

Time lost is brain lost!

In 2010 Kennebunkport and KEMS received recognition as a "Heartsafe Community" from the Maine Cardiovascular Health Program and Maine Emergency Medical Services.

Kennebunkport Emergency Medical Services is a private, nonprofit, volunteer agency that provides emergency medical care to the people of Kennebunkport. We provide mutual aid to surrounding communities such as Kennebunk, Arundel, and Biddeford, as well as receive aid from the same communities when needed.

We have over 50 trained responders dedicated to providing excellent care to our community. These are your neighbors, coworkers or perhaps family members who dedicate hundreds of hours every year to ongoing training and responding to calls. Even with these dedicated members on the roster, we still need additional volunteers. No experience is needed, just a willingness to help and some free time. If you are interested in helping us help the community, contact any KEMS member, call our office phone 967-9704, or send an email to kemsa1@roadrunner.com for more information.

2010 was a busy year for KEMS. We responded to 375 calls for assistance, as well as developed specifications for a new ambulance. This new vehicle will be delivered this spring and will have more space for lifesaving equipment as well as an improved design to increase the efficiency of our crews.

In the past year, Kennebunkport also became a "Heartsafe Community" thanks to the hard work of our administrator Matt Leach. This designation is granted by the Maine Cardiovascular Health Program and Maine Emergency Medical Services which recognizes training, education, response capability and other key indicators in the treatment of sudden cardiac arrest, heart attack, and stroke.

Some of our goals going forward in 2011 will be an increased emphasis on CPR training for the community. Education and awareness of the warning signs, and the importance of calling 911 immediately are key elements of the Heartsafe designation. Please review the warning signs of a heart attack or stroke at the top of the page. If you, a family member or friend notice these signs, call 911 immediately. Time is critical. The life saving procedures we can provide have the most benefit when given early. If you have not taken a CPR class yet, why not enroll? If it's been some time since you took a class, a refresher is a great idea. Citizen CPR is a key link in the chain of survival. While our responders are highly trained, ordinary citizens are often the first people at the scene of an emergency. Their actions and the CPR they perform can make a difference in the patient's outcome.

I am proud to have been appointed Chief of Operations for KEMS, and I will continue to work hard to provide the best care possible to the people of Kennebunkport. I would also like to thank Sue Stedman for her service as Chief over the past year. She continues as an active volunteer as she has been for many years. Thank you Sue!

I want to personally thank each and every KEMS volunteer for their selfless dedication to our organization. Without their time commitment, none of this would be possible. Special thanks also to the Fire Department members, Police Officers and Dispatchers. Working together, we can provide the best emergency response for Kennebunkport.

Below is a list of our members. Take note of the designation after their name. It represents many hours of initial classroom and "Field Clinical" hours along with continuous training to achieve and maintain their certification. Most of our members also go above and beyond the requirements with many hours of additional training every year. We also currently have two members enrolled in an EMT-Intermediate class which will allow them to provide care and procedures above and beyond the EMT level.

Finally, remember to dial 911 at the first sign of an emergency. In particular, review the warning signs of a heart attack or stroke and consider enrolling in a CPR class. Contact our office for more information. Working together we can make Kennebunkport a safer place.

Mike Drew, Chief of Operations

KEMS CREW MEMBERS

Maxwell Adomaitis Adam Andrews Jess Arbisi Mike Baker Megyn Beyer James Boomhower Joe Carroll Justin Cooper Marc Cote Adam Cutler Matt Cyr David Doubleday Mike Drew Marisa Dzioba Anne Laflamme	Intermediate Driver Intermediate EMT EMT Paramedic Paramedic Paramedic EMT EMT EMT EMT EMT EMT EMT Intermediate	Jordan Faloon Elizabeth Fisher Aaron Fullerton Kyle Gagne Debbie Gagnon George Gagnon Paul Gauvin John Gilboy Shane Griffith Josh Grzyb Chip Howarth KJ Hurtubise Barry Jones Shawn LaBrecque Ted Petersen	EMT EMT EMT Paramedic EMT Driver Intermediate Paramedic EMT Intermediate Paramedic Intermediate Paramedic Intermediate Intermediate Intermediate Driver Driver
Brian Langerman	Paramedic	Matt Smith	EMT
Matt Leach	Paramedic	Brandon Solari	EMT
Dan Limmer	Paramedic	Lori Solari	EMT
Sarah Lurvey	Intermediate	Chris St.Onge	Driver
Corie McCarthy	Paramedic	Dick Stedman	EMT
Craig McCord	EMT	Sue Stedman	EMT
Martin Mead	EMT	Brian Strack	Driver
Henry Mobley	Driver	Shawn Sullivan	Paramedic
Beth Molina	Paramedic	Clara Troegner	EMT
Jay Mudge	Intermediate	Caroline Tuttle	EMT
Tom Muse Sonja Nielsen Jessica Partlow	Driver EMT EMT	Chris Welch Rick Wolf	Driver EMT

KEMS BOARD OF DIRECTORS

Chip Howarth	President	Anne Laflamme	Director
Torry Didonato	VicePresident	Karen Schlegel	Director
John Phillips	Treasurer	John Spita	Director
Jim Burrows	Secretary	Matthew Lanigan	Selectmen's Rep.
Mike Drew	Chief of Ops.	Dick Stedman	KEMS Crew Rep.
Andrea Brown, MD	Director		

CAPE PORPOISE LIBRARY REPORT

Library Hours and Services

Tuesday, Thursday 1:00—4:00 p.m.
Friday, Saturday 9:00 a.m.—noon
Computer Internet/Email
Wireless Accessibility
(207) 967-5668
cplibrary@cape-porpoise.lib.me.us

Cape Porpoise Library had a busy year in 2010. We continue to develop books on CD and DVD movie collections. Of course, we provide the latest fiction and nonfiction bestsellers and accept ordering suggestions. Our "Mostly Maine" section includes an interesting history of Cape Porpoise which new local homeowners find fascinating. During the summer months, the Internet was very busy with usage by visitors and waitresses at a local eatery.

We are so appreciative of the many books that were donated for our successful Annual Book Sale which was held on July 31. We also appreciate the time and effort of the many volunteers who helped with this major yearly fundraiser. Again, after the sale, the librarian of the York County jail took away several boxes of appropriate unsold books for the inmates. We collect donated books year-round for the ongoing book sale section at the library.

Many longtime residents of Cape Porpoise regard the library as a central element of their community and feel so strongly about its services that in the past year alone, monetary donations to the library have been received in memory of two members of the community who had passed away.

The generous support of the townspeople of Kennebunkport, through their repeated inclusion of a sum in the annual town budget, provides both necessary funding for a major share of the library's operating expenses and evidence that the library is widely appreciated as a valued part of the community services. Many Cape Porpoise residents and even a few visitors have further demonstrated their love and appreciation of the Cape Porpoise Library by their unsolicited private donations.

Please visit our special library in Atlantic Hall at Cape Porpoise Square. It's a fun place for chatting with friends and discussing favorite books in a warm and comfortable atmosphere. We always have a jigsaw puzzle laid out on the table for all to enjoy. On Tuesdays, there is a large quilting group gathered in Atlantic Hall directly behind the library. The ladies are a huge part of our library and come in for books or to make copies of quilting patterns.

Once more, we are grateful to the voters of Kennebunkport for their continued generosity and to the Board of Trustees of Atlantic Hall for their support.

Sue Perkins, Library Director

LOUIS T. GRAVES MEMORIAL PUBLIC LIBRARY REPORT

Greetings from the Graves Library.

2010 was filled with a variety of programs, events, some milestones, and a few quiet moments. It was another year of providing great service to the wonderful people of Kennebunkport—a community we never take for granted. We hope we had what you were looking for each time you came through the doors at 18 Maine Street. Maybe you checked out the new James Patterson novel, an Oscar-nominated DVD, printed off a magazine article for school, borrowed a book on CD to listen to in your car or studio, or found a quiet space to sit and work on a project or glance at local newspapers.

We sustained our number of circulated items (67,933—missing last year's total by 57!) Our overall registrants went down by 56, but that was due to better recordkeeping of patrons who moved or passed away. It was not because we did not sign up a large volume of new users and visitors. We offered 209 programs with a total of 3,508 attendees. A few of these programs offered were:

People: Harvey Reid, Captain John, Tony Viehmann, Anita Silvey, Dave Jourdan, Ann Beattie, Gerry Boyle, Lily King, Scott Magoon, Nanci Boutet, Diane Kordas, and Dr. Seuss.

<u>Programs</u>: Center for Wildlife, Tax Help, Live Theater during Celtic Night, a bimonthly Knitting Circle, Book Bingo, National Gaming Day and Games for Teens, Summer Reading, Girl Scouts and Tiger Scouts, Storytime, Community Service for Kids, Holiday Stories, a Pirate Party, Shipwrecks of the Kennebunks, a Book Trailer Contest, Lunch and Learn Lectures, the Creation of an Alphabet Book with Mrs. Cmaylo's Kindergarteners, and lots of Poetry.

We finished off the year strong with over 4,550 hours of recorded volunteer time. This is unheard of in most public libraries. I would like to thank Lois Badger, Kitty Bassett, Jan Brennan, Carol Bowes, Miriam Clasby, Huddy Cohen, Joan Dawson, Judy Drinon, Carol Ellis, Mette Eglington, Ruth Fernandez, Deborah Gelardi, Gretchen Graham, Fran, Norman, and Nancy Hayes, Nancy Kling, Louise Kralich, Toni Kraus, Judy Merrill, Harriet Mill, Madge Phillips, Vivi Schubert, Xandra Sharron, Cleo Siderides, Anita and Ben Stephens, Suzanne Stohlman, Linda Wade, Bob and Linda Wall, Hal and Barbara Worthley. There were also many junior volunteers who read shelves and helped with various community projects. They were Lucas Brown, Zeke Wilson, Ben Dubay, Susan-Caitlan Seavey, Tom Henry Reagan, Sidney Brown, Parker Fairfield, Gabe Wilson, Oliver Wainman, Tia Stockwell, and William O'Neil.

I would like to extend a very special thanks to our staff: Kay Beote, Jean Bailey, Jen Raymond, Lisanne James, Lynda Bryan, Judith Finnegan, and Marilyn MacDonald; our staff subs: Paul Romanos and Linda Littell, and our custodians Rusty Adams and Michael Tarabilda.

We would also like to thank the residents of Kennebunkport, the Public Works Depart-

ment, Town Manager, Larry Mead, and our Selectmen Liaison, Mike Weston.

Forty percent of our budget comes from you. Your tax dollars allow us to be open 42 hours per week, acquire books, movies, magazines, and newspapers to be loaned out to anyone with a library card and provide over 200 quality programs to all ages. We want to be that special place in the village where you can to meet with friends, family, and fellow classmates to sit by the fire in the winter, enjoy the air conditioning in the summer, and browse for books all year round.

Mary-Lou Boucouvalas, Library Director/Children's Librarian

Board of Trustees

Joshua Bodwell, President	Ann Dolan Adams	John Gurski
Peter Broderick, Vice President	Alice Barr	Richard Hastings
Anita Carroll, Treasurer	Barbara Barwise	Mary Louise Norton
Abby Troiano, Rec. Secretary	Lisa Coppola	Andi Robinson
Betsey Mahoney, Corresp. Secretary	Lisa Eaton	Ben Stephens
		John Whalen

LIBRARY STATISTICS - 2010

Total circulation	67,933	Programs (All)	209
Total registrants	6,433	Participants (All)	3,508
Book purchases	1,209	Volunteers	51
Memorials and gifts	601	Volunteer Hour served	4,552
Total collection	35,762	Public Internet activity	3,887
Interlibrary loans (borrowed)	277	Public wireless activity	438
Interlibrary loans (to others)	77	Public meetings	118
Classroom visits/school field t	rips 34	Visits to daycares/preschools	44



Our dear friend, Mary Handlen (1913—2011)

SCHOLARSHIPS AVAILABLE FOR KENNEBUNKPORT STUDENTS

The Olympian Club of Kennebunkport Scholarship Fund was established in 1996 with gifts from friends and members of the Olympian Club of Kennebunkport. The fund is to benefit the University of Maine at Orono; however, campuses within the University of Maine system are eligible as well. Dedicated to "all the ladies who were ever members of the club," its purpose is to provide scholarship assistance for undergraduate students studying Nursing. A second preference shall be for students in Pre-Medical/Dental/Optometry, and a third preference shall be for students of any discipline. The minimum award is at least one-third of the tuition amount, including mandatory fees.

To qualify, recipients must be residents of Kennebunkport at the time of high school graduation and must have a financial need and a reasonable academic record. They must be of good character and show good work habits.

Interested students should contact the Office of Student Financial Aid at one of the following four locations, which have nursing programs: University of Maine, Orono, Maine 04469; University of Southern Maine, 96 Falmouth Street, PO Box 9300, Portland, Maine 04104-9300; University of Maine at Fort Kent, 25 Pleasant Street, Fort Kent, Maine 04743; University of Maine at Augusta, 46 University Drive, Augusta, Maine 04330-9410.



SUPERINTENDENT OF SCHOOLS REPORT Maine Regional School Unit 21 The Schools of Arundel, Kennebunk, and Kennebunkport

"Preparing responsible, contributing citizens in a global society."

Andrew R. Dolloff, Superintendent of Schools James W. Barnes, Business Administrator Dr. Patrick M. Manuel, Assistant Superintendent Susan M. Mulsow, Director of Special Services

2010 was another eventful year in the life of our schools. Most notably, Kennebunkport Consolidated School celebrated its status as one of only two schools in Maine to be recognized as a national Blue Ribbon School, as our students performed in the top 1% of students in Maine in the New England Comprehensive Assessment Program (NECAP). One of only 80 schools nationwide to be recognized for high student performance, Consolidated School was honored with a visit from United States Senator Susan Collins who proudly wore her KCS shirt during the school-wide celebration. On a more sobering note, long-time Consolidated Principal Kathy Pence retired after providing the school with outstanding leadership for more than two decades. Kathy's knowledge, energy, and love of the children of Kennebunkport will be greatly missed. Fortunately we have found a wonderful and extremely capable new principal in Mr. David Crandall, and I am confident he will provide continued excellent leadership for Consolidated School.

At the Middle School of the Kennebunks, our students continue to perform and participate successfully in a wide variety of learning opportunities. One of only six International Baccalaureate middle schools in New England, MSK produces some of the highest-performing students in Maine on NECAP testing, and students are continuously involved in unique and challenging programs. Recently, Apple, Inc. recognized teacher Mary McCarthy and her students for their work developing promotional podcasts that highlighted the unique charm of Kennebunkport. Students also assisted in the redesigning of several rooms at the Nonantum, and are eagerly looking forward to the opening of the Swift Center for Innovation and Design, an on-campus lab that will further enhance our students' opportunities in technology applications.

Our students at Kennebunk High School are also among the most accomplished in Maine. In 2010, as one of only two International Baccalaureate high schools in the state, KHS graduated the first International Baccalaureate diploma students in Maine. Meanwhile, nearly 90% of students taking Advanced Placement exams received scores of 3 or higher (out of a possible 5), compared with less than 60% at the state and national level.

One of our greatest challenges in the coming years will be the need to address facilities-related concerns at Consolidated School and the High School. It is my hope that a clear plan will be finalized soon; one that the voters of Kennebunkport will be able to embrace fully and will provide our students and communities with durable, comfortable, and functional facilities for decades to come.

I look forward to the coming year and working with our dedicated and talented staff, as well as the many parents, volunteers, and elected officials who understand the importance of maintaining high-quality schools for our communities. Thank you for your continued support of our students.

Thank you,

Andrew R. Dolloff Superintendent of Schools



		A L' Del e d'OlKelle	0.470.00
2010 Real Estate & Personal Property Taxes		Anuszewski Robert & Kathy	2,170.82
14 Dock Square LLC	2,611.45	Anuszewski Robert E	2,169.55
1802 Company LLC	8,477.85	Anuszewski Robert E	2,191.10
Abacus Ltd	28.21	Anuszewski Thomas J	461.55
Abtahi Fereydoon	12,359.20	Anuszewski Thomas J	2,161.94
Acker George I & Janet K	3,388.10	Appleton Louise B Revocable Trust	3,163.03
Adam Jean M	2,399.69	Archer Charles G	2,048.45
Adams Bruce E	1,158.32	Archer Norman M & Grainne J	1,523.50
Adams Bruce E & Gracine P	3,615.07	Archer Yvonne B & George S Armentrout Sandra S	9,883.43 3,999.91
Adams Christopher C & Anne D	2,554.39	Armentrout Sandra S Armentrout Sandra Siver	1,037.22
Adams Ellen L	1,708.00	Armentrout Sandra Siver Armentrout Sandra Siver	1,115.84
Adams Helen C	3,228.96		1,922.92
Adams Helen C Trustee	6,000.18	Arnette Joseph L & Kathryn S Arnold Daisy	2,203.78
Adams Helen C Trustee	17,170.62	Arthur George H Sr	187.66
Adams Kathleen M	1,582.46	Arundel Marine Svc Inc	81.72
Adams Wayne	149.62	Arundel Warnie Sve inc Arundel Yacht Club	12.81
Adams Wayne T Trustee	2,814.96 2,787.06	Arundel Yacht Club	10,916.21
Adams Wayne T Trustee	2,767.06	Ashayeri Nargess & Ebrahim	1,979.98
Adams Wendy A		Ashley Anna L	10,166.19
Adjutant Jacqueline N	993.48 29.73	Asplundh Christopher B Family Partnership	11,349.23
Adp Inc	20.41	At & T Wireless Services	1,129.15
Advance Acceptance Agostinelli Donald C & Lila	10,885.78	Atherton Ian & Karen	3,507.29
Ahmed Shihab U & Major-Ahmed Marlene M	2,085.23	Atlantic Coast Hospitality LLC	11,684.62
Aimed Stilliab & & Major-Aimed Mariene M Aiken Matthew J & Starita Tiffany A	1,259.76	Atwell William L & Margaret M	18,103.24
Alano Sportswear Inc	13.69	Audley Lois A Daignault & Jf Christopher	2,177.16
Alberta Ltd 940329	5,292.63	Auld Mark W	1,671.86
Aldrich David & Sheila	3,111.04	Auman Edward M & Nancy A	2,109.32
Aldrich David & Sheila	51.04	Austin Michael H & Roberta	1,020.74
Alexander Sharon S	5,603.29	Austin Michael H & Roberta	910.42
Aliapoulios Menalaos A & Joan	13,579.65	Aversa Anthony J	10,587.80
Alissons/Docksquare Ltd	91.80	Ayer Gordon Trustee	668.24
Allen Roger C & Nancy H	2,298.25	Ayer Susan W	2,170.82
Aller Carolyn R & Harris C	3,682.27	B & C Properties LLC	2,525.86
Almeder Robert F Trustee	10,929.53	Backman Bruce R	5,122.72
Alter Bruce S & Levine Amy	1,128.52	Backman Bruce R & Sullivan Edward T Jr	4,351.14
Althoff Cecilia Trustee	2,860.61	Backman Bruce Trustee	623.22
Alwin James H & Holly A	1,186.21	Badertscher Mark & Katherine	3,038.13
Amato Vincent J & Misciagno Patricia S	2,277.96	Badger Lois S	3,443.89
Ambrosino Lawrence A & Linda M	6,396.43	Bailey Marjean Linn	4,455.75
Amerivest Properties LLC	1,316.82	Baines Edward	51.99
Ames Nancy I	1,962.23	Baines Edward & Joan A	4,115.29
Ames-Fitzgerald Elizabeth L Trustee	2,700.21	Baker Theodore S	1,970.47
Ammann William Jr & Mary	3,800.20	Balcom Mark	2,526.49
Amoroso Arnold G & Grace	4,914.13	Balsis Brian R & Jaime M	1,394.17
Amos Shannon L Et Al	12,275.51	Balsis Robert J & Diane P Trustees	3,632.19
Anderson Family Trust	1,534.28	Balsis Stephen M	1,065.12
Anderson James G & Mary A	2,917.67	Baltrusitis Arleane & Bruce J	3,610.63
Anderson Joanne & Donald L Trustees	1,917.22	Balwinski James W & Joyce A Trustees	2,258.31
Anderson Marydilys S & Nelson James C	5,465.08	Bantz David F & Claudia	2,911.96
Anderson Melinda Lou & David Vaughn	1,753.64	Baracco Adrien M & Susan V	1,640.16
Anderson Robert O & Doris H Trustees	53.89	Barclay-Whittemore Suzanne	17,305.66
Anderson Robert O & Doris H Trustees	2,691.96	Barnard Helen Ogden	2,066.21
Anderson Stephen A & Barbara J	1,550.13	Barnard John R Trustee	7,613.71
Andrews Deborah J & James H	1,377.68	Barner Jennifer E T	1,846.84
Andrews Karen E	2,243.73	Barnes Anne F	7,361.37
Angelos Christ T	3,150.35	Barowsky Andrew P Trustee	11,159.03
Anghinetti Mary S	3,949.19	Barr Jeffrey W & Alice Strachan Barrett John & Mary A	1,846.21 4,249.07
Annabelle Lee Inc	1,749.21	Barrett John F Trustee	13,345.07
Annabelle Lee Inc	23.14	Barrett Judith A	2,096.64
Anuszewski Janina & Thomas John	3,729.19 464.72	Barrett Ruth T Trustee	9,338.82
Anuszewski Kathleen H	404.72	23.700 (33.1) (30.00)	0,000.02

Barris Peter A	5,337.65	Beote Richard A & Kathryn	2,512.54
Barron Daphne L	3,332.94	Berg Emil J & Carole A	3,631.55
Barry Patrick R & Margaret V	10,765.32	Berger Timothy & Kathleen	4,571.77
Barthelmes Jeanne M	1,032.79	Bergeron George R	1,145.00
Bartlett Alan M & Terry	3,284.75	Berry David S & Theresa L	648.58
Bartlett Carl G Jr	1,436.01	Berthiaume Donald R & Jeanne L	2,189.84
Bartlett Caroline M	1,675.66	Berthiaume Karin M	1,361.20
	2,545.51		1,309.21
Bartlett Hugh J & Judith		Berube Jacqueline Carol	
Bartlett Lillian M	2,046.55	Bessey Donald M	954.80
Bartlett Terry & Alan	1,328.86	Bete Channing L Jr & Marie P	14,755.08
Bartlett William A	2,400.32	Betses David	16.17
Bartucca James B & Caret Elizabeth R	2,244.99	Betses David A & Jean Anne M	2,265.28
Baruffaldi Joan M	4,024.63	Betses David A & Jean M	2,848.56
Barwise Barbara A	3,812.24	Betses Josephine E	3,089.48
Barwise Stuart E & Brigit B	2,478.94	Bettano Paul J	1,094.92
Bassett Edward P & Lonna J	2,052.89	Beveridge Arnold H & Kathryn G	1,780.91
Bassett Susan E	1,978.71	Bick Edward R & Linda A	1,125.35
Bastons River Cottages LLC	2,225.34	Bickford Benjamin G & Lida	1,827.19
Bastons River Cottages LLC	2,253.87	Bickford Mary J & Allen E	1,120.91
Batal Edward B & Marilyn	1,141.20	Bickford Wade E & Tammy L	623.86
•	2,290.64		19,052.33
Batchelor Nancy M	679.01	Bigliani Louis U & Krementz Anne B	852.73
Bath Amy C		Bigwood Donald	
Bath Gregory P & Deidre A	1,309.84	Bigwood Donald	821.66
Bath William M	326.51	Bigwood Donald L	3,230.86
Bath William M & Amy C	1,110.13	Bilderback Beryl	1,625.58
Bath William M & Amy C	2,541.07	Billings Caronelle	1,534.91
Battagliese Neil J & Heather A	1,986.96	Billings Cathy Trustee	3,909.24
Bauman Mark E & Deborah R	8,000.45	Billings David J & Mary	1,698.49
Baxter Leslie W	1,701.66	Billings Marilyn	1,586.27
Baylis Lois W & Robert M Trustees	11,427.85	Binette Richard L & Jane	1,732.09
Baylis Robert M & Lois W Trustees	10,540.88	Biondi James A & McGuire Lynne	1,222.35
Baylis Robert M & Lois W Trustees	15,545.68	Biuso Judith D	1,615.43
Bean Pamela	1,915.31	Bjg Limited Liability Company	1,411.92
Bean Robert J & Susan F	1,999.00	Bjotvedt Eric G & Aiysha S	2,267.82
Beard Daniel B & Sarah B	6,144.73	Blackacre Realty LLC	315.10
Bearor E Peter & Bacastow Kathryn	3,540.89	Blaha Barbara Á	1,638.89
Beauchemin Brian D	1,142.47	Blake Sarah	3,670.23
Beaudion William J & Jennifer M	2,051.62	Blake Sarah	14.07
Beaudoin Richard M	1,818.95	Blake Tristram & Kathleen	6,702.01
Beaupre Timothy M & Cristy	2,368.62	Blank Diana D	1,722.58
Beausang Allan L & Carolyn Ward	1,448.06	Blanks Robert C & Carolyn R	3,992.30
Bebenedicts Teresa	5,000.99	Block Sylvia B Trustee	4,534.37
Belisle Gerard M & Janet	1,422.70	Blomgren Richard E & Cheryl L	1,408.75
Bell Dennis B & Julie R	2,669.77	Bloom Scott F & O'Neil Shawn P	3,608.09
Bell Michael J	79.88	Bloss Andrew W & Auger Giselle A	2,267.82
	1,184.95	Boak Susan J & Thomas I III	2,347.07
Bella Vista Properties Inc			
Beman Deane R & Judith N	6,563.80	Boardman Sandra D	3,274.61
Benedict Anne	1,905.80	Boardman Geoffrey & Linda	2,895.48
Benedict Anne	1,907.71	Boarts Lori L & Gerald L	1,911.51
Benedict Anne E Trustee	10,549.76	Bodwell Verne E Jr	1,157.05
Benenti Thomas & Irving Victoria V	17,817.30	Boginski Peter J Trustee	4,522.32
Benenti Victoria I	2,092.20	Bolger Bruce E	1,184.95
Beninati John D & Patricia A	2,471.97	Bolton Susan R	3,048.27
Benjamin Robert E & Barbara R	2,461.19	Bonenfant Edward	2,622.22
Bennett Charles J Jr & Marie	5,950.09	Bongiorno LLC	27,431.28
Bennett Daniel David & Heflin Victoria A	2,412.37	Bonneau Paul V & Sarah Pinkerton	1,397.97
Bennett Jonathan P & Patricia P	2,801.01	Bonser Henry T & Monika	1,839.23
Benson Cecil M Jr & Ann	2,355.94	Bonser Henry T & Monika K	601.67
Benson Cheryl	2,628.56	Bonser Henry T & Monika K	2,335.66
Bent Christopher & Christina	15,866.48	Borland Donna B Trustee	5,854.36
Bentley George N Jr	5,149.98	Bosnian Albert J & Margue	2,376.23
Benya Alois S & Marie D	2,620.96	Boswell A Dean & Mary E	5,905.71
		•	

Bosworth Frederick H & Susan V	3,860.43	Briggs Stephen A & Christina G	1,433.47
Bott Doris M Trustee	2,111.85	Briggs Thelma Jean	4,814.60
Bottling Group LLC	70.12	Brill Nicholas S & Margaret W	4,167.92
Boucher Normand R & Cecile	1,269.27	Broadhead Mary E & Michael	2,032.60
Boucher Robert R	1,462.64	Brock Family Revocable Trust	2,404.76
Bouchillon Virginia R Trustee	3,269.54	Brock Linda S & Derek P	7,856.53
Boudette Beatrice D	2,237.39	Broderick Peter M & Joan M	4,745.49
Boughton Hotel Corp	404.49	Brook Anneke W	7,820.39
Boughton Hotel Corp	8,233.76	Brook Anneke W	322.07
Boughton Hotel Corp	57,756.77	Brook Eben C & Helena C	3,073.00
Boughton Hotel Corp	9,317.90	Brooke Louise	2,407.30
Boulanger Joan R Trustee	4,242.09	Brooks Donald W & Glennis	1,134.23
Bouras Dimitri J	9,370.52	Brooks Doris V & Thurston Lloyd	2,691.33
Bourgoin Raymond J & Dianora M	3,024.18	Brooks Stuart E	71.01
Bourque Dianne J	1,877.27	Brooks Warren H	2,639.34
	1,234.40	Brooks Warren H & Lorraine E	1,573.59
Bourque Marc R & Patricia			
Bourque Marc R & Patricia	36.77	Brooks-Wardrop LLC	13,744.49
Boutiette Lise Anne Trust	2,193.64	Brooks-Wardrop LLC	12,834.06
Bove Andrea P	735.44	Broughton Leonard C & Claire F	1,898.83
Bove Geoffrey M & Andrea P	2,983.60	Brown Carol A	3,923.19
Bowler Annette & Arthur	3,857.26	Brown Carolyn C	4,456.39
Boyd Carolyn H	1,818.31	Brown Carolyn C	363.92
Boyer William E & Rolland Emmanuelle	1,475.95	Brown Carolyn C	2,336.92
Boyle Janet A & John J	19,150.60	Brown Cathy J	2,203.15
	22,354.84	Brown Charles F & Priscilla	1,320.62
Boyle Richard G & Muriel M Trustees			
Bradbury Bros Inc	3,032.42	Brown David Boyd Jr	1,289.56
Bradbury Brothers Market	93.26	Brown Frances E	1,190.02
Bradbury Florence M	1,479.12	Brown Joanna S	599.76
Bradbury Thomas E & Shirley W	1,796.76	Brown Kathleen L	848.29
Bradbury Virginia	3,898.47	Brown Michael J & Rita J	2,031.97
Bradbury Virginia A	2,601.30	Brown Ray T & McGrath-Brown Marie	3,218.82
Bradshaw Peter S & Margaret M	4,314.37	Brown Rebecca S & Tufts George	58.33
Bragdon Hideko M	609.27	Brown Ricky S & Andrea Savona	2,460.55
Bragdon Hideko M	1,567.88	Brown Robert H Jr	8,573.58
Bragg Jefferey S	1,719.41	Brown Robert P	1,280.68
	1,709.26		2,562.63
Braginetz Thomas & Elizabeth		Browning Gail C	•
Bramley Richard A & Rowse Jane S	2,058.60	Brownlie Andrew N & Stephanie M	1,098.09
Brandy's Wayfarer Restaurant LLC	29.61	Bruce David K & Pamela	2,310.93
Brandy's Wayfarer Restaurant LLC	1,873.47	Bruno John R & Doretta F	3,079.97
Brannen Patricia G	5,723.75	Bryan John & Carter	4,027.80
Brask Marilyn H	5,778.28	Bryan John R & Carter A	16,454.20
Brass S Yale & Adelle S	4,857.71	Bryan Lynda C	1,309.21
Brassert Joan B	6,115.56	Bryant Čalvin S	1,280.05
Brassert Joan B	7,670.13	Bryant Calvin S	2,362.28
Breaker's Property Management LLC	2,458.65	Bryant Donald R & Lorna C	759.53
Brearey Raymond & Sheila	2,944.93	Bryant Donald R Jr	802.64
Breen John A & Gallager-Breen Leila	993.48	Bryant Donald R Jr & Lorna	58.96
		,	
Breisblatt Stuart I & Kathleen M	6,042.65	Bryant Donald R Jr & Lorna C	2,510.01
Bremser Pauline A	621.95	Bryant Donald R Jr & Lorna C	731.64
Brennan Charles Thomas	838.78	Bryant Kenneth I	1,751.74
Brennan Grace M Heirs	561.09	Bryant Kristi Ann & Kidwell Matthew J	1,986.96
Brennon Isobel C	3,688.61	Bryant Louise M	1,488.63
Brennon Valerie C	1,662.35	Bryant Louise M & Cluff Ruth	1,398.60
Brewster J Gurdon Trustee	2,936.05	Bryant Louise M & Cluff Ruth S	1,296.53
Bridge Barbara	2,705.28	Bryant Mary	2,653.92
Bridgelee LLC	829.27	Bryant Ronald P & Eileen M	4,166.65
Bridges David M & Linda E	1,219.82	Bryant Steven	865.41
Bridges Ellsworth L & Sally	1,602.12	Bryant Steven A & Sheina L	1,990.76
Bridges Kevin M	1,535.55	Buchanan Nancy J	1,690.24
Bridges Sally J & Ellsworth L Jr	1,357.39	Buck Super T. S. John H. III Trustons	2,170.18
Briggs Ann Marie	5,416.90	Buck Susan T & John H III Trustees	5,342.08
Briggs Edwin W	2,310.30	Buckley Frederick C Sr	2,192.37

Budrewicz Thomas P Jr	1,179.24	Cape Arundel Golf Club	11,032.23
Bull Edward J li & Litchfield Shawn	10,386.19	Cape Arundel Golf Club	63.53
Bullard Shawn & Vlachos-Bullard Aimee	1,377.05	Cape Arundel Golf Club	1,603.26
Bundy Darcie A Trustee	7,277.05	Cape Arundel Golf Club	1,113.94
Bundy Philip L	738.61	Cape Arundel Golf Club	1,733.36
Burbank Wayne N & Paulette R	3,909.88	Cape Porpoise Lobster Co Inc	21.68
Burdett & Hodgkins Revocable Trust	3,223.89	Cape Porpoise Lobster Co Inc	1,132.32
Burford Kendall & Linda W	3,987.23		41.34
		Cape Porpoise Motel	
Burford Kendall & Linda W	5,498.68	Cape Porpoise Point Trust	1,441.72
Burgess Donald R & Mary Lou	3,714.61	Capps Noble F & Nancy Hurley	2,351.51
Burke Mary Bauer Trustee	3,506.02	Caprio Teresa A & Mulliken Scott P	3,209.31
Burne Daniel S & Laura A	1,896.93	Captain Jefferds Inn LLC	9,455.48
Burne James W & Sandra Y	1,605.29	Captain Lord Mansion Inc	11,149.52
Burnett Anne E	2,683.72	Captain Lord Mansion Inc	188.87
Burnette Sarah G	3,168.10	Caraboolad Geoffrey S Trustee	975.09
Burnham David L & Patricia A Co-Trustees	2,626.66	Card Robert L	7,472.32
Burnham Eugenie G Life Estate	1,522.87	Cardin Carolyn Jvc & Raymond J	2,094.74
Burns Bridget A	818.49	Cardin Raymond J & Carolyn J	1,796.76
Burns Gregory & Jane	2,725.57	Carlson Elaine M	628.29
	3,086.31	Carlson Elizabeth A	769.04
Burns Gregory R & Norine C			
Burns Gregory R & Norine C	1,632.55	Carney Donald A	7,770.30
Burns Gregory R & Norine C	55.16	Caron Gerard A & Olson George E Co-Trustees	3,038.13
Burns Robert P	2,167.01	Caron Ronald G	249.80
Burns William R Trustee	2,803.55	Caron Victor E	384.20
Burr Philip S & Sidney E Trustees	3,045.74	Caron Victor Edward & Myra M	2,645.05
Burrow James R & Lynne M	2,251.33	Carpenter John W & Ellen S Trustees	737.98
Burrows James E & Virginia E	1,614.16	Carpenter John W & Ellen S Trustees	4,249.07
Burton Joanne C & Dana E	1,190.65	Carr Paul D & Lynne B	2,967.75
Buser Boyd R & Pam K	3,020.38	Carriage House Inventments Ltd	6,446.51
Buser Boyd R & Pam K	77.35	Carrick Cheryl E	10,360.19
Bushee Glenn & Sarah B	963.05	Carroll Michael P	8,574.85
Bushkovitch Paul A	2,732.54	Carrots & Co Inc	17.69
Butcher Patrick E & Jennifer L	4,075.99	Carter Herbert J & Judy A	2,258.94
Butler Douglas & Jeanne	1,586.27	Carvell Linda & Dana	6,456.02
Buttner Edward W IV	9,849.82	Case Edmund C & Wendy B Trustees	4,285.84
Bye Robert J Trustee	3,296.80	Case William & Brenda	2,617.15
Byerly William F & Constance	5,601.39	Casey Linda A & Harding Warren	67.20
Byrne Patrick & Boyd Catherine	2,483.38	Casey Linda A & Harding Warren	65.94
Byrnes John C & Ada W	2,393.98	Casey Linda A & Harding Warren	126.80
Cabe Mario & Joann	2,685.62	Casey Linda A & Harding Warren	60.23
Cable Maureen C	1,669.96	Casey-Flavin Catherine E Trustee	2,142.29
Cadieux Ronald A & Judith E	2,521.42	Cataldo Mary B	4,585.09
Cadigan Marcia G	302.42	Catarius Paul F & Elizabeth T	764.60
Cadigan Marcia G & Paul W	2,436.46	Caufield Patrick J & Julia M	9,564.52
Cadigan Paul W	1,462.64	Cdmk LLC	1,547.59
Cadrain Steven J	354.41	Cdmk LLC	90.03
Caesar's Realty Trust	3,343.08	Cdmk LLC	1,240.74
Cafferty Dennis M & Rosa	2,149.89	Celi Laura N	1,929.90
Calcutt John P & Mary Anne	3,212.48	Celi M Joseph & Lorraine C Trustees	10,327.86
Callahan Mary Alice & William J	8,832.25	Celi M Joseph Trustee	909.16
Cameron Family Trust	970.65	Central Maine Power Company	961.78
Camp Elisha E & Joyce P	22,482.27	Central Maine Power Company	17,616.96
Campbell Ann W	2,783.26	Cerone John M & Johanna	2,066.84
Campbell Beverly S	2,109.32	Chaffee Phyllis A	2,538.54
Campbell Clifton H & Elizabeth	778.55	Chambers John G li & George P	3,060.32
Campbell Clifton H & Elizabeth	1,510.82	Champagne Lucien L & Marilyn J	1,917.22
Campbell Dana & Marie	1,539.99	Chandler Gail	3,171.90
Campbell David	1,420.79	Chapin Mary Ellen & Garofalo Wendy F	3,783.08
Campbell Robert S & Kathleen F	5,854.36	Chapman Kenton W & Karina M	2,333.12
Campbell Terri A & Casey L	1,347.88	Chappell Christine W Life Estate	1,474.05
Canada Inc 3878902	10,023.54	Charette Leo G & Irene	11,652.29
Cantara David P & Catherine A	1,238.20		306.86
Cantala Daviu F & Cathellie A	1,230.20	Chase Frank III & Stephen	300.00

Chase Gordon D	2,348.34	Clough Anne E	8,147.53
Chase Lynn E	391.18	Clough Lewis B & Earlene S	1,321.89
Chase Lynn E	447.60	Cluff Arnold & Dorothy Ann	930.08
Chase Lynn E & Tompkins Richard P	2,505.57	Cluff Arnold R	60.86
Chase Lynn Edward	2,797.21	Cluff Arnold R	538.90
Chase Lynn Edward	5,805.54	Cluff Caroline V & Todd	1,326.96
Chase Lynne E	3,069.19	Cluff Charlotte M	880.63
Cheesman Scott A & Claire	1,906.44	Cluff James P	2,710.98
Chenard Alfred J & Rheta	1,453.76	Cluff John N & Janet L	1,443.62
Chenevert Philip A	3,040.03	Cluff John N Jr & Linda B	1,114.57
Chenevert Walter J & Lisa	753.83	Cluff Mildred M	1,212.84
Cheney George W III & Michele Codling	2,431.39	Cluff Nahum John & Darlene	462.19
Chetwynd Susan K	11.29	Cluff Phyllis R	1,811.34
Chew William B & Margaret D	2,244.99	Cluff Robie N & Marcia A	1,302.87
	2,624.13	Cluff Susan I	1,465.81
Chick Clayton B & Patricia J			937.69
Chick Clayton B & Patricia J	3,036.23	Cluff Wilbur	
Chick Paul	2,225.97	Cluff Wilbur C	1,992.66
Chick Paul W	2,478.94	Cluff Wilbur C	331.58
Chickadee Enterprises LLC	3,686.71	Cluff Wilbur Jr	2,000.90
Chickadee Enterprises LLC	497.69	Cmaylo Mark R & Kathrine L	1,950.82
Chicks Marina	34.62	Coburn Phillip C & Kelly A	5,310.38
Child-Stevens Sara	6,340.63	Coca-Cola	51.73
Chilton Jane E	1,756.18	Cockfield Elinor M	2,853.00
Chisholm Margaret H	16,716.04	Coffin Christopher J & Geraldine Healy	3,410.29
Chisholm Mary A Devisee	857.80	Cohen Herbert A & Judith D	6,437.00
Chisholm Paul D & Eileen Trustees	4,823.47	Cohen J Solomon & Cofer Dorcas H	3,889.59
Christensen James R & Jean M	1,875.37	Cohen Jerry & Hulda H	3,315.82
Church Bruce C & Susan M	1,302.24	Cohen Lee S	2,544.88
Church On The Cape Trustees	1,613.53	Colby Judith Rice	4,373.33
Churchill Natalie Abbott	5,462.54	Coldreck Harry IV & Juliette	2,499.86
Ciarametaro Peter & Jean	4,829.81	Cole Deborah M	1,166.56
Ciardello Joanne R	366.45	Colinet Susan W & Christophe C C	1,874.10
Ciardello Joanne R	3,973.91	Collins John C	102.71
Ciccone Patrice M	1,089.85	Collins John Michael & Mary Helen	4,412.01
Cipriano Joanne Trustee	12,602.02	Collins John T & Wilson G	10,066.65
Ciraolo Joseph S IV	1,387.83	Collins Kevin W & Paula M	1,947.65
	5,757.35		3,419.16
Circle Peter W & Mary D	19.21	Collins Monique D	2,837.15
Cit Group Inc		Collins Neil P & Nancy P	,
City Birds	2.92	Collins Susan A	1,688.34
Ckm Realty Trust	1,097.45	Collins Thomas & Theresa A	3,431.21
Clark Alan J Trust	10,400.77	Colonial Pharmacy Inc	12.93
Clark Alexander S	1,283.22	Comeau Jeron Lee & Paul L	1,524.77
Clark Caleb J	483.74	Comeau John R & Jennifer A	2,889.14
Clark Courtney M & David J	36.14	Comeau John R & Jennifer A	914.23
Clark Courtney M & David J	1,195.72	Comerford Charles P & Sheila F Trustees	7,604.83
Clark Edward Russell & Susan	1,614.80	Conaty Helen & Jean A	1,002.35
Clark Eric A & Maria Beaudoin	2,314.73	Condon Jayne R	1,650.30
Clark Jeanne Y	2,341.36	Condon Kelly M & Michael J	1,974.28
Clark Jeffery J Trustee	3,109.14	Condon Michael J & Marie	3,503.48
C-Lark LLC	10,582.73	Condon Susan And Scott A	993.48
Clark Mariel	12,183.58	Coniaris Dean & Ellen	1,462.00
Clark Marleen E Living Trust	3,973.28	Conley Joseph G	2,144.19
Clark Robert G Jr & Elaine B	892.04	Conley Ronald G & Deborah A	2,700.21
Clark Susan S	6,218.27	Conley Ronald G & Deborah A	3,907.98
Clarke David	6,094.64	Connelly Thomas H & Cynthia M	3,752.65
Clasby Miriam Life Tenancy	3,760.25	Connolly Edward J	1,239.47
Claus William C	286.57	Connors James P & Sandra A	3,649.30
Claus William C	3,341.18	Connors William G & Paula Drozdal	2,556.29
Clawson James E & Linda L	3,125.62	Conroy James B & Joanne P	812.15
Clement Cynthia	3,650.57	Convery Robert F & Mary V	3,504.75
Clinton John L & Rochelle A	3,850.28	Convery Timothy M	1,333.94
Cliveden LLC	1,035.96	Conway David R & Alice V	2,033.24
OIIVOGOTI EEO	1,000.00	Johnay David It a Alliot V	2,000.24

			0.004.40
Cook Carol G	1,796.12	Curry Helen A	2,301.42
Cook Frank & Barbara	1,289.56	Curtis Arthur E & Richard H Trustees	3,518.07
Cook Nancy L	1,416.99	Curtis Kymara M	11.10
Cook Richard F Jr & Stephine K	3,968.84	Curtis Kymara M	4,918.57
Cook Timothy H	685.35	Cushman George W & Iris L	2,061.13
Cooke Daniel N & Ruth E	2,323.61	Cutone Robert & Forsman Jennifer Ann	2,272.26
Cooke Eugene L Trustee	4,856.44	Cyr Alexander S & Demarco Heather J	2,430.12
Cooney Shirley W	6,176.43	Cyr Irene Trustee	3,604.29
Cooper Eban	7,485.64	Czarnowski Stephen & Virginia M	2,713.52
Cooper Gregory E & Christopher E	3,487.00	Dabrecodi Partnership	3,421.06
Copp Richard W Jr & Carolyn A	1,290.19	Dabrowski Richard A Life Estate	2,607.01
Coppola Family Realty Trust	10,071.09	Dacri Richard P & Barbara L	5,480.93
Coppola Family Realty Trust	9,442.16	Daeris Deborah L	2,516.98
Coppola John F	9,910.69	Daeris Deborah Lee	1,304.14
Coppola John F & Theresa C Trustees	10,712.06	Daggett Allen A & Wanda L	2,248.80
Coppola John Frank Sr & John Frank Jr	1,068.92	Daggett John R	696.77
Corelle Richard & Laurel S Trustees	7,992.20	Daggett John R	369.62
Corello Thomas J Trustee	5,253.32	Daggett John R	867.95
Cornbrooks Katherine M	871.75	Daggett John R & Wanda C	2,392.72
Corsie Pamela	1,943.84	Daggett Robert A	1,380.22
Corsie Stacy A & Michael S	1,905.17	Daher Kenneth E & Mary Elizabeth H Trustees	6,788.24
Costa James F & Anne G	2,291.91	Daily Rose D & Francis F	3,579.56
Costello Nicholas C	64.60	Dakers Dana O & Belik Barbara T	1,785.98
Cote Sally Ann	2,142.29	Dakers Hugh B	1,391.63
Cote Stephen R & Julie C	1,581.83	Dakers Hugh B Jr & Wogan Karen L	2,493.52
Cote Stephen R & Julie C	1,132.32	Dakin Michael N & Maka Anne E	6,670.31
Cotter John J & Norma J Trustees	3,396.34	Daley Cynthia C & Leo H	14,084.94
Cotter Shannon M	1,430.94	D'alonzo Janice J	2,575.94
Cottman Clarence III & Caron F Trustees	2,698.94	Dalton John V & Sonia M	4,170.45
Cottman Clarence III & Caron F Trustees	3,970.11	Damadu Usa Ltd	2,237.39
Couture Stephen & Violette Susan	3,038.76	Danckert Gail E	3,905.44
Covel William P	1,956.52	Daniel Wiltshire Trust	1,824.65
Covert Jody	4,453.85	Danis George C & Marilyn Y	1,941.94
Coviello Victoria	4,505.84	Dardia Gary & Janet L	2,345.80
Cowles Harold R	1,587.54	Dascoulias Revocable Living Trust	2,724.93
Cowles Harold R	1,712.43	Davies Brian F & Patricia E Trustees	2,208.22
Cowley Winifred E	1,481.66	Davino Rocco R Jr & Jocelyne J	1,879.18
Cox Kathleen A	1,219.18	Davis Betty S	1,008.06
Cox Kay H	13,278.50	Davis Bev & Litchfield Rick	13.57
Coyle Lawrence T & Rose M	1,671.22	Davis Charlene D & Barry H	1,459.47
Coyne John E & Robin A	4,267.45	Davis Cheryl B	1,912.14
Cravings LLC	1,983.15	Davis Christopher T & Gail	1,956.52
Crawford Clark A Trustee	350.60	Davis Jeffrey S & Pamela A	1,736.53
Crawford Joan D	2,601.94	Davis Kirk W & Shelly D	655.56
Crelan Josephine Ellen	3,497.78	Davis Richard A & Sheryl D	4,389.82
Crone Penny B & Forney Mark A	3,907.98	Davis Robert E & Deborah D	4,529.30
Crotty Mary Jane Burbank	1,451.23	Davis Stephen	596.59
Crow Charles E & Elaine Mary Et Al	1,758.72	Dawson Leslie M & Brunnick Joan M	2,994.38
Crow Elaine Mary & Diana E Et Al	883.16	Day Alan & Carlene	1,455.03
Crowley Robert E	102.71	Day Michael M	869.21
Crowley Robert J	3,184.58	Day Michael M & Phillips-Day Cheryl A	787.43
Cruickshank Robert T	721.49	Day Sandra E & Richard G	2,250.07
Csa Enterprise LLC	21.81	Day Square Realty Trust	5,251.42
Cuddy William J & Lee	1,756.18	Day Square Realty Trust	601.03
Cullen Diane B	7,760.79 729.73	Daydreamer Nominee Trust	1,456.30
Cummings William M & Maita Janina		De Mallie Louise S Trustee	11,437.36
Cunnify Im. Ir & Flizabeth F	2,600.03 1,668.69	De Mey Francois & Leppens Evonne	3,150.35 2,188.57
Cunniff Jm Jr & Elizabeth E	3,585.90	Dechiazza Joseph P & Vicki F Decristofaro Michael J	3,743.77
Cunniff Joseph & Anderson Marjorie Trustees Cup And Saucer LLC	8,383.38	Decristofaro Natalie R	4,014.49
Curatola John M & Knowlton Lesa C	1,907.71	Deere Credit Inc	220.25
Curran Kevin R & Prudence M	4,240.83	Deering Winifred	2,247.53
San Astronomica Francisco III	.,2 10.00		2,2 17.00

Defeudis Gene J	15,584.35	Domine Robert M & Cynthia Hall	82.42
Defilipp Christina Ann	1,425.87	Domine Robert M & Cynthia Hall	91.30
Delhome Kathryn M	3,953.62	Domine Robert M & Cynthia Hall	5,049.81
Delhome Robert & Kathryn M	3,825.56	Donaghy Margaret A B & Barbara T	3,670.23
Dell Eleanor C Trustee	3,455.93	Donahue Edward Trustee	665.07
Dell Financial Services Lp	12.62	Donahue Robert E & Gina C	3,584.00
Demadu Usa Ltd	88.13	Doneski David J & Sandra D	2,446.61
	3,493.97		3,916.22
Demarre James P & Cheryl B		Donovan Brendan R & Marion L	
Demarre Kathleen A	3,408.38	Donovan Brendan R & Marion L	6,817.40
Denoia Marc	2,285.57	Donovan Cindy E	1,908.34
Deprez Peter G Sr & Pamela J	7,337.92	Donovan Elaine M Trustee	2,621.59
Derosby Anthony R	2,242.46	Doran Paul R & Denise R Trustees	3,605.56
Derrah Sean A & Michelle T	1,094.92	Doran William M & Susan L	9,324.87
Dersham Charmaine C & George H	1,136.76	Dorman Sharon L Trustee	2,279.86
Dervis Donald & Charmoy Stanley Trustees	2,005.98	Dorney Jonathan T & Judith A	2,344.53
Desantis Patrick L & Margaret A	3,335.47	Doty Élizabeth A	1,443.62
Deschenes Janet D	9,695.76	Doubleday David N	1,642.06
Deschenes Marley Denise M	3,486.37	Doubleday David N & Ellen L	2,063.04
Desousa Leonard Anthony	1,122.81	Doubleday David N & Ellen L	1,595.14
Desrochers Lee P	1,640.16	Dow Angus & Patricia J	867.95
Desrosiers Brian J Trustee	2,087.13	Dow Carl	1,193.82
Desteso Peter W	1,419.53	Dow George F & Michelle A	1,888.05
Detchon C Faith	3,587.81	Dow Kim	800.11
Deux Joueur Realty Trust	6,428.76	Dowd Michael R & Traci C	2,200.61
Devaul William D	1,421.43	Downing Mark C & Black Mary C	3,937.14
Deveau Joseph E & Rendich Kathleen	2,797.21	Downs Eva M	3,182.68
Deveaux Brian T	1,696.58	Doyle Gregory & Ann Marie	1,032.79
Devine Andrew T & Dorothy F	2,575.31	Drake Hill Company	693.60
Dibella Cecilia M	4,108.95	Drake John D & Delia R	3,299.97
Dicesare Elaine F Trustee	985.24	Draleau Steven L & Gillian A	2,662.80
Dicesare Elaine F Trustee	5,159.49	Drew Geoffrey A & Randall Deborah S	1,844.31
Dicesare Helene	3,156.05	Drew Lawrence D & Kathleen	819.13
Dicey Janet French	1,284.48	Drinon Daniel J & Judith	2,155.60
Dickens Rue Forsland	3,377.32	Driscoll Sean S & Fredo Gregory S	2,373.06
Dickinson Frank R & Joanne L Trustees	503.40	Driver Richard J & Margarite Km	4,463.36
Dickinson Frank R & Joanne L Trustees	818.49	Dromgoole John & Carol Ann	2,283.03
Dickinson Frank R & Joanne L Trustees	675.84	Dubay Adam & Jennifer	3,400.14
Dickinson Joanne L & Frank R Trustees	2,179.69	Duchemin Jeffrey	2,626.66
Dickson David M Jr & Amelia Del Rio	11,127.33	Duchemin Paul & Joanne	980.16
Dicostanzo Jerane	9,723.02	Duffield James E III & Suzanne E	1,088.58
Didonato Torry J	2,038.94	Duffy Carol A & David E Jr	2,614.62
Dignan Danielle	9,426.95	Duffy James H Revocable Trust	3,833.16
Digregorio Michael E & Dianna L	1,890.59	Duffy Taylor & Megan	3,730.46
Dillon Robert E & Joanna C	3,500.95	Dufoe April	2,437.73
Dimarzio Harry & Lilian	3,282.22	Dufoe April R & Mark C	4,547.68
Dimola Louis J	2,917.03	Dufosse Richard F & Patricia B	2,226.61
Dinardo Angelo & Jeanne	3,791.95	Dugan William H Jr & Patricia R	3,789.42
Dinyari Sara C	1,954.62	Dukakis Arthur G & Patricia	2,607.64
Directy Inc	49.52	Duley Frank P Jr	1,979.98
Disalvo Dominic J & Cynthia A Trustees	17,202.96	Duncan Barbara J	5,249.52
Dittami Louis J & Patricia T	1,065.12	Duncan Gregory & Laura	1,439.18
Dobson Laurie	1,515.89	Duncan Jane E	1,557.74
Dobson Laurie G	2,797.84	Duncan Janet E & Siegel Ernest E	1,848.74
Dock Square Clothier	15.98	Dunegan William S	1,332.67
Doe Stephen G & Ann K	2,005.34	Dupras Arline Stirk Trustee	4,658.00
Dolbeare Robert & Lorraine Trustees	3,954.89	Durcan Tracy L Trustee	4,724.57
Dolby Sandra G & O'Brien Christina D	949.73	Durheimer Donald K & Reid Susan	543.97
Dolinsky Gary N	1,281.95	Durkin William & Donna	1,262.29
Dollard Peter A & Westbrook Merle A	2,788.97	Durrell Philip F & Louise A	1,300.33
Dombrowski Scott A & Karen Mk	3,061.59	Dussault James R & Cynthia A	1,995.83
Domijan-Brindle Nancy C	4,536.90	Duston Alice E Revocable Trust	3,927.63
Domine Cynthia Hall	1,657.28	Dwelley Willard Parker Jr	10,799.56
-		· · · · · · · · · · · · · · · · · · ·	

Dwyer Robert & Sabadie Francisca A	4,462.09	Engborg Alan R	1,265.46
Dwyer Walter T & Terri L	4,340.36	Engesser Stewart A & Williams Lela I	38.04
Eagleson Jon	4,879.26	Engesser Stewart A & Williams Lela I	31.70
Eamc Enterprises LLC	17,891.48	Engesser Stewart A & Williams Lela I	2,832.71
Eastwood Family Residence Trust	8,087.94	Engle John	1,907.71
Eaton Ardythe M	1,456.93	Eon-Harris Sharon A & Harris John M	3,452.76
Eaton David L & Scully-Eaton Jennifer L	9,844.12	Epstein Bruce & Rebecca	5,506.29
Eaton Deborah H	1,571.69	Eraklis Katherine L	13,724.83
Eaton E Peter & Deborah H	1,447.42	Erb Ryan A & Amanda J	1,550.76
Eaton Fred & Harriett S	694.23	Erickson Paul M & Jeanette R	2,799.74
Eaton Fred & Harriett S	2,479.57	Erlandson Mabel Heirs	9,632.36
Eaton Harriett	7,320.80	Evans Carter S & Elizabeth Kelley	8,591.33
Eaton Rebecca C	3,206.77	Evans William B & Therese N	2,727.47
Eaton Scott D & Kathleen O	2,167.01	Evelyn Allan J & Jane W Trustees	2,031.34
Eaton Scott D & Kathleen O	55.16	Everest John	938.32
Eaton Scott D & Kathleen O	60.86	Everest Susan	4,499.50
Echostar Satellite LLC	24.16	Everest Susan	959.88
Eckfeldt John M & Nancy P	1,640.79	Ezrow Leonard & Hjordis	9,260.20
Edmands Beatrice Vom Bauer Madeira	4,441.80	Fairbanks Robert D & Marie L	1,754.28
Edmands Peter L Et Al	47.55	Fairchild Robert B & Diana M	1,672.49
Edwards John Alan & Margaret A	4,798.11	Falconer Janet E Trustee	1,390.36
Edwards Michael & Dolores A	6,775.56	Faller Melissa L	1,661.71
Eglinton David G & Mette A	5,203.24	Falls Richard C & Louise	4,727.74
Eiselen Theodore W & Louise	43.11	Famolare Leo H & Anne P	6,889.68
Eiselen Theodore W & Louise	1,489.90	Fanton Roma F	2,627.93
Eisenberg Robert B & Leslie A	11,228.77	Farr Christopher J	1,782.81
Eisenberg Robert B & Leslie A Trustees	8,691.51	Farrell Island LLC	1,184.31
Eising Peter A & Susanne	4,298.52	Farrell Nancy	939.59
Ekchian Christine A	3,646.77	Farrell Thomas J	3,876.28
Eldridge Olive C	2,000.90	Faulkner James & Nancy Education Trust	2,128.34
	14,117.91	Faulkner James M	
Eleven Halcyon Way LLC			3,533.28
Elicker Joan C Trustee	11,483.64	Faulkner James M & Nancy	4,701.11
Elkington Christian M & Carol-Lee	2,579.11	Faulkner James M & Nancy	474.87
Ellig Edythe M Revocable Trust	2,196.81	Faulkner James M & Nancy	5,508.19
Ellis Alexander III & Robin R	2,161.94	Faulkner Jane	2,283.67
Ellis G William III & Carol N Co-Trustee	3,946.65	Featherman Sandra	4,755.63
Ellis G William III & Carol N Co-Trustee	7,944.02	Fecko Christine A	2,364.19
Ellis Larry A & Jean C	2,947.47	Fecko Jeffrey M & Stephanie A	695.50
Ellis Nancy B Trustee	5,443.52	Fecko Jeffrey M & Stephanie A	1,869.67
Ellis Nathan M & Patricia J	5,243.18	Federman Frank & Linda	3,096.46
Ellis Robert J & Marcia R	4,905.89	Feehan Et Al	81.15
Eltzroth Carter Weaver	3,651.21	Feldman Marc D & King Maureen	2,143.55
Emanouil John T	2,251.33	Fellenz Peter & Catherine	4,545.15
Emero Roland F & Joyce M	1,088.58	Ferguson Mary Ann & Antoniazzi Michael	3,637.89
Emerson Carl R Jr & Florence	3,776.74	Fernandez Robert V & Ruth S	4,078.52
Emerson James P & Faye B	2,220.90	Fernandez Ruth S	911.69
Emerson James P & Faye B	386.74	Fernandez Ruth S	1,044.20
Emery Barbara	1,732.09	Ferrara Robert V & Deena A	1,106.96
Emery David J Revocable Trust	2,482.11	Ferrara Thomas G & Philomena R	2,717.96
Emery George W & Patricia K	3,138.30	Ferrick Sean & Cathleen	3,300.60
Emmons Barbara A & Tarr Donald P	1,832.89	Fessenden Vivian Revocable Trust	53.89
Emmons Douglas A & Betty	1,371.98	Fessenden Wendell Wayne li	3,754.55
	1,668.69	Fessenden Wendell Wayne li	6,257.58
Emmons Eric & Amy L		Fetzner Reva S & Charles R Trustees	179.42
Emmons George H & Mary L Trustees	625.12		
Emmons George H & Mary L Trustees	695.50	Fetzner Reva S & Charles R Trustees	3,157.32
Emmons George H & Mary L Trustees	4,795.58	Fick Susan K	1,091.11
Emmons George H & Mary L Trustees	873.02	Field Joseph T	1,524.14
Emmons George H & Mary L Trustees	691.69	Field Joseph T	2,624.76
Emmons Grosvenor B Heirs	67.84	Fifield Oliver R & Mary Ellen Living Trust	4,074.72
Emmons Mary L Trustee	833.08	Findlay Joseph S	1,550.13
Emmons Michael R	1,822.12	Fine Philip E & Bazelmans Genevieve	1,342.18
Emmons Paul & Joan K	1,676.30	Fineman Stanley J	5,485.37

First and the Decision of Marcon	0 000 04	F D. I	04.47
Finkenbinder David O & Mary R	3,308.21	Francoeur Delores	94.47
Finnegan Alice V	4,354.95	Francoeur Raymond J	575.04
Finnegan James W & Judith	4,016.39	Francoeur Richard L & Okeema L	1,593.24
Fiorentino Jacqueline	1,884.88	Francoeur Robert E & Dolores A	1,545.06
Firth Mary E Trustee	1,434.11	Francouer Ronald P & Dawn M	2,048.45
Firth Robert & Aileen	591.52	Fraser Elaine B	1,101.89
Firth Robert & Mary E	1,176.70	Fraser Stuart P & Dorothy S	3,837.60
Fischer Robert	34.49	Fraser Timothy P Trustee	2,644.41
Fisher D N Jr & Carlson Jane F	8,911.50	Frawley Andrew & Julianne	13,677.28
Fishing Pole Lane LLC	674.58	Frechette Carl P & Louise	1,430.30
Fishing Pole Lane LLC	19,508.18	Freeman Norene B	2,629.20
Fishing Pole Lane LLC	341.73	Freni Santi Trustee	4,143.19
Fishing Pole Lane LLC	432.39	Fried James & Otie Ann	4,546.41
Fiske Donald R Sr & Ruth H	4,077.25	Friedman Sheldon & Renee	2,249.43
Fitzek Candace H Trustee	9,129.60	Frieswick William O & Kathleen M	4,188.20
Fitzek Candace H Trustee	683.45	Frink John A	1,332.03
Fitzgerald Donald & Ruth Trustees	4,365.09	Frink Peter H	1,933.07
Fitzgerald Land Trust	11,093.73	Friot Christopher & Janet	1,474.68
Fitzgerald Michael J III & Marilyn A	1,106.96	Frischer Harry & Debra Kupper	4,477.94
Fitzgerald Michael J III & Marilyn A	5,451.77	Froehlich Denise	2,023.73
Fitzgerald Michael J IV	1,098.09	Furlana Carola	3,110.40
Fitzpatrick Edward F & June	2,643.78	Furlong Carole	878.72
Fitzpatrick James & Ruth	3,656.28	Fusco Linda	1,534.91
Fitzpatrick Jan S	8,069.55	G & J Yankee LLC	3,130.69
Fitzpatrick John D. Truston	1,759.98	Gabriele Richard P Trustee	3,970.74 2,472.60
Fitzpatrick John D Trustee	1,122.18 789.33	Gachowski Gerald R & Nancy D	
Fitzpatrick Michael C. & Japine A	1,101.89	Gadbois Carole C & Roger U	1,489.27 6,362.19
Fitzpatrick Michael G & Janice A	5,889.23	Gaffney Eleanor A Estate	
Fitzsimmons Warren	1,988.86	Gafner Stefan & Bergeron Chantal	1,710.53 513.54
Flaherty Paul D	1,138.66	Gagne Lucy D Gagnon George A & Deborah B	2,018.66
Flanagan Nicole E & Ayer John L	2,261.48		9,042.11
Flavin Living Trust	3,107.87	Gagnon Jacques L & Carol M Co-Trustees	1,910.88
Flavin-Casey Catherine Trustee Fleetwood B P	3,364.64	Gagnon Jacques L Jr Gallagher David W	1,457.57
Fleming Deirdre A	1,334.57	Gallagher James Revocable Trust	8,266.09
Fleming Janice M	3,726.65	Gallant John O	9,785.79
Fleming Janice M	9,387.64	Galle Craig & Helena	2,211.39
Fletcher George P Trustee	2,792.77	Galligan Thomas J III & Ann C	4,554.66
Fletcher Warner S & Mary F	17,536.44	Gallinari Paul A	368.35
Flint Linda C	2,047.82	Gallinari Paul A	398.79
Florentine Corporation	1,321.26	Gambell Eleanor S & Margaret B Trustees	2,245.63
Flynn Nancy	4,543.88	Gamble Howard W & Joanne B Revocable Trust	4,367.63
Flynn Sean M & Amy S	4,930.62	Gannon Stephen D & Barbara	2,074.45
Flynn Simon A Jr Et Al	9,845.39	Gano Rhett W	4,286.47
Foehl Sara Hastings	3,097.09	Gardinier Nancy J	1,529.21
Fogarty Cynthia A	1,063.22	Garotta Christian	2,505.57
Foley Michael D & Anne H	3,987.86	Garrett Bruce W & Bonnie	2,643.78
Foley Thomas J & Maryellen	1,769.49	Garrett Bruce W & Bonnie J	1,476.59
Folsom Raymond C	1,825.92	Garsoe Peter B	8,165.92
Forbes Edward K & Martha P	4,079.16	Garvey Robert J & Jane	5,002.89
Forman Fred J & Jerilyn A	1,141.83	Gasink Donald J	720.86
Forrest Charles M li & Ruth D	2,323.61	Gasink Nancy C	5,626.75
Forrest William D & Julian Nancie M	10,164.92	Gates James A	822.93
Forrestal Kathleen J	1,793.59	Gates James Austin	4,678.29
Forrey Scott E & Leary-Forrey Patrice M	1,399.87	Gauthier Christopher P & Kristen L	3,764.06
Forsberg Robert R & Jane R	4,637.71	Gaynor Amy B & William J	944.03
Forte Daniel & Sandler James	4,065.84	Gaynor William J & Amy	2,865.05
Fortin Blaine & Tracy E	2,598.77	Ge Capital Information	426.43
Foster Janis M Trustee	1,163.39	Ge Commercial Equipment	14.07
Fowle Walter C & Dana H	2,636.17	Geary James J & Joyce Ellen	1,058.78
Fowler Ronald G & Lois R	1,193.82	Gelardi Anthony & Isabelle	858.44
Francis Stephen D Trustee	13,702.64	Gelardi Anthony & Isabelle	148.36
	. 5,. 52.6 1		5.00

Gelardi Anthony & Isabelle	2,225.97	Good Patricia A	2,151.80
Gelardi Anthony L	86.22	Good Timothy H & Webster Wendy	563.63
Gelardi Deborah Pepin	15,877.90	Good Timothy H Trustee	2,197.44
Gelardi Isabelle	905.99	Goodman Mary L & Lavoie Roger	1,273.07
Gelardi Paul J	796.94	Goodman Mary L & Lavoie Roger J	36.77
Gelardi Paul J	329.05	Goodrich Albert L	2,198.71
Gelardi Paul J Trustee	139.48	Goodwin David F & Barbara V	2,799.74
Gendron David B	6,440.17	Goodwin Karen A	1,709.90
Gentsch Lucille	1,721.31	Goon Greg	904.72
	673.94		1,171.00
George Susan L		Goose Rocks At Kennebunkport LLC	
George Susan L	3,120.55	Goose Rocks At Kennebunkport LLC	1,093.65
George Susan L	48.18	Goose Rocks At Kennebunkport LLC	7,829.27
Georgitis James W	3,892.76	Goose Rocks At Kennebunkport LLC	1,097.45
Georgitis James W	457.75	Goose Rocks At Kennebunkport LLC	1,093.65
Gerace Mark Jude Trustee	2,830.81	Goose Rocks At Kennebunkport LLC	1,093.65
Gerber Nancy P	1,540.62	Goose Rocks At Kennebunkport LLC	1,097.45
Gere Nicholas D & Traci L	3,129.42	Goose Rocks At Kennebunkport LLC	1,262.93
Gerges Samir B & Malak M	7,899.01	Goose Rocks At Kennebunkport LLC	1,072.73
Gerrish Everett H & Jule	9,943.66	Goose Rocks At Kennebunkport LLC	1,113.30
Gerrish Everett H & Jule	283.40	Goose Rocks At Kennebunkport LLC	1,106.96
Gesell Charles J	3,478.76	Goose Rocks At Kennebunkport LLC	1,106.96
Gesing Rand W & Heather H	2,249.43	Goose Rocks At Kennebunkport LLC	1,106.96
Gesing Rand W & Susan D	2,762.34	Goose Rocks At Kennebunkport LLC	1,097.45
Geyerhahn Nancy G & George R	4,396.79	Goose Rocks At Kennebunkport LLC	1,091.11
Gfm LLC	1,758.08	Goose Rocks At Kennebunkport LLC	1,091.11
Ghaffari Niloufar	2,496.69	Goose Rocks At Kennebunkport LLC	1,091.11
Ghaffari Niloufar	896.48	Goose Rocks At Kennebunkport LLC	1,113.30
Ghayour Babak & Anne P	1,480.39	Goose Rocks At Kennebunkport LLC	1,113.30
Ghayour Babak & Anne P	6,381.21	Goose Rocks At Kennebunkport LLC	1,093.65
Gibran Boutique	5.01	Goose Rocks Beach Association	60.23
Gibran Marc	3.61	Goose Rocks Beach Association	
			2,992.48
Gibran Marc	3.55	Goose Rocks Beach Association	236.48
Gifford Anisia A & George H Jr Trustees	5,160.76	Goose Rocks Beach Holdings LLC	10,924.45
Gifford Anisia A & George H Jr Trustees	696.13	Goose Rocks Beach Holdings LLC	11,616.78
Gifford Anisia A & George H Jr Trustees	6,653.20	Goose Rocks Beach Holdings LLC	5,446.06
Giknis Mary L	1,103.16	Goose Rocks Beach Holdings LLC	8,773.93
Gilday Robert Fx	5,695.86	Goose Rocks Beach Holdings LLC	4,981.34
Giles Stuart C	61.50	Gordon Elizabeth P	1,396.07
Gilman David D & Gail E Trustees	21,493.87	Gordon Family Home Place LLC	4,552.12
Gilman Judith	4,069.01	Gordon Nathan H D	8,366.90
Gilmartin, Sherrell Wilkins	15,248.97	Gordon Robert A & Cathy M	3,859.79
Gilpatric Robert L	10,005.15	Gorny John & Roberta C	10,377.31
Gilpatric Sally H	3,667.06	Gorny John & Roberta C	10,441.98
Gimbel Kenneth J & Judy C	2,892.94	Gorny John & Roberta C	3,595.41
Gingras Donald E & Linda K	2,629.83	Gosnell Arthur James & Beverly A	604.20
Glasser William A & Laura J	1,553.30	Gosnell Arthur James III & Carlina Beverly	9,139.74
Glauz-Todrank Stephen	7,466.62	Gosnell Arthur James III & Carlina Beverly	1,274.97
Glauz-Todrank Stephen	107.78	Gosselin Rebecca A & Raymond L Jr	1,927.36
Glavin Francis J & Mary	5,678.74	Gott Jake E & Sara B	3,677.20
Glavin Francis J Trustee	2,369.26	Gott James C & Harriet A W	1,805.63
Glavin Francis Jr & Mary Jo-Ann	1,991.39	Gould Charles E Jr	2,261.48
Gleason Christina Trustee	1,493.70	Goulet Dennis H	2,699.57
Glickman Theo	2,077.94	Gourley Margaret D Trustee	12,532.91
Goedecke William S & Janet	6,267.09	Grady E Russell Jr & Julie B	1,827.82
Goedecke Wm S & Janet C	1.27	Graesser Carl F Jr	2,700.21
Gogos Susan V	622.59	Graham David J & Debra B	2,479.57
Goldenfarb Barbara J & Howard A	19,302.76	Graham Jay R & Gallagher Maureen	2,388.91
Goldenfarb Howard A	4,004.34	Graham Peter D & Gretchen R	2,293.18
Gomez Jeanne	2,166.38	Graham Susan Co-Trustee	2,718.59
Gomez Robert & Cynthia	2,542.97	Grana James & Kawadler M John Trustees	1,478.49
Gonnella Lisa C & Anthony J	2,219.63	Granetz Marc D & Kristine K	26,745.92
Gonneville Maurice G & Priscilla J	2,023.09	Gray Carol Ruth	55.16

Gray Carol Ruth	1,047.37	Hall Karen E	2,094.74
Gray Donald K Trustee	2,001.54	Halle Neil A	1,672.49
Gray Donald K Trustee	2,813.06	Halliwell Denis P & Jeanne	1,898.83
Gray Eugene R	10,296.16	Hamilton Daniel W & Bogdan Gerald J	1,592.61
Gray Eugene R	372.79	Hammel Clifford P & Betsy	888.23
Gray Eugene R & Constance S	3,089.48	Hamrock William F & Anne T	2,265.28
Gray Robert III	1,556.47	Hanagan Julie A & Leonard Daniel	3,254.96
Gray Robert Jr & Maureen Co-Trustees	3,313.92	Hanby Ronnie B	2,376.87
Graydon Regina S	5,234.30	Hand Ann R & Jeffrey	881.89
Gray-Gibson Wendy	1,631.92	Hand Jeffrey M & Ann R	2,410.47
Greasser Natalie H	5,419.43	Handlen Mary & Lamontagne Frances	88.13
Great America Leasing Corp	3.17	Handlen Frank W	4,295.98
Great Hill Development LLC	1,998.37	Handlen Mary C & Curran David M	1,639.52
Greco Carol Anne & Douglas Alan	1,113.30	Handler Kenneth L & Lauren Teel	4,991.48
Green David & French Jean Trustees	5,353.50	Hanify Elizabeth H	2,534.10
Green Frank T	3,645.50	Hanify John D	6,262.02
Green Marine Corporation	677.11	Hanley Margaret A	2,259.58
Green Sandra Ann Co-Trustee	3,469.88	Hanna Linda B & Steven R	4,907.79
	2,906.89	Hannaford Grazyna	
Greenberg Family Trust			2,309.66
Greene David E	18,600.93	Hannon Patricia A Trustee	2,906.89
Greene Patricia L	3,070.46	Hanscom Vincent P	103.34
Greene Richard F Trustee	1,472.78	Hanson Carol A	859.70
Gregoire Norman H	593.42	Hanson Dana & Audrey	779.19
Gregory Living Trust	9,624.12	Hanson Gale M	1,468.98
Grekin Gaby L	1,590.07	Hanson Theodora B & Stephen M	4,931.89
Grenier Dana R & Lori A	3,902.27	Hanson Theodora B & Stephen M	1,285.75
Griffin Frederick W Jr & Martha M	5,334.48	Harborside Hospitality LLC	1,216.65
Grimaldi John & Catherine C	5,607.73	Harborside Hospitality LLC	46.73
Grimmer Mary	2,098.54	Harborside Hospitality LLC	6,037.58
Grindle Alden R & Donna M	35.50	Harcourt John Jr & Sue Ellen T	4,157.14
Grindle Alden R & Donna M	1,080.34	Harding Robert	985.24
Griswold Lee F & Cooke Rosanne S	2,227.88	Harding Warren A & Casey Linda A	1,034.05
Groman Elizabeth L	2,461.19	Harding Warren A & Casey Linda A	57.69
Groman Henry Jr Phillip & Elizabeth	5,685.71	Hargreaves Kip	997.28
Groman Henry N Jr & Elizabeth L	14,781.71	Harke Lance A & Alison C	1,782.17
Gronberg Katherine & Kevin	2,179.69	Harlow Michael	1,077.80
Groom Evelyn M	12,157.58	Harmon Loren B	2,059.23
Grover Rowena M & J Roger	1,420.16	Harmon Marcia S	3,212.48
Guay Kathryn Ann	2,963.32	Harmon Neil L & Geraldine M	885.06
Guldberg Alexandra B Trustee	10,218.18	Harmon Paula S	1,335.20
Gulf Coast Commercial Corp	3,610.00	Harmon William E & Schweitzer Diane	3,057.78
Gundling Barbara R & Gerard & Peter	1,198.26	Harms Mark T & Lucas Karen L	2,184.13
Gunn Richard L & Frances Trustees	3,626.48	Harper Marguerite J Revocable Trust	2,350.87
Gunther Lisa C	1,571.69	Harriman George A & Shirley M	1,630.65
Gurski Kimberly A & John E	1,660.45	Harriman Stephen J & Jean	1,690.24
	327.14		2,117.56
Gustin Joanne K	3,585.90	Harrington Anne B & Paul A	
Gustin Joanne K	,	Harrington Everett C & Dorothy L	1,330.13
Gustin Joanne K & Michael M Trustees	9,636.17	Harrington Timothy	1,908.34
Gutermann Cynthia	287.20	Harrington Timothy	4,659.27
Gutermann Peter	292.91	Harrington Timothy	1,919.12
Gutermann Peter & Cynthia	4,747.39	Harrington Ward	680.92
Guthrie William A Trustee	2,667.87	Harris Robert F & Cecile A Trustees	3,440.08
Guyer Carroll & Gail	40.58	Harrison Lisa Rogers	1,481.02
Hagens Elizabeth A	1,599.58	Haslam Barbara A	4,042.38
Haggerty John L Trustee	2,376.23	Hass Michael & Ronni	2,144.19
Hale Barbara J	1.97	Hastings Edwina D Trustee	9,780.08
Hale Barbara J	2,195.54	Hatch Nancy J	2,042.75
Haley Timothy M & Lynanne N	4,426.59	Hatch Paula	2,106.15
Hall Anthony J & Tracy L	1,602.12	Hathaway W John & Sue-Ellen	3,236.57
Hall David S & Suzanne B	2,616.52	Hathaway W John & Sue-Ellen	1,254.69
Hall Edward R & Anneliese Z	3,041.93	Hauslohner Emily W & Adams Douglas P	4,772.12
Hall Jonathan S	2,536.00	Haver Judy & Walter	55.67
	•	•	

Hawco Martha	1,387.83	Hios Hospitality LLC	82.42
Hay David W & Brown Sheila I	3,705.10	Hios Hospitality LLC	6,669.05
Haydock Tom M & Linda	1,739.06	Hios Hospitality LLC	313.01
Hayes Frances L Trustee	1,880.44	Hios Hospitality LLC	182.28
Hayes Frances L Trustee	67.20	Hios Hospitality LLC	228.75
Hayes John T & Cynthia E	1,866.50	Hirschhorn Mark K	2,896.11
Hayes Patricia A & Ronald J	2,411.10	Hirst Derek & Sallyann	559.82
Hayes Sharon K & Paul J Trustees	10,455.93	Hirst Donald J & Sallyanna	1,977.45
Hayes Timothy F & Valorie R	19,653.37	Hirst John R & Katherine	1,674.39
Hayes William J & Sousa Lorraine H	1,332.67	Hirst Jolene & Leach Gail	931.98
Haynes Frederick & James A	128.70	Hirst Shayne	919.93
Hays James M & Louise H	3,343.08	Hirst Zachary C	1,611.63
HDC New England Inc	89.84	Hitz John F & Judith B	6,423.69
HDC New England Inc	3,435.01	Hobson Harold F Jr & Barbara Ann	1,858.25
Heaphy Lois	5,088.48	Hockman Katherine	3,573.22
Heartz Eldon W	193.37	Hoff Peter B & Judith A	3,833.80
Heartz Eldon W	3,407.75	Hogan Paul J & Fitzgerald Geralyn	4,730.27
Heaton Robert C & Alice M Trustees	2,847.93	Holbrook David H & Janice	1,537.45
Heaven Marshall H & Maryann	6,401.50	Holbrook Donald A	1,495.61
Heffernan Edwin James Et Al	644.78	Holbrook Donald A & Mitzi	313.83
Heffernan Timothy Patrick	668.24	Holbrook Kendrick W Jr	1,354.86
Heinemann David L & Leslie M	800.74	Holden David J & Jean M	1,554.57
Hellstrom Douglas F & Julie K	2,714.79	Holden David J & Jean M & Janis Marie	3,590.98
Helms Susan & Male Deborah C Et Al	2,392.08	Holden Jean M & David J	3,869.30
Heminway Elizabeth R	4,041.75	Holdsworth Arthur C III	3,237.84
Henderson Paul F & Lisa A	5,020.01	Holdsworth Arthur C III	1,753.64
Hendrick James R	6,537.81	Hollan Roger O & Edith	11,767.67
Henke Lucy L	4,350.51	Hollingsworth Margaret T	448.24
Hennessey Vincent E & Mary F	2,262.11	Hollingsworth Margaret T	2,187.30
Hennessy Paula D	507.20	Hollingsworth Margaret T	48.82
Hennessy William J & Barbara K	3,402.04	Holt Karen E	3,741.87
Hennig William W & Carol	13,465.53	Holtham Megan E	907.25
Henriksen Marie Birkemose	11,363.82	Holtz Herbert L Trustee	2,890.41
Henriksen Marie Birkemose	5,359.84	Homa Dennis P & Nancy S	11,651.02
Henriksen Marie Birkemose	898.38	Homer Chester E III & Shirley B	7,175.61
Henriksen Marie Birkemose	60.86	Homme Anne R	2,540.44
Henriksen Marie Birkemose	866.68	Homsey Samuel & Kelly	11,633.27
Henry Janet & Moore Vernon L	2,396.52	Hopkins Cynthia L	639.07
Herlihy James W & Rebecca P	5,233.67	Hopkins Cynthia L & Dorothy B	2,111.22
Herman Allegra	7,937.05	Hopkins Paul G	1,391.63
Herron Robert R & June T	3,357.03	Hopkins Raymond E & Judith L	3,545.96
Hetz Edwin David & Elizabeth Jc Trustees	7,105.87	Houlihan Barbara A & Timothy P	1,486.73
Hetz Edwin David & Elizabeth Jc Trustees	26,477.11	Houston Jane B	1,446.79
Hickey Matthew J & Kathleen F	675.21	Houtz Harry James & Nancy	1,442.98
Higgins Shawn & D Sarah	1,865.86	Howard James B & Anne W	3,048.27
High Point Farms Homeowners Association	142.65	Howarth Charles S & Christine M	1,467.08
High Point Farms Homeowners Association	148.99	Howarth Robert E & Jeanne	3,081.24
High Point Farms Homeowners Association	128.70	Howes James E & Frederick E & Sally-Ann	2,272.89
High Point Farms Homeowners Association	56.43	Hsieh Sheng-Ju	957.97
Highbarger Morey A & Jennifer E	2,435.83	Hsu Chia Fu	5,108.77
Hikade Mary Ellen	1,343.45	Huber Donald K & Sally H	2,691.33
Hildreth Russell	2,271.62	Huff Donald E & Joyce E	1,725.11
Hill Barbara A & Pollard Laurel L	2,814.33	Huff Lyman P	554.12
Hill Laurence R	1,568.52	Huff Lyman P & Louise C	2,726.83
Hill Patrick E	4,997.82	Huff Lyman P & Louise C	3,866.13
Hill Shane R & Crystal	355.04	Huff Mary Frances Foye Life Estate	3,839.50
Himmelman Harold & Bonnie B	4,338.46	Hughes David	1,533.65
Hinckley Suzanne	2,688.16	Hughes David & Tracy	1,708.63
Hinds Annie & Joyce	2,153.70	Hughes David L J & Tracy L A	2,427.59
Hios Hospitality LLC	17,372.87	Hughes David L J & Tracy L A	1,583.73
Hios Hospitality LLC	13,729.90	Hughes Dorsey F Jr	3,384.29
Hios Hospitality LLC	22,304.75	Hultgren Gary W & Joan M	2,260.21

Hultgren Kenneth J & Carol A	2,705.28	Jenkins David W & Diane	701.20
Hunt Ralph M & Dianne C	1,719.41	Jenkins David W & Diane	2,141.65
Hunter Robert N & Elizabeth A	3,161.76	Jenkins David W & Diane	884.43
Hurin Jason P	611.18	Jenkins David W & Diane	303.05
Hussey Kathryn A	3,331.04	Jenkins David W & Diane	2,199.35
Hutchins Burleigh M Jr	263.11	Jenkins David W & Diane	4,044.92
	591.52		63.40
Hutchins Dexter C & Burleigh M Jr		Jenkins David W & Diane	
Hutchins Edward W & Christina M	1,246.44	Jenkins David W & Diane	2,575.94
Hutchins Edward W li & Christina	1,661.71	Jenkins David W & Diane	2,737.61
Hutchins Herbert H & Clara May	1,304.14	Jenkins Diane W	1,181.14
Hutchins Jon E & Katherine A	1,621.14	Jenkins Jessica D & West Andrew M	2,047.82
Hutchins Joyce H Trustee	2,069.38	JJCN Properties LLC	852.10
Hutchins Kenneth	40.64	JJW Hauer LLC	12,986.86
Hutchins Kenneth E	62.13	Job Robert IV & Amy G	2,288.74
Hutchins Kenneth N & Janice M	1,770.13	Jodoin Richard W & Janet S	2,271.62
	2,605.74	Joel William L li	9,145.45
Hutchins Loretta M & Timothy L			
Hutchins Maurice B & Patricia	36.77	John Nagle Company	394.35
Hutchins Maurice B & Patricia	382.94	Johnsen Elizabeth S	3,436.28
Hutchins Maurice B & Patricia	394.98	Johnson David L & Amy B	1,318.72
Hutchins Maurice B & Patricia	2,037.68	Johnson Dean & Holly B	2,098.54
Hutchins Michael A & Ann	1,884.88	Johnson Dean C & Denyse D	1,471.51
Hutchins Nicole T & Michael W	1,138.03	Johnson Donald J	3,361.47
Hutchins Patricia S	404.49	Johnson Douglas R & Barbara M	6,415.45
Hutchins Patricia S	398.79	Johnson Elizabeth	4,777.19
Hutchins Victor W & Pamela	1,373.24	Johnson Family Maine Realty Trust	4,185.03
Hutchins Victor W & Pamela G	689.16	Johnson Katherine R	3,108.50
Hutchins Victor W Jennie & Kenneth	533.83	Johnson Patricia C & Curtis C	495.15
Hutchins William J	256.77	Johnson Paul & Evelyn L	2,941.13
Hynes John C Jr	472.96	Johnson Richard A & Christine A	3,096.46
Ikon Office Solutions Inc	1.27	Johnson Steven G & Rosell F	6,626.57
Inglesi Maria A	5,129.69	Johnson Todd L Sr	588.99
Inglesi Raymond	1,486.73	Johnson Walter C & Patricia	1,784.71
Inglis John H & Elizabeth S	4,330.22	Johnston Arthur R Jr & Janet R	3,506.02
Inglis Marilyn M Trustee	1,803.10	Johnston Douglas & Cornelia N Perkins	3,225.16
Ingwersen Henry L	1,344.08	Johnston Heather M	888.87
Inniss Melissa H	3,700.02	Jones Ann Fairbanks	1,938.77
Inniss Michael	22.19		1,683.90
		Jones David B & Mary Elizabeth Trustees	
Inoue Naoto	1,221.08	Jones Katherine E Living Trust	4,722.67
Inoue Naoto	730.37	Jones Katherine E Trustee	5,808.71
Inoue Naoto	375.96	Jones Robert & Deborah	3,308.21
Inoue Naoto & Susan R	3,990.40	Jones Sabra R	2,432.02
Isaksen Robert J & Janie V	1,599.58	Jones Sabra Rowell	3,308.85
Ivancevic Walter C Trustee	5,217.19	Jordan Bruce N & Kathi	4,715.69
Ives Barbara C Trustee	1,842.40	Jordan Joan C	3,208.04
Ives Cordelia I	1,760.62	Jordan Thomas G & Gatto Carl V	16,535.99
Ivey Philip M & Rebecca E	6,293.72	Jose David R Et Al	4,782.90
J A Gates Company LLC	2,091.57	Joshi Anne C	4,324.51
J Y F Inc	14,760.15	Josselyn-Rose Leslie A	3,175.71
Jackson Valerie P Trustee	2,181.59	Josselyn-Rose Leslie A Trustee	10,833.16
	1,975.54		4,903.99
Jacob Gabriele K		Jourdan David W & Lynn R	
Jakmar Real Estate Inc	3,472.42	Joyce William D & Linda A	3,839.50
James David E & Lisanne A	1,418.26	JRD LLC	393.08
James Lisanne A & David E	7,420.97	Judge Stephen D	2,882.16
Jandl Margaret M	10,979.61	Juhlin John & Joan	1,094.92
Jandl Margaret M	1,013.77	Julian Nancie M	7,792.49
Jandl Margaret M	1,070.19	Junker Hildegard I	4,604.74
Janelle Mark A & Norma Jean	1,271.17	Junker Joan T & William A Jr	5,735.16
Jasin Family Realty Trust	5,591.88	Junker William A & Maria	4,891.94
JCL Inc	3,905.44	Juressen Adele H	1,242.01
JDMSK Inc	2,771.21	Jurga Stanley M & Carol E	3,685.44
Jellison John L	1,045.47	JYF Corp	108.60
Jenkins David W	3,194.73	Kaemmer Frederick C Revocable Trust	2,847.93
OCHMINO DAVIO VV	3,134.73	Machiner Frederick o Kevocable Hust	2,041.93

Kane Robert M & Cheryl	1,865.23	King Fredrick P Jr	3,490.80
Karalus Ronald R & Jo-Ann	5,473.96	King James W Jr & Debra J	630.20
Kasprzak Stephen M & Paula J	8,702.28	King John Et Al	1,404.31
Kassirer Jerome P & Sheridan L	3,325.96	King John Et Al	2,177.79
Kast Elizabeth R Trustee	4,675.12	King John G Trustee	3,335.47
Katsimpas Charles & Diane	2,166.38	King John T li & Helen F	3,333.57
Katz Arnold S	1,202.06	King Karen A	1,304.14
Katz Eric S & Joanne R Trustees	8,758.71	King Marion Crichton	5,307.21
Katz Joanne R	32,725.18	King Robert E & Dorothy Trustees	5,435.28
Katz Marla J	23,858.69	King's Cottage LLC	4,848.20
Kay Aileen	2,276.69	Kings Wharf Ltd	11.60
•			
Keating Sally R	3,491.44	Kingsbury Edward A & Mary K	3,554.84
Keating Sally R	3,019.11	Kingsbury Nicholas N	1,067.02
Keating Sally R	2,614.62	Kingsley Dana W & Margaret J Trustees	3,656.28
Keefe Joyce E	1,633.18	Kingsley Francis F & Gail P	3,008.33
Keithley James H Sr & Linda	616.25	Kingsley Francis F & Gail P	84.32
Kellar Doris E	3,391.27	Kingston John S & Jenifer	4,912.87
Kellett Alicia N	1,139.93	Kingston John W & Carol A	3,734.89
Kellett Mark	2,993.75	Kingston Linda R	2,970.29
Kelley Eunice M & Carleton Sharon E Trustees	6,026.80	Kingston Thomas P & Lana S	10,922.55
Kelley Marguerite R	4,682.09	Kinney Deborah J	9,587.98
Kelley Martha & Michael	563.63	Kinney Deborah J	1,505.12
Kelley Martha A & Michael W	1,414.45	Kirby Margaret A	4,830.45
Kelley Richard M Trustee	7,272.61	Kirsch James H Revocable Trust	1,964.77
	3,504.75		4,680.19
Kelley Richard S Trustee		Klein Realty Trust	
Kelly Ann M	1,078.43	Klemer Benjamin P & Sue A	1,078.43
Kelly Judith L Havens	60.23	KIh Exports/Imports LLC	1,798.02
Kelly Richard & Sharon A	3,097.09	Kling David R & Nancy P	3,463.54
Kember Robert F	2,698.94	Knapp Mark F & Sally Cargill	1,113.94
Kempinski Heidi M & Matt	1,632.55	Knight David C & Gormley Michele J	1,924.19
Kenneally James & Otts Mary E	3,325.33	Knowles Robert W	1,523.50
Kennebunk River Club	8,862.05	Knox Elizabeth H & Francis V Jr	1,931.16
Kennebunk River Club	1,256.59	Knox Janis B	2,137.21
Kennebunk River Club	3,157.32	Knox Thomas V & Helen B	1,087.94
Kennebunk River Club	6,058.50	Knox Thomas V & Helen B	36.14
Kennebunk River Club	22.00	Knudsen Jay M	5,669.23
Kennebunk River Club	14.27	Koch Gary A Trustee	29,730.16
Kennebunkport Inn	146.96	Koehler Ann R Trustee	7,937.05
Kennebunkport Marina	12,406.75	Koester David M & Grant Mary Jane	1,844.94
Kennebunkport Marina LLC	23.46	Koffs Richard L & Kathleen Ann	3,940.31
	2,244.36		
Kennedy Martha C	•	Kohl Helmut & Janet	1,805.63
Kennedy Michael C	1,361.20	Konrad Richard N	1,919.75
Kennedy Michael P & Kathy N	2,939.86	Korobkin Steven M & Ellen M	4,072.82
Kennedy-Jones Heather A	760.17	Koshis Thomas P & Susanne C	550.31
Kenneway Seth C & Alison Z	1,609.09	Kotz Joan S Trustee	3,502.22
Kennybeck Trust	4,715.69	K-Port Natural Spring Water	49.45
Keough Edward T & Beverly A	1,819.58	Kraeuter Carol S	2,245.63
Kern Barbara H	1,866.50	Kraeuter John N	4,419.61
Ketzler Mark D & Roy Camille F	6,735.62	Kraeuter John N & Carol	2,350.87
Kew Rauni S	7,402.58	Kraeuter John N & Carol	2,245.63
Kezar Lynn M	3,159.86	Kraeuter Norman Trustee	2,244.99
Kezar Thomas J	828.00	Kramer Berri	4,971.83
	6.85	Kratovil Rose	1,174.17
Kienia Terry			
Kiezulas Charles	2,054.79	Kravetz Gary J & Audrey L	4,409.47
Kilcoyne Brendan J Et Al Trustees	2,712.25	Kre Associates One LLC	1,811.97
Killybegs LLC	5,645.14	Kre Associates One LLC	626.39
Kimball Jed K	1,429.67	Kre Associates Three LLC	890.77
Kimball Michael S	2,872.65	Kre Associates Three LLC	596.59
King Bruce A	9,115.65	Kre Associates Three LLC	10,306.30
King Bruce A & Judith S	11,049.99	Kre Associates Three LLC	2,879.63
King Bruce E	1,747.30	Kreiser Elizabeth H & Siegler Hansjoerg	5,865.13
King Dorothy J	1,411.28	Krieg David & Julia M	4,562.90
-	•	•	,

Krieg Julis M Kroustallis Konstantinos				
Kublak Katherine & Faith 3,969.47 Largey Elizabeth A 2,672.31 Kudaroski Mary C Trustee 4,240.19 Larchelle Peter M 3,773.57 Kudaroski Mary C Trustee 4,240.19 Larchelle Peter M 3,773.57 Kudas Hotel Company LLC 5,304.04 Lavarlee William S n. & Andrea M 1,496.24 Kudas Jacek & Sharry 8,058.14 Laver Brian D 2,023.73 Kudas Jacek & Sharry 8,058.14 Laver Brian D 2,023.73 Kudas Jacek & Sharry 8,058.14 Laver Brian D 2,023.73 Kudas Hospitality LLC 6,674.75 Leach Kanfrey Heirs 1,220.08 Kudos Hospitality LLC 5,674 Leach Kanfrey Heirs 1,220.08 Kudeh Indek Kristen J 2,350.24 Leach Shirley H 394.52 Kulas Neg Lein Living Trust 5,340.18 Leach Shirley H 394.52 Kulas Neg Lein Living Trust 5,340.18 Leach Shirley H 394.52 Kushan Per Brad Living Trust 5,240.18 Leach France J Grades F & Mary Susan Life Estate 2,884.70 Kusha May Eeth 2,099.33 Leash Charles F & Mary Susan	Krieg Julia M	1,914.05	Lapalme Stephen & Joann	4,668.14
Kublak Katherine & Faith 3,969.47 Largey Elizabeth A 2,672.31 Kudaroski Mary C Trustee 4,240.19 Larchelle Peter M 3,773.57 Kudaroski Mary C Trustee 4,240.19 Larchelle Peter M 3,773.57 Kudas Hotel Company LLC 5,304.04 Lavarlee William S n. & Andrea M 1,496.24 Kudas Jacek & Sharry 8,058.14 Laver Brian D 2,023.73 Kudas Jacek & Sharry 8,058.14 Laver Brian D 2,023.73 Kudas Jacek & Sharry 8,058.14 Laver Brian D 2,023.73 Kudas Hospitality LLC 6,674.75 Leach Kanfrey Heirs 1,220.08 Kudos Hospitality LLC 5,674 Leach Kanfrey Heirs 1,220.08 Kudeh Indek Kristen J 2,350.24 Leach Shirley H 394.52 Kulas Neg Lein Living Trust 5,340.18 Leach Shirley H 394.52 Kulas Neg Lein Living Trust 5,340.18 Leach Shirley H 394.52 Kushan Per Brad Living Trust 5,240.18 Leach France J Grades F & Mary Susan Life Estate 2,884.70 Kusha May Eeth 2,099.33 Leash Charles F & Mary Susan	Kroustallis Konstantinos	26.31	Lapp Robert William Jr & Long Jennifer	2,045.92
Kudaroski Jane & Taylor Lise 3.587.17				
Kudarsk Mary C Trüstee				
Kudas Hotel Company LLC				
Kudas Jacek & Sharry 8,086.14 Laveny Brian D 2,023.73 Kudas Jacek & Sharry 8,085.14 Lavino Bavd L 1,880.10 Kudas Jacek & Sharry 6,837.06 6,837.06 1,880.10 Kudas Marek 6,637.06 6,637.06 Leach Hartley Heirs 1,220.68 Kudos Hospitality LLC 6,74.75 Leach Kinder H & Sarver Jill I 1,349.79 Kudos Hospitality LLC 5,74 Leach Shifley H 1,239.79 Kuehnle Kristen J 2,350.24 Leach Shifley H 1,262.29 Kuehnle Kristen J 1,570.42 Leach Shifley H 934.52 Kuehnle Kristen J 2,212.03 Leaf Financal Corporation 53.45 Kushner F Harrold Living Trust 2,212.03 Leaf Financal Corporation 53.45 Kushner F Harrold Living Trust 2,248.11 Leady Charles F & Mary Susan Life Estate 2,884.70 Kusha Mary Beth 2,909.33 Lebrum Erick S & Katherine W 2,104.22 Kraka Mary Beth 2,950.31 Ledges A Ocean Avenue LLC 2,379.40 Kyraka Mary Beth 2,960.32 Ledges A Ocean Avenue LLC				
Kudas Jacek & Sharry 8,068.14 Lawinodieru Jean Paul 9,669.77 Kudas Jacek W & Marrek 6,387.06 Leach Hartley Heirs 1,280.68 Kudas Marek 6,837.06 Leach Hartley Heirs 1,280.68 Kudos Hospitality LLC 56.74 Leach Kindert H & Sarver Jill I 1,249.79 Kuchnie Kristen J 2,350.24 Leach Shridey H 93.45 Kuehne Kristen J 1,570.42 Leach Shridey H 93.45 Kuehne Kristen J 2,210.23 Leach Shridey E & Alary Susan Life Estate 2,884.70 Kuun Thomas T Jr & Rosemary 2,210.31 Lealey Charles F & Nary Susan Life Estate 2,884.70 Kuun Thomas T Jr & Rosemary 2,281.11 Leblanc James A & Pamela J Trustees 2,43.38 Kvata Mery Beth 3,40.18 Leblanc James A & Pamela J Trustees 2,43.38 Kyala Mary Beth 5,45 Ledges Al Ocean Avenue LLC 2,377.79 La Flammer Donald N & Janice 879.99 Ledges Al Ocean Avenue LLC 2,335.66 Labine Herry G III 3,534.55 Ledges Al Ocean Avenue LLC 2,335.66 Labine Herry G III 3,534.55 <td></td> <td></td> <td></td> <td></td>				
Kudas Jacek W & Mariek 2.313.47 Lavio David J 1,888.01 Kudas Marek 6.837.06 Leach Hartley Heirs 1,280.68 Kudos Hospitality LLC 6.674.75 Leach Kinder H & Sarver Jill I 1,349.79 Kushen Kisten J 2.350.24 Leach Raymond D & Linda 1,282.68 Kushen Kisten J 1,570.42 Leach Shirley H 394.52 Kushen F Harold Living Trust 2,280.24 Leaf Financial Carporation 5,32.2 Kuula Thomas T Jr & Rosemary 2,288.11 Leblar Calames A & Pamela J Trustees 2,43.38 Kvaka Mary Beth 5,45 Ledisca Calames A & Pamela J Trustees 2,43.38 Kvaka Mary Beth 5,45 Ledisca Calames A & Pamela J Trustees 2,43.38 Kvaka Mary Beth 5,45 Ledisca Calames A & Pamela J Trustees 2,43.38 Kvaka Mary Beth 5,45 Ledisca Calames A & Pamela J Trustees 2,43.38 Kvaka Mary Beth 5,45 Ledisca Katherine W 2,014.22 Kvaka Mary Beth 6,45 Ledisca Katherine W 2,014.22 Kvaka Mary Beth 6,45 Ledisca Katherine W				
Kudas Marek 6,837.06 Leach Hartley Heirs 1,280.68 Kudos Hospitality LLC 6,674.75 Leach Kinder H & Sarver Jill I 1,289.79 Kushne Kristen J 2,250.24 Leach Raymond D & Linda 1,282.29 Kuehnle Kristen J 1,570.42 Leach Shirley H 394.52 Kushner F Harold Living Trust 2,310.20 Leaf Financial Corporation 5,32 Kull Thomas T Jr & Rosemary 2,288.11 Leaf Financial Corporation 3,22 Kwak Mary Beth 2,909.91 Lebrum Enick S & Katherine W 2,043.38 Kyae John M & Deborah 3,048.91 Ledges At Ocean Avenue LLC 2,379.40 Kyra John M & Beborah 3,048.91 Ledges At Ocean Avenue LLC 2,377.90 Lachiner Serah K & Paul G 4,959.69 Ledges At Ocean Avenue LLC 2,335.61 Lachace Sarah K & Paul G 4,959.60 Ledges At Ocean Avenue LLC 2,335.61 Lachico Denis A & Mary Ellen H 1,250.86 Ledges At Ocean Avenue LLC 2,355.11 Lacroir Denis A & Mary Ellen H 1,250.86 Ledges At Ocean Avenue LLC 2,355.61 Lachico Locan Avenue LLC 2,356.66 </td <td>Kudas Jacek & Sharry</td> <td></td> <td>Lavimodiere Jean Paul</td> <td></td>	Kudas Jacek & Sharry		Lavimodiere Jean Paul	
Kudos Hospitality LLC 6,674.75 Leach Kinder H & Sarver Jill I 1,349.79 Kudos Hospitality LLC 5,674 Leach Raymond D & Linda 1,282.29 Kuehnle Kristen J 2,350.24 Leach Shrifley H 394.52 Kuehnle Kristen J 1,570.42 Leach Shrifley H 343.52 Kuun Thomas T Juring Trust 2,212.03 Leafr Financial Corporation 3,32 Kuun Thomas T Juring Rosemary 2,288.11 Leafy Charles F & Mary Susan Life Estate 2,884.70 Kusha Mary Beth 5,45 Leades A Charles F & Mary Susan Life Estate 2,043.38 Kvaka Mary Beth 5,45 Ledges At Coean Avenue LLC 2,377.90 Kyne John M & Deborah 3,048.91 Ledges At Coean Avenue LLC 2,377.79 La Flamme Donald N & Janice 879.99 Ledges At Coean Avenue LLC 2,335.61 Lasasse Kenneth R & Beverly A 3,077.51 Ledges At Ocean Avenue LLC 2,355.31 Lachlacto Judith A & Alexander M 4,496.96 Ledges At Ocean Avenue LLC 2,355.31 Lacrick Denis J & Mary Ellen H 1,250.88 Ledges At Ocean Avenue LLC 2,355.81 La	Kudas Jacek W & Marek	2,313.47	Lavoie David J	1,680.10
Kudos Hospitality LLC 6,674.75 Leach Kinder H & Sarver Jill I 1,349.79 Kudos Hospitality LLC 5,674 Leach Raymond D & Linda 1,282.29 Kuehnle Kristen J 2,350.24 Leach Shrifley H 394.52 Kuehnle Kristen J 1,570.42 Leach Shrifley H 343.52 Kuun Thomas T Juring Trust 2,212.03 Leafr Financial Corporation 3,32 Kuun Thomas T Juring Rosemary 2,288.11 Leafy Charles F & Mary Susan Life Estate 2,884.70 Kusha Mary Beth 5,45 Leades A Charles F & Mary Susan Life Estate 2,043.38 Kvaka Mary Beth 5,45 Ledges At Coean Avenue LLC 2,377.90 Kyne John M & Deborah 3,048.91 Ledges At Coean Avenue LLC 2,377.79 La Flamme Donald N & Janice 879.99 Ledges At Coean Avenue LLC 2,335.61 Lasasse Kenneth R & Beverly A 3,077.51 Ledges At Ocean Avenue LLC 2,355.31 Lachlacto Judith A & Alexander M 4,496.96 Ledges At Ocean Avenue LLC 2,355.31 Lacrick Denis J & Mary Ellen H 1,250.88 Ledges At Ocean Avenue LLC 2,355.81 La	Kudas Marek	6,837.06	Leach Hartley Heirs	1,280.68
Kudos Hospitality LLC 56.74 Leach Raymond D & Linda 1,262.29 Kuehnle Kristen J 1,570.42 Leach Shirley H 934.52 Kuehnle Kristen J 1,570.42 Leaf Friancial Corporation 53.32 Kullaway Living Trust 2,210.31 Leafly Charles F & Mary Susan Life Estate 2,881.71 Kuun Thomas T Jr & Rosemary 2,288.11 Lease Comm Corp 34.2 Kuun Thomas T Jr & Rosemary 2,288.11 Lease Charles F & Branel J Trustees 2,843.38 Kvaka Mary Beth 2,990.93 Lebrum Enck S & Kathenne W 2,014.22 Kyrae Lohn M & Deborah 3,048.91 Ledges A Coean Avenue LLC 2,377.49 La Flamme Donald M & Janice 879.99 Ledges A Coean Avenue LLC 2,377.79 La Eabrie Henry G III 3,534.55 Ledges A Coean Avenue LLC 2,355.61 Lachance Sarah K & Paul G 4,969.96 Ledges A Coean Avenue LLC 2,355.61 Lacho S Ledges A Losen Avenue LLC 2,345.81 Ledges A Coean Avenue LLC 2,345.81 Lacroix Denis J & Mary Ellen H 1,250.88 Ledges A Coean Avenue LLC 2,355.61 Ladroux Revi	Kudos Hospitality LTC			
Kuehnle Kristen J 2,350.24 Leach Shifrey H 934.52 Kuehnle Kristen J 1,570.42 Leaf Financial Corporation 53.32 Kullaway Living Trust 2,212.03 Leahy Charles F & Mary Susan Life Estate 2,884.70 Kushner F Harold Living Trust 5,340.18 Leaby Charles F & Mary Susan Life Estate 2,884.70 Kusha Mary Beth 2,083.31 Leblan Endage A & Pamela J Trustees 2,043.38 Kvaka Mary Beth 5,45 Ledges At Ocean Avenue LLC 2,374.79 Kyrak John M & Deborah 3,048.91 Ledges At Ocean Avenue LLC 2,337.69 La Flarme Donald N & Janice 879.99 Ledges At Ocean Avenue LLC 2,335.60 Lacasse Kenneth R & Beverty A 3,407.75 Ledges At Ocean Avenue LLC 2,355.31 Lacasse Kenneth R & Beverty A 4,491.69 Ledges At Ocean Avenue LLC 2,355.31 Lacasse Kenneth R & Beverty A 4,491.69 Ledges At Ocean Avenue LLC 2,355.31 Lachiatto Judith A & Alexander M 4,491.69 Ledges At Ocean Avenue LLC 2,355.31 Lachiatto Judith A & Selexander M 1,250.88 Ledges At Ocean Avenue LLC 2,360.38<				
Kuehnle Kristen J 1,570.42 Leaf Financial Corporation 533.2 Kullaway Living Trust 2,212.3 Leafly Charles F & Mary Susn Life Estate 2,884.70 Kushner F Harold Living Trust 5,340.18 Leasecomm Corp 3,42 Kun Thomas T Jr & Rosemary 2,288.11 Leasecomm Corp 3,42 Kvaka Mary Beth 2,090.93 Lebrun Einck S & Katherine W 2,014.22 Kvaka Mary Beth 5,45 Ledges At Ocean Avenue LLC 2,377.49 La Flamme Donald N & Janice 879.99 Ledges At Ocean Avenue LLC 2,335.61 Labrie Henry GIII 3,534.55 Ledges At Ocean Avenue LLC 2,355.31 Lacroix Denis J & Mary Ellen H 3,407.75 Ledges At Ocean Avenue LLC 2,355.31 Lachacce Sarsh K & Paul G 4,499.66 Ledges At Ocean Avenue LLC 2,355.31 Lacroix Denis J & Mary Ellen H 1,250.88 Ledges At Ocean Avenue LLC 2,355.61 Ladroix Denis J & Mary Ellen H 1,250.88 Ledges At Ocean Avenue LLC 2,455.29 Ladroix Denis J & Mary Ellen H 1,250.84 Ledges At Ocean Avenue LLC 2,245.29 Ladroix				
Kullaway Living Trust				
Kushner F Harold Living Trust 5.340.18 Leasecomm Corp 3.42 Kusun Thomas J ru's Rosemary 2.281 Leblanc James A 8 Pamela J Trustees 2.043.38 Kvaka Mary Beth 2.090.93 Lebrun Erick S & Kathenne W 2.014.22 Kvrak Mary Beth 3.048.91 Ledges At Ocean Avenue LLC 2.377.49 La Flamme Donald N & Janice 879.99 Ledges At Ocean Avenue LLC 2.357.60 La Flamme Donald N & Janice 879.99 Ledges At Ocean Avenue LLC 2.355.61 Lachas Sarah K & Paul G 4.969.96 Ledges At Ocean Avenue LLC 2.355.61 Lachance Sarah K & Paul G 4.969.96 Ledges At Ocean Avenue LLC 2.355.61 Lacroix Denis J & Mary Ellen H 1.250.88 Ledges At Ocean Avenue LLC 2.355.61 Lacroix Denis J & Mary Ellen H 1.250.88 Ledges At Ocean Avenue LLC 2.345.86 Ladrotw Fardford 2.012.32 Ledges At Ocean Avenue LLC 2.365.21 Laffarme Michael 1.197.63 Ledges At Ocean Avenue LLC 2.335.66 Laffarme Michael 1.197.63 Ledges At Ocean Avenue LLC 2.335.66 Laffarme M				
Kun Thomas T Jr & Rösemary 2,288.11 Leblanc James Á & Pamela J Trustees 2,043.28 Kvaka Mary Beth 2,090.39 Lebrum Erick S & Katherine W 2,014.22 Kvaka Mary Beth 5.45 Ledges At Ocean Avenue LLC 2,371.79 La Flamme Donald N & Janice 879.99 Ledges At Ocean Avenue LLC 2,335.66 Labrie Henry G III 3,534.55 Ledges At Ocean Avenue LLC 2,355.31 Lacasse Kenneth R & Beverly A 3,077.5 Ledges At Ocean Avenue LLC 2,355.31 Lacasse Kenneth R & Beverly A 3,077.5 Ledges At Ocean Avenue LLC 2,355.31 Lachiatto Judith A & Alexander M 4,495.96 Ledges At Ocean Avenue LLC 2,355.31 Lachiatto Judith A & Alexander M 4,495.96 Ledges At Ocean Avenue LLC 2,355.86 Lachiatto Judith A & Alexander M 4,93.16 Ledges At Ocean Avenue LLC 2,355.36 Lachiatto Judith A & Alexander M 1,97.63 Ledges At Ocean Avenue LLC 2,360.38 Ladlow Kevin Bradford 1,157.61 Ledges At Ocean Avenue LLC 2,356.66 Ladlow Kevin Bradford 1,197.63 Ledges At Ocean Avenue LLC 2,335.66<				
Varka Mary Beth	Kushner F Harold Living Trust		Leasecomm Corp	
Kvaka Mary Beth 5.45 Ledges At Ocean Avenue LLC 2.379.40	Kuun Thomas T Jr & Rosemary	2,288.11	Leblanc James A & Pamela J Trustees	2,043.38
Kvaka Mary Beth 5.45 Ledges At Ocean Avenue LLC 2.379.40	Kvaka Mary Beth	2,090.93	Lebrun Erick S & Katherine W	2,014.22
Kyne John M & Deborah 3,048 91	•			
La Flamme Donald N & Janice 879.99 Ledges At Ocean Avenue LLC 2,335.66 Labrie Henry G III 3,534.55 Ledges At Ocean Avenue LLC 2,355.31 Lacasse Kenneth R & Beverly A 3,407.75 Ledges At Ocean Avenue LLC 2,357.37 Lachiatot Judith A & Alexander M 4,496.96 Ledges At Ocean Avenue LLC 2355.31 Lachiatot Judith A & Alexander M 4,931.6 Ledges At Ocean Avenue LLC 2355.63 Lacroix Denis J & Mary Ellen H 1,250.88 Ledges At Ocean Avenue LLC 2,355.66 Laflor Merchant 1,197.63 Ledges At Ocean Avenue LLC 2,360.38 Laflamme Michael 1,197.63 Ledges At Ocean Avenue LLC 2,335.66 Lafortune Ann 2,039.58 Ledges At Ocean Avenue LLC 2,338.19 Lafortune Ann T 3,243.54 Ledges At Ocean Avenue LLC 2,338.19 Lake Brook Co 3,015.30 Lee Erin E 1,168.46 Lake Brook Co 2,699.43 Lee W Scott & Bridget B 1,187.48 Lakeside 19 LLC 1,312.38 Leffen Colletter Successors As Trustees 3,112.31 Lakeside 19 LLC 1,36				
Labrier Henry G III 3,534 55 Ledges At Ocean Avenue LLC 2,355,31 Lacasse Kenneth R & Beverly A 3,407.75 Ledges At Ocean Avenue LLC 2,371,79 Lachance Sarah K & Paul G 4,496.96 Ledges At Ocean Avenue LLC 2,345,81 Lacroix Denis J & Mary Ellen H 1,250.88 Ledges At Ocean Avenue LLC 2,345,68 Laclow Kevin Bradford 2,012.32 Ledges At Ocean Avenue LLC 2,360,38 Laflamme Marc 1,167.19 Ledges At Ocean Avenue LLC 2,459.29 Laflamme Michael 1,197.63 Ledges At Ocean Avenue LLC 2,338.16 Lafortune Ann 2,039.58 Ledges At Ocean Avenue LLC 2,338.66 Lafortune Ann T 1,217 Lee Erin E 1,168.46 Lake Brook Co 3,015.30 Lee George C & Pamela A 3,474.32 Lake Brook Co 2,689.43 Lee William J Lie William J Li				
Lacasse Kenneth R & Beverly A 3,407.75 Ledges At Ocean Avenue LLC 2,371.79 Lachanto Sarah K & Paul G 4,496.96 Ledges At Ocean Avenue LLC 2355.31 Lachiatto Judith A & Alexander M 4,493.16 Ledges At Ocean Avenue LLC 234.58 Ladlow Kevin Bradford 2,012.32 Ledges At Ocean Avenue LLC 2,356.63 Laflamme Marc 1,197.19 Ledges At Ocean Avenue LLC 2,336.63 Laflamme Marc 1,197.63 Ledges At Ocean Avenue LLC 2,338.19 Lafortune Ann 2,039.58 Ledges At Ocean Avenue LLC 2,338.19 Lafortune Ann T 3,243.54 Ledges At Ocean Avenue LLC 2,339.46 Lake Brook Co 3,015.30 Lee George C & Pamela A 3,474.32 Lake Brook Co 2,689.43 Lee W Scott & Bridget B 1,187.46 Lakeside 19 LLC 1,194.46 Leeman John R Trustee 4,841.22 Lakeside 19 LLC 1,312.38 Leffer Colletter Successors As Trustees 3,172.31 Lakin Audrey F 5,205.14 Legere David E & Patricia A 2,3549.93 Lamarre Mark 2,486.55 Leinfe				
Lachance Sarah K & Paul G 4,496,96 Ledges At Ocean Avenue LLC 2,355,31 Lachiatto Judith A & Alexander M 4,493,16 Ledges At Ocean Avenue LLC 234,58 Lacroix Denis J & Mary Ellen H 1,250,38 Ledges At Ocean Avenue LLC 2,356,66 Ladlow Kevin Bradford 2,012,32 Ledges At Ocean Avenue LLC 2,456,28 Laflamme Michael 1,197,63 Ledges At Ocean Avenue LLC 2,458,28 Lafortune Ann 2,039,58 Ledges At Ocean Avenue LLC 2,338,19 Lafortune Ann T 3,243,54 Ledges At Ocean Avenue LLC 2,338,68 Lafortune Ann T 12,17 Ledges At Ocean Avenue LLC 2,338,68 Lake Brook Co 3,015,30 Lee George C & Pamela A 3,474,32 Lake Brook Co 2,689,43 Lee W Scott & Bridget B 1,187,48 Lakeside 19 LLC 1,194,46 Leene Mary Louise 3,112,31 Lakeside 19 LLC 1,186,85 Leffler William J I & Kathnyn Trustee 4,256,04 Lakin Audrey F 5,205,14 Legere David E & Patricia A 2,354,93 Lamarre Mark 6,857,98 Leighton				
Lachiatto Judith A & Alexander M 4,493.16 Ledges At Ocean Avenue LLC 234.58 Lacroix Denis J & Mary Ellen H 1,250.88 Ledges At Ocean Avenue LLC 2,335.66 Ladlow Kevin Bradford 1,167.19 Ledges At Ocean Avenue LLC 2,459.29 Laflamme Michael 1,197.63 Ledges At Ocean Avenue LLC 2,338.19 Lafortune Ann 2,039.55 Ledges At Ocean Avenue LLC 2,335.66 Lafortune Ann T 3,243.54 Ledges At Ocean Avenue LLC 2,339.46 Lake Brook Co 3,015.30 Lee Sin E 1,168.46 Lake Brook Co 2,689.43 Lee W Scott & Bridget B 1,187.48 Lakeside 19 LLC 1,312.33 Leeman John R Trustee 4,841.22 Lakeside 19 LLC 1,312.33 Leffer William J I & Kathyn Trustees 4,375.23 Lakin Audrey F 5,205.14 Leger David E & Patricia A 23,549.93 Lalande Michel 4,935.06 Leffer William J I & Kathyn Trustees 4,255.20 Lamarre Gilbert O & Ruth H 3,679.10 Leffer William J Kathyn Trustees 4,256.04 Lamborn Joan 1,276.12 L				
Lacroix Denis J & Mary Ellen H 1,250,88 Ledges At Ocean Avenue LLC 2,335,66 Ladlow Kevin Bradford 2,012.32 Ledges At Ocean Avenue LLC 2,360,38 Laflamme Michael 1,167.19 Ledges At Ocean Avenue LLC 2,459,29 Lafortune Ann 2,039,58 Ledges At Ocean Avenue LLC 2,338,66 Lafortune Ann T 3,243,54 Ledges At Ocean Avenue LLC 2,339,46 Lafortune Ann T 12,17 Lee Enn E 1,168,46 Lake Brook Co 3,015,30 Lee George C & Pamela A 3,474,32 Lake Brook Co 2,689,43 Lee W Scott & Bridget B 1,187,48 Lakeside 19 LLC 1,194,46 Leene Mary Louise 4,811,22 Lakeside 19 LLC 1,312,33 Leffler Collette/ Successors As Trustees 4,375,23 Lakin Audrey F 5,205,14 Legere David E & Patricia A 23,549,93 Lalande Michael 4,935,06 Lehamer Collette/ Successors As Trustees 4,256,04 Lamarre Mark 2,486,55 Leighton Deborah S 3,280,32 Lamarre Mark C 6,857,98 Leighton Deborah S 3,281,				
Ladlow Kevin Bradford 2,012,32 Ledges At Ocean Avenue LLC 2,360,38 Laflamme Marc 1,167,19 Ledges At Ocean Avenue LLC 2,459,29 Laflamme Michael 1,197,63 Ledges At Ocean Avenue LLC 2,338,69 Lafortune Ann 2,039,58 Ledges At Ocean Avenue LLC 2,338,66 Lafortune Ann T 12,17 Lee Erin E 1,168,46 Lake Brook Co 3,015,30 Lee George C & Pamela A 3,474,32 Lake Brook Co 2,689,43 Lee W Scott & Bridget B 1,187,48 Lake Brook Co 2,689,43 Lee W Scott & Bridget B 1,187,48 Lakeside 19 LLC 1,194,46 Leeman John R Trustee 4,841,22 Lakeside 19 LLC 1,186,85 Leffler Colletter (Successors As Trustees 4,375,23 Lakeside 19 LLC 1,186,85 Leffler William J Ii & Kathnyn Trustees 4,256,04 Lakin Audrey F 5,205,14 Leger David E & Patricia A 23,549,93 Lamarre Gilbert O & Ruth H 3,679,10 Leighton Deborah S 3,280,32 Lamarre Mark 2,486,55 Leinor A Brutur P & Mary Ellen	Lachiatto Judith A & Alexander M	4,493.16	Ledges At Ocean Avenue LLC	234.58
Ladlow Kevin Bradford 2,012,32 Ledges At Ocean Avenue LLC 2,360,38 Laflamme Marc 1,167,19 Ledges At Ocean Avenue LLC 2,459,29 Laflamme Michael 1,197,63 Ledges At Ocean Avenue LLC 2,338,69 Lafortune Ann 2,039,58 Ledges At Ocean Avenue LLC 2,338,66 Lafortune Ann T 12,17 Lee Erin E 1,168,46 Lake Brook Co 3,015,30 Lee George C & Pamela A 3,474,32 Lake Brook Co 2,689,43 Lee W Scott & Bridget B 1,187,48 Lake Brook Co 2,689,43 Lee W Scott & Bridget B 1,187,48 Lakeside 19 LLC 1,194,46 Leeman John R Trustee 4,841,22 Lakeside 19 LLC 1,186,85 Leffler Colletter (Successors As Trustees 4,375,23 Lakeside 19 LLC 1,186,85 Leffler William J Ii & Kathnyn Trustees 4,256,04 Lakin Audrey F 5,205,14 Leger David E & Patricia A 23,549,93 Lamarre Gilbert O & Ruth H 3,679,10 Leighton Deborah S 3,280,32 Lamarre Mark 2,486,55 Leinor A Brutur P & Mary Ellen	Lacroix Denis J & Mary Ellen H	1,250.88	Ledges At Ocean Avenue LLC	2,335.66
Laflamme Marc 1,167.19 Ledges At Ocean Avenue LLC 2,459.29 Lafortune Ann 2,039.58 Ledges At Ocean Avenue LLC 2,338.19 Lafortune Ann T 3,243.54 Ledges At Ocean Avenue LLC 2,339.46 Lafortune Ann T 12.17 Lee Erin E 1,168.46 Lake Brook Co 3,015.30 Lee George C & Pamela A 3,474.32 Lake Brook Co 2,689.43 Lee W Scott & Bridget B 1,187.48 Lakeside 19 LLC 1,194.46 Leeman John R Trustee 4,841.22 Lakeside 19 LLC 1,1312.38 Leffen Collette/ Successors As Trustees 4,375.23 Lakeside 19 LLC 1,186.85 Leffler William J Ik & Kathryn Trustees 4,266.04 Lakin Audrey F 5,205.14 Legger David E & Patricia A 2,374.93 Lamare Gilbert O & Ruth H 3,679.10 Leiger David E & Patricia A 2,374.93 Lamare Mark 2,486.55 Leimin Andrew M & Ellen 17,920.01 Lamb Stephen A 1,796.12 Leime Andrew M & Ellen 3,697.49 Lamb Wary S 3,825.56 Lemay Peter S 3,511.09				
Laflamme Michael 1,197.63 Ledges At Ocean Avenue LLC 2,338.19 Lafortune Ann T 3,243.54 Ledges At Ocean Avenue LLC 2,335.66 Lafortune Ann T 12.17 Lee Erin E 1,168.46 Lake Brook Co 3,015.30 Lee George C & Pamela A 3,474.32 Lake Brook Co 2,689.43 Lee W Scott & Bridget B 1,187.48 Lake Brook Co 2,689.43 Lee W Scott & Bridget B 1,187.48 Lake Brook Co 2,689.43 Lee W Scott & Bridget B 1,187.48 Lake Brook Co 2,689.43 Lee W Scott & Bridget B 1,187.48 Lake Brook Co 2,689.43 Lee W Scott & Bridget B 1,187.48 Lake Brook Co 2,689.43 Lee W Scott & Bridget B 1,187.48 Lake Brook Co 2,689.43 Lee George C & Pamela A 3,474.32 Lakeside 19 LLC Lee Mary Louise 4,812.2 Lakeside 19 LLC 1,186.85 Leeffler Willam J II il & Kathryn Trustee 4,256.04 Lakin Audrey F 5,205.14 Legere David E & Patricia A 2,3549.93 Lalande Michel <td< td=""><td></td><td></td><td></td><td></td></td<>				
Lafortune Ann 2,039.58 Ledges At Ocean Avenue LLC 2,335.66 Lafortune Ann T 3,243.54 Ledges At Ocean Avenue LLC 2,339.46 Lafortune Ann T 12.17 Lee Erin E 1,168.46 Lake Brook Co 3,015.30 Lee George C & Pamela A 3,474.32 Lake Brook Co 2,689.43 Lee W Scott & Bridget B 1,187.48 Lakesman Erika 561.09 Leeman John R Trustee 4,841.22 Lakeside 19 LLC 1,194.46 Leene Mary Louise 3,112.31 Lakeside 19 LLC 1,312.38 Leffler Collette/ Successors As Trustees 4,375.23 Lakeside 19 LLC 1,186.85 Leffler Collette/ Successors As Trustees 4,256.04 Lakin Audrey F 5,205.14 Legere David E & Patricia A 23,549.93 Lalande Michel 4,935.06 Lehane John J & Agnes A 2,977.26 Lamarre Gilbert O & Ruth H 3,679.10 Leightron Deborah S 3,280.32 Lamarre Mark C 6,857.98 Lemay Arthur P & Mary Ellen 3,697.49 Lamb Stephen A 1,796.12 Lemicum F A Mary Ellen 3,697.49 </td <td></td> <td></td> <td></td> <td></td>				
Lafortune Ann T 3,243.54 Ledges At Ocean Avenue LLC 2,339.46 Lafortune Ann T 12.17 Lee Erin E 1,168.46 Lake Brook Co 3,015.30 Lee George C & Pamela A 3,474.32 Lake Brook Co 2,689.43 Lee W Scott & Bridget B 1,187.48 Lakeside 19 LLC 1,194.46 Leene Mary Louise 3,112.31 Lakeside 19 LLC 1,312.38 Leffler Collette/ Successors As Trustees 4,375.23 Lakeside 19 LLC 1,186.85 Leffler William J ii & Kathryn Trustees 4,256.04 Lakin Audrey F 5,205.14 Legere David E & Patricia A 23,549.93 Lalande Michel 4,935.06 Lehane John J & Agnes A 2,977.26 Lamarre Gilbert O & Ruth H 3,679.10 Leighton Deborah S 3,280.32 Lamarre Mark 2,486.55 Lemoy Agnes A 2,977.26 Lamar Mark C 6,857.98 Lemay Arthur P & Mary Ellen 3,697.49 Lamb Norma 2,872.65 Lemay Peter S 3,511.09 Lamborn Joan 1,217.91 Lencki Donna K Trustee 4,762.61 Lamby				
Lafortune Ann T 12.17 Lee Erin E 1,168.46 Lake Brook Co 3,015.30 Lee George C & Pamela A 3,474.32 Lake Brook Co 2,689.43 Lee W Scott & Bridget B 1,187.48 Lakeman Erika 561.09 Leeman John R Trustee 4,841.22 Lakeside 19 LLC 1,194.46 Leeman John R Trustee 4,841.22 Lakeside 19 LLC 1,186.85 Leffler Collette's Successors As Trustees 4,375.23 Lakeside 19 LLC 1,186.85 Leffler William J Ii & Kathryn Trustees 4,256.04 Lakin Audrey F 5,205.14 Legere David E & Patricia A 23,549.93 Lalain Audrey F 5,205.14 Legere David E & Patricia A 23,549.93 Lamarre Gilbert O & Ruth H 3,679.10 Leighton Deborah S 3,280.32 Lamarre Mark 2,486.55 Leinoff Andrew M & Ellen 17,920.01 Lamb Norma 2,872.65 Lemay Arthur P & Mary Ellen 3,697.49 Lamb Norm Joan C 1,796.12 Lemay Peter S 3,511.09 Lamborn Joan L 1,217.91 Lenki Donna K Trustee 4,762.61 <tr< td=""><td></td><td></td><td></td><td></td></tr<>				
Lake Brook Co 3,015.30 Lee George C & Pamela A 3,474.32 Lake Brook Co 2,689.43 Lee W Scott & Bridget B 1,187.48 Lakeman Erika 561.09 Leeman John R Trustee 4,841.22 Lakeside 19 LLC 1,194.46 Leene Mary Louise 3,112.31 Lakeside 19 LLC 1,186.85 Leffler Collette/ Successors As Trustees 4,375.23 Lakin Audrey F 5,205.14 Legere David E & Patricia A 23,549.93 Lalande Michel 4,935.06 Lehane John J & Agnes A 2,977.26 Lamarre Gilbert O & Ruth H 3,679.10 Leighton Deborah S 3,280.32 Lamarre Mark 2,486.55 Leinoff Andrew M & Ellen 17,920.01 Lamare Mark C 6,857.98 Lemay Peter S 3,511.09 Lamb Norma 2,872.65 Lemay Peter S 3,511.09 Lamborn Joan 1,217.91 Lencki Donna K Trustee 4,762.61 Lamborn Joan C 3,090.12 Lencki Donna K Trustee 4,762.61 Lamorn Agne Frances A 2,608.28 Lennon Debra A & Nill Thomas J 3,364.64 Lamo				
Lake Brook Co 2,689.43 Lee W Scott & Bridget B 1,187.48 Lakeside 19 LLC 1,194.46 Leeman John R Trustee 4,841.22 Lakeside 19 LLC 1,312.38 Leffler Collette/ Successors As Trustees 4,375.23 Lakeside 19 LLC 1,186.85 Leffler William J Ii & Kathryn Trustees 4,256.04 Lakin Audrey F 5,205.14 Legere David E & Patricia A 23,549.93 Lalande Michel 4,935.06 Lehane John J & Agnes A 2,977.26 Lamarre Gilbert O & Ruth H 3,679.10 Leighton Deborah S 3,280.32 Lamarre Mark 2,486.55 Leinoff Andrew M & Ellen 17,920.01 Lamb Stephen A 2,872.65 Lemay Peter S 3,511.09 Lamborn Joan 1,796.12 Lemieux Constance R 2,215.83 Lamborn Joan C 3,090.12 Lencki Donna K Trustee 4,762.61 Lamoy Mary S 3,825.56 Lencyx Andrew J & Ullmann Karen A 1,780.91 Lamontagne Frances A 2,608.28 Lennon Debra A & Nill Thomas J 3,364.64 Lamory Druscilla 1,557.10 Leponardi John J & Lynda L <t< td=""><td></td><td></td><td></td><td></td></t<>				
Lakeman Erika 561.09 Leeman John R Trustee 4,841.22 Lakeside 19 LLC 1,194.46 Leene Mary Louise 3,112.31 Lakeside 19 LLC 1,312.38 Leffen Collette/ Successors As Trustees 4,375.23 Lakeside 19 LLC 1,186.85 Leffler William J Ii & Kathryn Trustees 4,256.04 Lakin Audrey F 5,205.14 Legere David E & Patricia A 23,549.93 Lalande Michel 4,935.06 Lehane John J & Agnes A 2,977.26 Lamarre Gilbert O & Ruth H 3,679.10 Leighton Deborah S 3,280.32 Lamarre Mark 2,486.55 Leinoff Andrew M & Ellen 17,920.01 Lamarre Mark C 6,857.98 Lemay Peter S 3,511.09 Lamb Norma 2,872.65 Lemay Peter S 3,511.09 Lamb Stephen A 1,796.12 Lemieux Constance R 2,215.83 Lamborn Joan C 3,090.12 Lencki Donna K Trustee 4,762.61 Lamey Mary S 3,825.56 Lenczyk Andrew J & Ullmann Karen A 1,780.91 Lamontagne Frances A 2,608.28 Lennon Debra A & Nilli Thomas J 3,364.64 <td>Lake Brook Co</td> <td></td> <td></td> <td></td>	Lake Brook Co			
Lakeside 19 LLC 1,194.46 Leene Mary Louise 3,112.31 Lakeside 19 LLC 1,312.38 Leffen Collette/ Successors As Trustees 4,375.23 Lakeside 19 LLC 1,186.85 Leffler William J Ii & Kathryn Trustees 4,256.04 Lakin Audrey F 5,205.14 Legere David E & Patricia A 23,549.93 Lalande Michel 4,935.06 Lehane John J & Agnes A 2,977.26 Lamarre Gilbert O & Ruth H 3,679.10 Leighton Deborah S 3,280.32 Lamarre Mark 2,486.55 Leinoff Andrew M & Ellen 17,920.01 Lamarre Mark C 6,857.98 Lemay Peter S 3,511.09 Lamb Norma 2,872.65 Lemay Peter S 3,511.09 Lamb Stephen A 1,796.12 Lemieux Constance R 2,215.83 Lamborn Joan C 3,090.12 Lencki Donna K Trustee 877.46 Lamb Wary S 3,825.56 Lenczyk Andrew J & Ullmann Karen A 1,780.91 Lamontagne Frances A 2,608.28 Lennon Debra A & Nill Thomas J 3,364.64 Lamory Druscilla 1,557.10 Leenoard John J & Lynda L 3,859.79	Lake Brook Co	2,689.43	Lee W Scott & Bridget B	1,187.48
Lakeside 19 LLC 1,312.38 Leffen Collette/ Successors As Trustees 4,375.23 Lakin Audrey F 5,205.14 Legre David E & Patricia A 23,549.93 Lalande Michel 4,935.06 Lehane John J & Agnes A 2,977.26 Lamarre Gilbert O & Ruth H 3,679.10 Leighton Deborah S 3,280.32 Lamarre Mark 2,486.55 Leinoff Andrew M & Ellen 17,920.01 Lamb Norma 2,872.65 Lemay Arthur P & Mary Ellen 3,697.49 Lamb Norma 2,872.65 Lemay Peter S 3,511.09 Lamb Stephen A 1,796.12 Lemieux Constance R 2,215.83 Lamborn Joan 1,217.91 Lencki Donna K Trustee 877.46 Lamborn Joan C 3,090.12 Lencki Donna K Trustee 4,762.61 Lamotagne Frances A 2,608.28 Lennon Debra A & Nill Thomas J 3,364.64 Lamontagne Jamie Lynn & Cory 530.02 Lennon James E & Joan A 1,934.97 Landy Druscilla 1,557.10 Leprohon Linda 48.18 Lane Carol Ann 1,494.34 Lerour J John Motter 1,995.83	Lakeman Erika	561.09	Leeman John R Trustee	4,841.22
Lakeside 19 LLC 1,312.38 Leffen Collette/ Successors As Trustees 4,375.23 Lakin Audrey F 5,205.14 Legre David E & Patricia A 23,549.93 Lalande Michel 4,935.06 Lehane John J & Agnes A 2,977.26 Lamarre Gilbert O & Ruth H 3,679.10 Leighton Deborah S 3,280.32 Lamarre Mark 2,486.55 Leinoff Andrew M & Ellen 17,920.01 Lamb Norma 2,872.65 Lemay Arthur P & Mary Ellen 3,697.49 Lamb Norma 2,872.65 Lemay Peter S 3,511.09 Lamb Stephen A 1,796.12 Lemieux Constance R 2,215.83 Lamborn Joan 1,217.91 Lencki Donna K Trustee 877.46 Lamborn Joan C 3,090.12 Lencki Donna K Trustee 4,762.61 Lamotagne Frances A 2,608.28 Lennon Debra A & Nill Thomas J 3,364.64 Lamontagne Jamie Lynn & Cory 530.02 Lennon James E & Joan A 1,934.97 Landy Druscilla 1,557.10 Leprohon Linda 48.18 Lane Carol Ann 1,494.34 Lerour J John Motter 1,995.83	Lakeside 19 LLC	1.194.46	Leene Mary Louise	3.112.31
Lakeside 19 LLC 1,186.85 Leffler William J Ii & Kathryn Trustees 4,256.04 Lakin Audrey F 5,205.14 Legere David E & Patricia A 23,549.93 Lalande Michel 4,935.06 Lehane John J & Agnes A 2,977.26 Lamarre Gilbert O & Ruth H 3,679.10 Leighton Deborah S 3,280.32 Lamarre Mark 2,486.55 Leinoff Andrew M & Ellen 17,920.01 Lamarre Mark C 6,857.98 Lemay Arthur P & Mary Ellen 3,697.49 Lamb Norma 2,872.65 Lemay Peter S 3,511.09 Lamb Stephen A 1,796.12 Lemieux Constance R 2,215.83 Lamborn Joan 1,217.91 Lencki Donna K Trustee 8,77.46 Lamborn Joan C 3,090.12 Lencki Donna K Trustee 4,762.61 Lamortagne Frances A 2,608.28 Lennon Debra A & Nill Thomas J 3,364.64 Lamontagne Jamie Lynn & Cory 530.02 Lennon James E & Joan A 1,934.97 Landry Druscilla 1,557.10 Leprohon Linda 48.18 Lane Carol Ann 1,494.34 Leroy Gary L & Sheri A 1,878.54				
Lakin Audrey F 5,205.14 Legere David E & Patricia A 23,549.93 Lalande Michel 4,935.06 Lehane John J & Agnes A 2,977.26 Lamarre Gilbert O & Ruth H 3,679.10 Leighton Deborah S 3,280.32 Lamarre Mark 2,486.55 Leinoff Andrew M & Ellen 17,920.01 Lamarre Mark C 6,857.98 Lemay Arthur P & Mary Ellen 3,697.49 Lamb Norma 2,872.65 Lemay Peter S 3,511.09 Lamb Stephen A 1,796.12 Lemieux Constance R 2,215.83 Lamborn Joan 1,217.91 Lencki Donna K Trustee 877.46 Lamborn Joan C 3,090.12 Lencki Donna K Trustee 4,762.61 Lamey Mary S 3,825.56 Lenczyk Andrew J & Ullmann Karen A 1,780.91 Lamontagne Frances A 2,608.28 Lennon Debra A & Nill Thomas J 3,364.64 Lamontagne Jamie Lynn & Cory 530.02 Lennon James E & Joan A 1,934.97 Lamson Howard J Trustee 2,715.42 Leonardi John J & Lynda L 3,859.79 Landy Druscilla 1,557.10 Leprohon Linda 48.18				
Lalande Michel 4,935.06 Leñane John J & Agnes A 2,977.26 Lamarre Gilbert O & Ruth H 3,679.10 Leighton Deborah S 3,280.32 Lamarre Mark 2,486.55 Leinoff Andrew M & Ellen 17,920.01 Lamarre Mark C 6,857.98 Lemay Arthur P & Mary Ellen 3,697.49 Lamb Norma 2,872.65 Lemay Peter S 3,511.09 Lamb Stephen A 1,796.12 Lemieux Constance R 2,215.83 Lamborn Joan 1,217.91 Lencki Donna K Trustee 877.46 Lamborn Joan C 3,090.12 Lencki Donna K Trustee 4,762.61 Lamey Mary S 3,825.56 Lenczyk Andrew J & Ullmann Karen A 1,780.91 Lamontagne Frances A 2,608.28 Lennon Debra A & Nill Thomas J 3,364.64 Lamontagne Jamie Lynn & Cory 530.02 Lennon James E & Joan A 1,934.97 Lamdry Druscilla 1,557.10 Leprohon Linda 48.18 Lane Carol Ann 1,494.34 Leroy Gary L & Sheri A 1,878.54 Langsford Properties LLC 2,510.01 Letourneau Marsha Vigue 3,923.83				
Lamarre Gilbert O & Ruth H 3,679.10 Leighton Deborah S 3,280.32 Lamarre Mark 2,486.55 Leinoff Andrew M & Ellen 17,920.01 Lamarre Mark C 6,857.98 Lemay Arthur P & Mary Ellen 3,697.49 Lamb Norma 2,872.65 Lemay Peter S 3,511.09 Lamb Stephen A 1,796.12 Lemieux Constance R 2,215.83 Lamborn Joan 1,217.91 Lencki Donna K Trustee 877.46 Lamborn Joan C 3,090.12 Lencki Donna K Trustee 4,762.61 Lamey Mary S 3,825.56 Lenczyk Andrew J & Ullmann Karen A 1,780.91 Lamontagne Frances A 2,608.28 Lennon Debra A & Nill Thomas J 3,364.64 Lamontagne Jamie Lynn & Cory 530.02 Lennon James E & Joan A 1,934.97 Landry Druscilla 1,557.10 Leprohon Linda 48.18 Lane Carol Ann 1,494.34 Leroy Gary L & Sheri A 1,878.54 Lang Eileen 2,028.17 Leskowsky Raymond J & Jennifer E 1,483.56 Langsford Properties LLC 2,510.01 Letourneau Marsha Vigue 3,934.60			· ·	
Lamarre Mark 2,486.55 Leinoff Andrew M & Ellen 17,920.01 Lamarre Mark C 6,857.98 Lemay Arthur P & Mary Ellen 3,697.49 Lamb Norma 2,872.65 Lemay Peter S 3,511.09 Lamb Stephen A 1,796.12 Lemieux Constance R 2,215.83 Lamborn Joan 1,217.91 Lencki Donna K Trustee 877.46 Lamborn Joan C 3,990.12 Lencki Donna K Trustee 4,762.61 Lamey Mary S 3,825.56 Lenczyk Andrew J & Ullmann Karen A 1,780.91 Lamontagne Frances A 2,608.28 Lennon Debra A & Nill Thomas J 3,364.64 Lamontagne Jamie Lynn & Cory 530.02 Lennon James E & Joan A 1,934.97 Lamdy Druscilla 1,557.10 Leonardi John J & Lynda L 3,859.79 Landry Druscilla 1,557.10 Leprohon Linda 48.18 Lane Denis George & Carol Joy 8,117.74 Lescure Jr John Motter 1,995.83 Lang Eileen 2,028.17 Leskowsky Raymond J & Jennifer E 1,483.56 Langsford Properties LLC 2,510.01 Letourneau Marsha Vigue 3,934.60				
Lamarre Mark C 6,857.98 Lemay Arthur P & Mary Ellen 3,697.49 Lamb Norma 2,872.65 Lemay Peter S 3,511.09 Lamb Stephen A 1,796.12 Lemieux Constance R 2,215.83 Lamborn Joan 1,217.91 Lencki Donna K Trustee 877.46 Lamborn Joan C 3,090.12 Lencki Donna K Trustee 4,762.61 Lamey Mary S 3,825.56 Lenczyk Andrew J & Ullmann Karen A 1,780.91 Lamontagne Frances A 2,608.28 Lennon Debra A & Nill Thomas J 3,364.64 Lamontagne Jamie Lynn & Cory 530.02 Lennon James E & Joan A 1,934.97 Lamson Howard J Trustee 2,715.42 Leonardi John J & Lynda L 3,859.79 Landry Druscilla 1,557.10 Leprohon Linda 48.18 Lane Carol Ann 1,494.34 Leroy Gary L & Sheri A 1,878.54 Lang Eileen 2,028.17 Leskowsky Raymond J & Jennifer E 1,483.56 Langsford Properties LLC 2,510.01 Letourneau Marsha Vigue 3,923.83 Langshaw Deborah 4,034.14 Levin Arthur L 3,934.60 <				
Lamb Norma 2,872.65 Lemay Peter S 3,511.09 Lamb Stephen A 1,796.12 Lemieux Constance R 2,215.83 Lamborn Joan 1,217.91 Lencki Donna K Trustee 877.46 Lamborn Joan C 3,090.12 Lencki Donna K Trustee 4,762.61 Lamey Mary S 3,825.56 Lenczyk Andrew J & Ullmann Karen A 1,780.91 Lamontagne Frances A 2,608.28 Lennon Debra A & Nill Thomas J 3,364.64 Lamontagne Jamie Lynn & Cory 530.02 Lennon James E & Joan A 1,934.97 Lamson Howard J Trustee 2,715.42 Leonardi John J & Lynda L 3,859.79 Landry Druscilla 1,557.10 Leprohon Linda 48.18 Lane Carol Ann 1,494.34 Leroy Gary L & Sheri A 1,878.54 Lane Denis George & Carol Joy 8,117.74 Lescure Jr John Motter 1,995.83 Langsford Properties LLC 2,510.01 Letourneau Marsha Vigue 3,923.83 Langsford Properties LLC 4,215.47 Levin Arthur L 3,490.80 Langshaw Deborah 4,034.14 Levin Jann B 3,934.60 Lanigan Mathew 11.54 Levines Lea R 3,358				
Lamb Stephen A 1,796.12 Lemieux Constance R 2,215.83 Lamborn Joan 1,217.91 Lencki Donna K Trustee 877.46 Lamborn Joan C 3,090.12 Lencki Donna K Trustee 4,762.61 Lamey Mary S 3,825.56 Lenczyk Andrew J & Ullmann Karen A 1,780.91 Lamontagne Frances A 2,608.28 Lennon Debra A & Nill Thomas J 3,364.64 Lamontagne Jamie Lynn & Cory 530.02 Lennon James E & Joan A 1,934.97 Lamson Howard J Trustee 2,715.42 Leonardi John J & Lynda L 3,859.79 Landry Druscilla 1,557.10 Leprohon Linda 48.18 Lane Carol Ann 1,494.34 Leroy Gary L & Sheri A 1,878.54 Lang Eileen 2,028.17 Leskowsky Raymond J & Jennifer E 1,995.83 Langsford Properties LLC 2,510.01 Letourneau Marsha Vigue 3,923.83 Langsford Properties LLC 4,215.47 Levin Arthur L 3,490.80 Langshaw Deborah 4,034.14 Levin Jann B 3,934.60 Lanigan Mathew 11.54 Levines Lea R 3,358.30 Lanigan Mathew James 2,107.42 Levis S James Jr			Lemay Arthur P & Mary Ellen	
Lamborn Joan 1,217.91 Lencki Donna K Trustee 877.46 Lamborn Joan C 3,090.12 Lencki Donna K Trustee 4,762.61 Lamey Mary S 3,825.56 Lenczyk Andrew J & Ullmann Karen A 1,780.91 Lamontagne Frances A 2,608.28 Lennon Debra A & Nill Thomas J 3,364.64 Lamontagne Jamie Lynn & Cory 530.02 Lennon James E & Joan A 1,934.97 Lamson Howard J Trustee 2,715.42 Leonardi John J & Lynda L 3,859.79 Landry Druscilla 1,557.10 Leprohon Linda 48.18 Lane Carol Ann 1,494.34 Leroy Gary L & Sheri A 1,878.54 Lane Denis George & Carol Joy 8,117.74 Lescure Jr John Motter 1,995.83 Lang Eileen 2,028.17 Leskowsky Raymond J & Jennifer E 1,483.56 Langsford Properties LLC 2,510.01 Letourneau Marsha Vigue 3,923.83 Langsford Properties LLC 4,215.47 Levin Arthur L Langshaw Deborah 4,034.14 Levin Jann B 3,934.60 Lanigan Mathew James 2,107.42 Levis S James Jr 1,212.84 Lanigan Matt	Lamb Norma	2,872.65	Lemay Peter S	3,511.09
Lamborn Joan 1,217.91 Lencki Donna K Trustee 877.46 Lamborn Joan C 3,090.12 Lencki Donna K Trustee 4,762.61 Lamey Mary S 3,825.56 Lenczyk Andrew J & Ullmann Karen A 1,780.91 Lamontagne Frances A 2,608.28 Lennon Debra A & Nill Thomas J 3,364.64 Lamontagne Jamie Lynn & Cory 530.02 Lennon James E & Joan A 1,934.97 Lamson Howard J Trustee 2,715.42 Leonardi John J & Lynda L 3,859.79 Landry Druscilla 1,557.10 Leprohon Linda 48.18 Lane Carol Ann 1,494.34 Leroy Gary L & Sheri A 1,878.54 Lane Denis George & Carol Joy 8,117.74 Lescure Jr John Motter 1,995.83 Lang Eileen 2,028.17 Leskowsky Raymond J & Jennifer E 1,483.56 Langsford Properties LLC 2,510.01 Letourneau Marsha Vigue 3,923.83 Langsford Properties LLC 4,215.47 Levin Arthur L Langshaw Deborah 4,034.14 Levin Jann B 3,934.60 Lanigan Mathew James 2,107.42 Levis S James Jr 1,212.84 Lanigan Matt	Lamb Stephen A	1,796.12	Lemieux Constance R	2,215.83
Lamborn Joan C 3,090.12 Lencki Donna K Trustee 4,762.61 Lamey Mary S 3,825.56 Lenczyk Andrew J & Ullmann Karen A 1,780.91 Lamontagne Frances A 2,608.28 Lennon Debra A & Nill Thomas J 3,364.64 Lamontagne Jamie Lynn & Cory 530.02 Lennon James E & Joan A 1,934.97 Lamson Howard J Trustee 2,715.42 Leonardi John J & Lynda L 3,859.79 Landry Druscilla 1,557.10 Leprohon Linda 48.18 Lane Carol Ann 1,494.34 Leroy Gary L & Sheri A 1,878.54 Lane Denis George & Carol Joy 8,117.74 Lescure Jr John Motter 1,995.83 Lang Eileen 2,028.17 Leskowsky Raymond J & Jennifer E 1,483.56 Langsford Properties LLC 2,510.01 Letourneau Marsha Vigue 3,923.83 Langshaw Deborah 4,034.14 Levin Arthur L 3,490.80 Lanigan Mathew 11.54 Levines Lea R 3,358.30 Lanigan Mathew James 2,107.42 Levis S James Jr 1,212.84 Lanigan Matt 5.20 Lewand Helene Marie 662.53			Lencki Donna K Trustee	
Lamey Mary S3,825.56Lenczyk Andrew J & Ullmann Karen A1,780.91Lamontagne Frances A2,608.28Lennon Debra A & Nill Thomas J3,364.64Lamontagne Jamie Lynn & Cory530.02Lennon James E & Joan A1,934.97Lamson Howard J Trustee2,715.42Leonardi John J & Lynda L3,859.79Landry Druscilla1,557.10Leprohon Linda48.18Lane Carol Ann1,494.34Leroy Gary L & Sheri A1,878.54Lane Denis George & Carol Joy8,117.74Lescure Jr John Motter1,995.83Lang Eileen2,028.17Leskowsky Raymond J & Jennifer E1,483.56Langsford Properties LLC2,510.01Letourneau Marsha Vigue3,923.83Langsford Properties LLC4,215.47Levin Arthur L3,490.80Langshaw Deborah4,034.14Levin Jann B3,934.60Lanigan Mathew11.54Levines Lea R3,358.30Lanigan Mathew James2,107.42Levis S James Jr1,212.84Lanigan Matt5.20Lewand Helene Marie662.53	Lamborn Joan C			
Lamontagne Frances A 2,608.28 Lennon Debra A & Nill Thomas J 3,364.64 Lamontagne Jamie Lynn & Cory 530.02 Lennon James E & Joan A 1,934.97 Lamson Howard J Trustee 2,715.42 Leonardi John J & Lynda L 3,859.79 Landry Druscilla 1,557.10 Leprohon Linda 48.18 Lane Carol Ann 1,494.34 Leroy Gary L & Sheri A 1,878.54 Lane Denis George & Carol Joy 8,117.74 Lescure Jr John Motter 1,995.83 Lang Eileen 2,028.17 Leskowsky Raymond J & Jennifer E 1,483.56 Langsford Properties LLC 2,510.01 Letourneau Marsha Vigue 3,923.83 Langshaw Deborah 4,034.14 Levin Arthur L 3,490.80 Lanigan Mathew 11.54 Levines Lea R 3,358.30 Lanigan Mathew James 2,107.42 Levis S James Jr 1,212.84 Lanigan Matt 5.20 Lewand Helene Marie 662.53				
Lamontagne Jamie Lynn & Cory 530.02 Lennon James E & Joan A 1,934.97 Lamson Howard J Trustee 2,715.42 Leonardi John J & Lynda L 3,859.79 Landry Druscilla 1,557.10 Leprohon Linda 48.18 Lane Carol Ann 1,494.34 Leroy Gary L & Sheri A 1,878.54 Lane Denis George & Carol Joy 8,117.74 Lescure Jr John Motter 1,995.83 Lang Eileen 2,028.17 Leskowsky Raymond J & Jennifer E 1,483.56 Langsford Properties LLC 2,510.01 Letourneau Marsha Vigue 3,923.83 Langshaw Deborah 4,034.14 Levin Arthur L 3,490.80 Lanigan Mathew 11.54 Levines Lea R 3,358.30 Lanigan Mathew James 2,107.42 Levis S James Jr 1,212.84 Lanigan Matt 5.20 Lewand Helene Marie 662.53				
Lamson Howard J Trustee 2,715.42 Leonardi John J & Lynda L 3,859.79 Landry Druscilla 1,557.10 Leprohon Linda 48.18 Lane Carol Ann 1,494.34 Leroy Gary L & Sheri A 1,878.54 Lane Denis George & Carol Joy 8,117.74 Lescure Jr John Motter 1,995.83 Lang Eileen 2,028.17 Leskowsky Raymond J & Jennifer E 1,483.56 Langsford Properties LLC 2,510.01 Letourneau Marsha Vigue 3,923.83 Langshaw Deborah 4,215.47 Levin Arthur L 3,490.80 Lanigan Mathew 11.54 Levines Lea R 3,358.30 Lanigan Mathew James 2,107.42 Levis S James Jr 1,212.84 Lanigan Matt 5.20 Lewand Helene Marie 662.53				
Landry Druscilla 1,557.10 Leprohon Linda 48.18 Lane Carol Ann 1,494.34 Leroy Gary L & Sheri A 1,878.54 Lane Denis George & Carol Joy 8,117.74 Lescure Jr John Motter 1,995.83 Lang Eileen 2,028.17 Leskowsky Raymond J & Jennifer E 1,483.56 Langsford Properties LLC 2,510.01 Letourneau Marsha Vigue 3,923.83 Langshaw Deborah 4,215.47 Levin Arthur L 3,490.80 Lanigan Mathew 11.54 Levin Jann B 3,934.60 Lanigan Mathew James 2,107.42 Levines Lea R 3,358.30 Lanigan Mathew James 2,107.42 Levis S James Jr 1,212.84 Lanigan Matt 5.20 Lewand Helene Marie 662.53				
Lane Carol Ann 1,494.34 Leroy Gary L & Sheri A 1,878.54 Lane Denis George & Carol Joy 8,117.74 Lescure Jr John Motter 1,995.83 Lang Eileen 2,028.17 Leskowsky Raymond J & Jennifer E 1,483.56 Langsford Properties LLC 2,510.01 Letourneau Marsha Vigue 3,923.83 Langshaw Deborah 4,215.47 Levin Arthur L 3,490.80 Lanigan Mathew 11.54 Levin Jann B 3,934.60 Lanigan Mathew James 2,107.42 Levis S James Jr 1,212.84 Lanigan Matt 5.20 Lewand Helene Marie 662.53				
Lane Denis George & Carol Joy8,117.74Lescure Jr John Motter1,995.83Lang Eileen2,028.17Leskowsky Raymond J & Jennifer E1,483.56Langsford Properties LLC2,510.01Letourneau Marsha Vigue3,923.83Langsford Properties LLC4,215.47Levin Arthur L3,490.80Langshaw Deborah4,034.14Levin Jann B3,934.60Lanigan Mathew11.54Levines Lea R3,358.30Lanigan Mathew James2,107.42Levis S James Jr1,212.84Lanigan Matt5.20Lewand Helene Marie662.53	Landry Druscilla			
Lang Eileen 2,028.17 Leskowsky Raymond J & Jennifer E 1,483.56 Langsford Properties LLC 2,510.01 Letourneau Marsha Vigue 3,923.83 Langsford Properties LLC 4,215.47 Levin Arthur L 3,490.80 Langshaw Deborah 4,034.14 Levin Jann B 3,934.60 Lanigan Mathew 11.54 Levines Lea R 3,358.30 Lanigan Mathew James 2,107.42 Levis S James Jr 1,212.84 Lanigan Matt 5.20 Lewand Helene Marie 662.53	Lane Carol Ann	1,494.34	Leroy Gary L & Sheri A	1,878.54
Lang Eileen 2,028.17 Leskowsky Raymond J & Jennifer E 1,483.56 Langsford Properties LLC 2,510.01 Letourneau Marsha Vigue 3,923.83 Langsford Properties LLC 4,215.47 Levin Arthur L 3,490.80 Langshaw Deborah 4,034.14 Levin Jann B 3,934.60 Lanigan Mathew 11.54 Levines Lea R 3,358.30 Lanigan Mathew James 2,107.42 Levis S James Jr 1,212.84 Lanigan Matt 5.20 Lewand Helene Marie 662.53	Lane Denis George & Carol Joy	8,117.74	Lescure Jr John Motter	1,995.83
Langsford Properties LLC 2,510.01 Letourneau Marsha Vigue 3,923.83 Langsford Properties LLC 4,215.47 Levin Arthur L 3,490.80 Langshaw Deborah 4,034.14 Levin Jann B 3,934.60 Lanigan Mathew 11.54 Levines Lea R 3,358.30 Lanigan Mathew James 2,107.42 Levis S James Jr 1,212.84 Lanigan Matt 5.20 Lewand Helene Marie 662.53			Leskowsky Raymond J & Jennifer E	
Langsford Properties LLC 4,215.47 Levin Arthur L 3,490.80 Langshaw Deborah 4,034.14 Levin Jann B 3,934.60 Lanigan Mathew 11.54 Levines Lea R 3,358.30 Lanigan Mathew James 2,107.42 Levis S James Jr 1,212.84 Lanigan Matt 5.20 Lewand Helene Marie 662.53				
Langshaw Deborah 4,034.14 Levin Jann B 3,934.60 Lanigan Mathew 11.54 Levines Lea R 3,358.30 Lanigan Mathew James 2,107.42 Levis S James Jr 1,212.84 Lanigan Matt 5.20 Lewand Helene Marie 662.53				
Lanigan Mathew11.54Levines Lea R3,358.30Lanigan Mathew James2,107.42Levis S James Jr1,212.84Lanigan Matt5.20Lewand Helene Marie662.53				
Lanigan Mathew James2,107.42Levis S James Jr1,212.84Lanigan Matt5.20Lewand Helene Marie662.53				
Lanigan Matt 5.20 Lewand Helene Marie 662.53				
	•			
Lanzetta Thomas M & Donovan Joan L Trustees 4,198.35 Lewand Helene Marie 2,943.03				
	Lanzetta Thomas M & Donovan Joan L Trustees	4,198.35	Lewand Helene Marie	2,943.03

Lewand Helene Marie	767.77	Lukas Malte & Marcia J	2,752.19
Lewand Helene Marie	911.69	Lukas Marcia J & Malte	5,091.02
Lewand Helene Marie & Koch Dana J	718.96	Lunde Jeffrey S & Catherine J Trustees	4,419.61
Lewia Bruce & Jennifer	2,066.84	Lush Ernest L & Van Ness M	1,167.83
Lewis Family Realty Trust	5,539.26	Lush George P & Caroline E	476.13
Lewis Scott G & Hsieh Chia-Ju	2,411.74	Lush John & Faith	253.60
Lewis Susan K Trustee	10,104.06	Lush John & Faith	53.89
L'heureux Roland M Jr	591.52	Lush John & Faith	69.11
			72.91
Lichte George L	3,278.41	Lush John & Faith	
Liebel James & Maryann P	2,242.46	Lush John & Faith	97.64
Lighthouse Properties LLC	1,059.41	Lush John & Faith	64.03
Lincoln Brian C	4,438.63	Lush Pauline E & Earl R	746.85
Lindblom Sarah	37.91	Lussier Gerald J	5,194.36
Lindley Allen L Jr & Bird Elizabeth L	7,834.34	Luthern William R & Joan B	4,607.91
Lindsey Jane M	43.37	Lutjen Paul M & Donna A	798.84
Lindsey Jane M	3,461.01	Lyle Robert A & Katherine B	1,422.06
Linnemann Roger E & Patricia M	5,861.33	Lyman Ernestine M	6,375.50
Linnemann Roger E & Patricia M	298.61	Lyman George F	2,272.89
Lint Eric B	2,264.01	Lyna Patricia G	3,011.50
Lipkin Robert L & Mary Lou	1,402.41	Lyna Patricia G	5,816.32
Liss Roberta & Mitchell Elizabeth	1,800.56	Lynch Marie & Defrancesco Carole	192.74
Litchfield Duane	2,979.17	Lynnfield Woods Homeowners Association	100.17
Littell Linda L Trustee	5,359.84	Lyons Michael & Jacqueline	1,104.43
Littell Pamela A	10,760.88	M3300790 Canada Inc - Molson Eric	24,510.44
	1,916.58	Mabee Carleton H & Andrea	
Little Norma E & Clyde G			3,509.19
Little River Real Estate Trust	3,607.46	Maccachran Robert F & Susan H Trustees	2,981.07
Little Vineyard Properties	426.68	Macdonald Brian & Susan	4,083.59
Litwiller Joanne F & Lonnie S	1,817.04	Macdonald Brook & Luanne	54.97
Loffredo Suzanne Newell	4,002.44	Macdonald Graham W	3,469.25
Loika Family Trust	3,816.68	Macdonald Graham W & Dolan Elinor W Trustees	3,367.81
Lombard David F & Susan D	382.30	Macdonald Graham W & Dolan Elinor W Trustees	3,503.48
Lombard David F Et Al	2,584.18	Macdonald Roderick D	2,676.75
Lombard John C & Janet	3,540.26	Macdonald Roderick D & Lafave Ernestine	3,740.60
Longo Joseph W Jr & Corinne C	4,058.23	Mace John T & Claire M Trustees	4,070.91
Longworth James M & Lynne L	7,731.63	Macgregor Karen L	1,574.86
Lonsberg John V	5,636.89	Mackiewicz Thomas G & Susan M	2,468.16
Lord William E	3,383.02	Mackinnon Ruth I	1,644.60
Lorden Kenneth & Witham Susan	1,072.73	Maclaren Laurie	1,544.42
Loring Caleb III & Ladd Edward H Et Al Trustees	3,531.38	Macleod Carol H & Robert B Jr	67.84
Loring Robert S & Annette S	7,061.49	Macleod Carol H & Robert B Jr	2,017.39
Lovejoy Builders Inc	233.95	Macmartin J Alexander Jr	3,376.68
Lovejoy Keith W Sr & Jane	1,749.84	Macqueen Mary G	7,394.98
Lovejoy Kenneth R	741.78	Madden Katherine L	325.24
	1,307.31	Madden Robert A & Carole P	3,020.38
Lovejoy Kenneth R & Mary J			
Lovejoy Management Group LLC	464.72	Madden Ruth C	1,714.97
Lovejoy Michael J & Chisholm Kerri H	2,063.04	Madore Marilyn A D	992.21
Lovejoy Richard J	2,957.61	Maher Celeste	179.42
Lovejoy Richard J	737.98	Maher Celeste	8,858.88
Lovejoy Richard J & Robin J	1,863.33	Mahoney Donald R	2,428.22
Low Richard S Jr & Darlene	1,269.27	Mahoney Kevin G & Stacy T	1,092.38
Lowell Edgar G & Louise P	1,385.92	Mahoney Paul & Patsy	6,077.52
Lown Bradley M & Elizabeth Anne & Sarah	6,811.06	Mahoney William & Carole	1,810.07
Lown Robert G & Elizabeth	2,558.82	Maiona John A Jr & Christopher B	4,210.39
Lown Robert George	3,315.82	Maiuccoro John & Cathiann	5,783.35
Luby John E & Agnes	4,481.75	Maiuccoro John V & Cathiann	38,628.99
Luby John E & Agnes M	472.96	Malconian Richard G	5,430.84
Lucas On 9	59.53	Malone Debra S & John F Jr	3,982.15
Lucero John	7,180.68	Malone John F Jr & Debra S	54.52
Lucey William S & Jeannine A	3,888.32	Maloney James H Jr & Joan S	2,425.05
Lucht Robert & Jane	2,335.02	Maloney Richard A & Alice	3,583.37
Ludwig Phillip & Joan	8,973.00	Maneche Houchidar C Trustee	3,262.56
Lukas Elizabeth R	2,463.09	Mannetta Thomas J	1,172.27

	0.0-1.01		
Manning Joseph W & Lora L	3,371.61	McCabe Bait Co Inc	6.40
Manschreck Theo C & Judy Laughery	4,502.03	McCabe Bait Co Inc	2,223.44
Mansfield Thomas R & Allyson M	1,900.73	McCabe F Richard	1,330.77
Marcotte Christine L	2,140.38	McCabe Francis R	4,999.72
Marcotte Raymond R & Gayle M	596.59	McCabe Francis R	206.05
Marcus John T & Ruth G	3,693.68	McCaffery William & Catherine B	1,827.82
Mariano Richard M & Susan L	3,814.78	McCall Robert J & Rita F	3,376.05
Markowitz David	4,458.92	McCann James E & Helen I	492.62
Marlin Leasing	20.80	McCann James E & Helen I	1,541.89
Maron Michael B & Dawn L	3,062.22	McCarthy Charlotte F	2,558.82
Marsters Mary S & Andrew V	623.86	McCarthy Ruth F York & Ronald J	587.72
Marsters Patricia W	1,908.97	McCarthy Sean P & Terrence J	3,194.73
Martin Brian C	613.71	McCarthy Stephen E & Cheri M	2,265.92
Martin Donald K & Margaret F	2,499.23	McCarthy Susan Trustee	13,520.05
Martin Gary E	2,418.08	McCarthy Thomas F Trustee	10,057.78
Martin Cary E Martin Leo & Priscilla B	2,449.14	McCarthy Virginia	2,277.96
	2,449.14		
Martin Martha Stone		McClelland Keith B & Mary Louise	1,470.25
Martin Peter M & Kristyn R	29,652.81	McConnell Helen Glen	5,985.59
Masi Susan Cornbrooks	2,076.35	McCrae Douglas M	3,488.27
Mason Janice M & Warren E	1,445.52	McCrae Douglas M & Virginia B	1,685.17
Mason Joseph W L & Gloria	81.15	McCrae John D & Deirdre E	1,106.96
Mason Joseph W L & Gloria L	119.19	McCrillis Robert A	916.76
Mason Richard & Joan M	3,804.00	McCrillis Robert A	737.34
Mason Richard G & Joan M	10,066.65	McCrillis Robert A	4,214.83
Masters George E & Rogers Judy A	1,641.43	McCrillis Robert A	805.18
Mather Linda S & Simpson Norman R Trustees	4,075.99	McCrillis Robert A	835.61
Mather Thelma S Trustee	3,849.01	McCrillis Robert A	98.90
Matson Anita E & Lacour Raymond M	2,844.76	McCrillis Robert A & Suzanne M	737.34
Mattesen Nancy	2,198.08	McCrillis Robert A & Suzanne M	345.53
Matthews Elizabeth	10.65	McCullough Charles D Trustee	3,522.50
Matthews Elizabeth	2,873.29	McCullough David A	956.71
Matthews Justin & Jill	1,082.24	McDonald Peter H & Linda D Trustees	3,144.64
Matthews Phillip H & W R	527.49	McDonald Susan	6.97
Matthews Sheila	4,219.27	McDonough Robert D & Charlanne	2,283.03
Matthews Sheila	183.86	McDougald Frank A	6,187.84
Matthews Sheila	155.96	McDougald Jr Frank A & Martha L	7,091.92
Matthews W R Jr & M H	436.83	McElwee Neal D & Joan M	2,483.38
Matthews William R Jr & Marcia H	7,672.03	McEvoy John J & Joan S	3,796.39
Matthews William R Jr & Marcia H	1,406.21	McGann Thomas V & Anna H	2,066.21
Matthews William R Jr & Marcia H	100.81	McGannon Martha E & Holway Jamieson E	1,860.79
Matthews William Rankin III			
	4,584.45	McGovern Kevin M & Tracy G	3,617.60
Mattuchio Richard F & Linda	2,180.96	McGrath Lora	3,873.11
Maucieri Nicholas R Jr & Deborah	4,720.13	McGrath Lora	4,266.19
Maucieri Nicolas R & Ann Trustees	2,419.98	McGrath Lora	6,467.43
Maule Family Goose Rocks Beach Trust	5,075.17	McGrath Michael D & Kelli A	1,933.70
Maushart Bradford S & Donna M	3,045.74	McGuire Jane B & Robert R	1,479.12
Maxwell Jeffery P & Marcella M	4,479.84	McGuire Robert & Jane	312.56
Mayes Timothy Kevin & Karen Dean Trustees	3,616.34	McHugh Alfred T	1,827.82
Mayhew Patricia M	2,041.48	McInnis Craig W & Heather J	2,063.04
Maynard Heidi B & Joseph D	1,345.35	McInnis Heather J	609.91
Maynard Joseph D & Heidi B	305.59	McKay John R & Sally M	1,157.68
Maynard Joseph D & Heidi B	2,390.18	McKay Lawrence A & Gloria A	2,675.48
Maynard Joseph D & Heidi B	459.65	McKenney Raymond E & Leach Linda	1,252.15
Maynard Joseph D & Heidi B	73.54	McKenney Raymond E & Leach Linda P	1,989.49
Maynard Lee Trustee	2,325.51	McKeown Michal	2,087.13
Mazeika Barbara N & David P	4,398.69	McKinnon Robert C & Gail P	1,207.14
MB Holdings LLC	75.26	McLaughlin Alfred L & Mary T	1,862.69
MB Holdings LLC	14,097.62	McLaughlin Charles H IV & Susan E	1,384.02
Mcaleer Edward J & Nancy B	7,597.22	McLaughlin George S Jr	3,657.55
Mcalpine Paulette Holden	1,215.38	McLaughlin O'Regan	1,349.79
McAlpine William	51.35	McLaughlin Robert A & Triplett Oleta A	3,348.79
McCabe Agnes E Trustee	4,622.49	McLean Gladys H	1,514.63
	1,522.15		1,011.00

McLean Gladys H	1,572.32	Miller Arthur C	2,944.30
McLean Gladys H & Harrison	1,512.72	Miller Douglas & Susanne	7,331.58
McLellan Alan D & Elaine M	1,959.69	Miller Douglas T & Susanne Elin	9,090.29
McLuskey Donald P Trustee	3,804.00	Miller G Christopher & D Kimberley	1,907.71
McMahon James T & Susan W	4,733.44	Miller Judith L	3,157.95
McMann James A & Colleen P	1,148.81	Miller Karen A	5,007.33
McManus Joan S & Myhra Judith S	79.88	Miller Louis F & Jill Ann	3,767.23
McManus Lawrence & Reynolds Anne	4,274.43	Miller Roger M & Jeanne L	9,449.14
McNally Elizabeth A & Robert J	3,497.14	Miller Roger M & Jeanne L	3,617.60
	3,442.62		
McNamara Carolyn K & John F		Millian Nancy L	2,234.85
McNamee Agnes C	1,860.79	Milligan Elizabeth P	2,070.01
McNerney Michael J & O'Connor-McNerney Kathleen	3,124.35	Milligan Elizabeth P	767.14
McPheeters Peter	1,413.19	Milligan Nancy L	1,414.45
McSweeney Denis P & Celeste M	2,283.03	Mills Robert T & Ugolini Elaine	2,372.43
McWilliams Carol J	3,729.82	Milton Kathleen M	1,434.11
Mead J Martin	1,842.40	Minchello James B & Linda J	16,068.73
Meagher Michael J & Lois	3,572.59	Mirsky Allan F & Duncan Constance C	1,131.06
Meagher Michael J & Lois	2,924.64	Mirsky Allan F & Duncan Constance C	3,937.77
Medeiros Ross And Kathryn	1,526.67	Mitchell Jon A & Susan I	5,100.53
Medina Mary Lucille	2,584.82	Mitchell Joseph	1,708.63
Meehan Maine Realty Trust	1,977.45	Mitchell Robert J & Dana Deborah A	2,863.78
Meek Peter H & Sheila H Life Estate	5,089.12	Mitchell Stephen L	1,799.93
Mehlhorn Ralph E & Eileen L Trustees	1,496.24	Mm At Wildes LLC	408.93
Mehta Lucy S & Rohit	2,468.80	Mobley Alice Burr	3,151.61
Meier Kenneth E & Rose J Trustees	2,085.86	Moir Allan K & Donna L	1,361.83
Meirowitz Elizabeth B Trustee	1,131.69	Molinari Deborah E	1,898.83
Melley John J & Neal F Trustees	3,946.65	Moller Kenneth III & Barner Christian Trustees	11,463.35
	1,021.37		1,163.39
Menard Raymond I & Claire	53.89	Molson Andrew T Et Al	
Menard Raymond I & Claire D		Molson Andrew T Et Al	6,261.38
Menter Shelly L	43.11	Monsaert Lenore A & Richard	2,056.06
Merchant William & Jane	7,020.28	Montagner Marc & Larose Mary Kae	21,586.43
Mercury Cartage	1,361.20	Moody Kavin W & Virginia	2,418.08
Merrill Allen C & Karen L	1,787.88	Moody Kavin W & Virginia C	1,051.17
Merrill George H Heirs	69.74	Moody Kavin W & Virginia C	3,365.27
Merrill Norman P & Judith A Trustees	4,557.83	Moon Marcie M & Curtis Carolyn C	2,878.99
Merrill Rebecca A & Richard K	915.50	Moon Robert & Barbara Trustees	2,350.24
Merrill Terry C & Caroline	4,332.12	Moon Robert F & Barbara R Trustees	548.41
Merritt George W & Martha	2,614.62	Mooney Louise J	254.87
Merrow Joshua Brooks & Alexander Carlson	1,580.56	Mooney Louise J	641.61
Merrow Wescott R & Elizabeth B	370.89	Moore Alton L & Marjorie	2,542.97
Merrow Wescott Rossman & Elizabeth B	2,391.45	Moore Jeffrey G & Yourine S A	4,968.02
Merry John C III	1,480.39	Moore-Renfrom Sherry & Paul W	5,578.57
Merzigian Jake & Varti Trustees	4,333.39	Moran John T & Bedelia A	3,530.75
Meserve Albert W & Beverly J	3,332.30	Morang James B	1,915.31
Meserve Lane Realty Trust	1,115.21	Morelli Michael J & Kerry H	2,733.81
Meserve Loretta J	1,536.18	Moreno Frank A & Maureen F	4,433.56
Meserve Stanley F & Barbara S	2,631.10	Morgan Carolyn M	1,738.43
Messer Mark W & Carlson Elizabeth A	2,191.10	Morgane Cecile Trustee	5,421.33
Metcalfe Michael S & Jennifer L	1,427.77	Morgenstern Saul P & Rothenstein Julie	4,514.08
Meyer Family Realty Trust	6,776.83	Morison Mary Park	2,142.29
Meyer Herbert W III & Elaine	1,631.28	Morris Cynthia P	3,755.18
Meyer Prudence S & Butash Susannah R	7,523.04		3,231.50
		Morrissey Mary Ann & John	
Meyer Richard T & Janis M	4,557.83	Morse Albert H & Priscilla G	1,624.94
Meyer Robert B & Maureen V	1,072.73	Morse Donald M & Nancy A	2,723.03
Meyer Roger F & Joan S Trustees	336.02	Morse Philip A	2,473.87
Michelman James D Life Estate	3,674.66	Morton Dana R	686.62
Middleton Marjorie D	2,598.77	Morton Dana R & Wendy S	685.99
Midgley Family Revocable Trust	5,529.75	Morton David C & Carlene R	1,098.09
Milburn James R & Nancy H	1,659.81	Morton Michael S & Susan M	3,666.42
Miles Daniel F	1,596.41	Morton Wendy S	2,863.14
Milewski Sally M Trustee	2,766.78	Moser Stephen J & Denise A	2,544.88
Millard Family Trust	3,984.69	Mosher Lionel W	968.12

Mosher Raymond E Sr & Dorothy M	741.78	Neff Peter & Kimberly	1,574.22
Moshimer Patricia M	3,086.31	Nelligan James P & Kathryn A	2,485.28
Moshimer Paul D	832.44	Nelson Clarence T & Sarah	12,897.46
Moshimer Robert H	4,741.69	Nelson Clifton A Jr	1,958.43
Mosser Virginia	3,797.03	Nelson Daniel C & Nancy K	16,075.07
•	1,248.98		1,688.34
Motes Heather		Nelson Edward J & Joyce G	
Moulton Albert W & Jean C	2,060.50	Nelson Louise M & Bruce K Trustees	7,391.81
Moulton Alice	1,458.83	Nelson Robert A & Joanne C	2,229.14
Moulton Frank R & Ann F	2,937.96	Nelson Virginia L	1,410.65
Mountain Tops Inc	22.95	Nelson Wendy	4,306.76
Mountain Tops Inc	2,953.81	Nesbit Catherine A	2,978.53
Mrs JJ Inc	2,641.88	Nesher Jill & Robert	3,568.79
Mst Enterprises LLC	21.81	Nesher Robert A & Jill C	8,146.90
Muhrer Jill C	4,583.19	Nest Benjamin F & Sara M	2,816.23
	2,342.00		
Mullarky Kevin H		Ney Barbara G	5,075.17
Mullen Sean P & Mary Lou J	1,832.89	Nichols Raymond S & Ellen L	3,860.43
Muller Helen	2,355.31	Nichols Rosemary D	1,200.16
Mulligan James L Jr & Gwen L	1,842.40	Nichols Rosemary Dickinson	748.12
Mullin Jerome L	1,796.12	Nickerson Charles L Trustee	11,628.83
Mulsow Susan M	2,431.39	Nickerson Charles L Trustee	58.33
Mulvihill Kristen Andrea	9,953.80	Nickerson Gary W & Karen L	3,670.86
Mulvihill Mary Jane & Jason D	11,723.93	Nickerson Sally Life Tenant	12,942.48
Munette William H Jr	1,255.95	Nickerson Virginia Bourne	3,587.81
Munson Stuart C & James H	3,365.91	Nickerson Virginia Bourne	79.25
Murphy Ann H Z & Robert	4,155.87	Nickerson William M	3,603.66
Murphy Charles M	6,175.79	Nicolls Margaret E	2,022.46
Murphy Edmund J & Elaine	2,070.01	Nieuwkerk Willem F & Maria N	5,026.35
Murphy Elaine D Trustee	2,243.09	Niland William C & Patricia A	2,264.01
Murphy John F & Margaret Life Estate	3,746.31	Nineteen Ocean Avenue LLC	3,284.12
Murphy Jospeh P & Donna M	2,142.29	Nixon Howard J Family Irrevocable Trust	4,660.53
Murphy Mary Jane W & Francis L Trustees	4,519.79	Nixon William A & Katherine O	341.09
Murphy Paul P	2,899.92	Nixon William A & Katherine O	11,623.76
	871.12	Noble Thomas A & Sandra E	2,347.70
Murphy Paul P			
Murphy Robert T & Elizabeth A	16,400.31	Nompleggi S John & Paula	1,252.15
Murphy Sharon E	2,630.47	Nonis Gregory & E H	599.76
Murphy Timothy J & Wendy	1,770.76	Norby Llaney & Dorset	1,502.58
Murray Dean L & Amanda D	3,771.67	Normandin Kelly G	1,097.45
Murray Earl B & Margaret J	3,079.34	Northern Leasing Systems Inc	11.10
Murray James Metcalf	4,058.23	Northern Ne Tel Operation	213.78
Murray Juliet J	3,699.39	Northern New England Telephone	1,884.25
Muse Christopher P & Mindy M	1,452.49	Norton Mary Louise	2,726.20
Muse Christopher P & Mindy Miller	2,642.51	Norton Robert S & Lynne B	2,671.68
Muse Elizabeth A	854.63	Norwood Road Realty Trust	2,698.30
Muse Thomas M	730.37	•	5,637.53
		Notman Donald D Jr & Pamela B	
Muse Thomas W & Sue Ellen	4,424.05	Notman Donald D Trust	7,748.75
Muse Thomas W & Sue Ellen	3,668.96	Novotny James F	2,031.97
Myers Fred G & Maccarthy Mary C	2,280.50	Noyes Jonathan E & Monica B L	3,554.84
Nabor Trust	918.03	Noyes Monica B L & Sarver Jill I L	3,475.59
Nadeau Mark E & Christina B	6,302.59	Noyes Monica Bettina Leach	891.40
Nagle John Co	934.52	Nunan Christopher J	1,923.56
Nagorniak John J	3,419.16	Nunan Dale & Eleanor J	704.37
Nahil John	71.52	Nunan Dale O & Eleanor J	1,542.52
Nahil John G	13,656.36	Nunan Keith & Richard	23.27
Napolitano Robert A & Deborah	7,697.39	Nunan Keith B & Richard C	1,654.11
Nardi Charles L & Marie J Trustees	18,332.74	Nunan Keith B & Richard C	2,152.43
Nassua Tower Realty LLC	3,379.22	Nunan Norman H & Shirley C	1,554.57
National City Bank	930.71	Nunan Raymond W	2,173.99
Natoli Joan E & Richard	5,809.34	Nunan Richard C & Terri L	1,340.28
Natoli Richard & Joan E	2,175.25	Nutter James G & Sandra B	1,920.39
NC & MM Management LLC	4,192.64	Nype H Russell	3,622.04
Neathery Elizabeth	859.07	Nype Russell L	2,810.52
Neathery Elizabeth M	3,514.90	Oakley Joseph C & Mary S	1,735.89
Hoddioly Elizaboth W	0,017.00	Callidy Goodpit C & Mary G	1,700.00

Obert Richard J & Sandra A Trustees	1,170.36	Paine W Robert & Evelyn	2,126.44
O'Brien Andrew L & Lisa A	3,364.00	Painter Stephen H III & Corbey Ann K	4,586.99
O'Brien Arnold & Joan	2,260.21	Palaima Alphonse J & Leonora	4,890.04
O'Brien Charles J & Mary L Life Estate	3,781.18	Palano Rose M & James P & Adams Gracine	2,883.43
O'Brien Cornelius L & Eleanor G	2,907.52	Palermo Stephen & Grete	2,390.18
O'Brien Jeffrey M & Jamie M	2,932.25	Paley Family Homes	12,707.26
O'Brien Patrick G & Geraldine	8,034.05	Palmer Gretchen E	2,527.76
Ocean Avenue Realty Trust	3,121.82	Palmisano Samuel & Gaier N	15,158.94
Ocean National Bank	3,883.25	Panagiotu Matthew W	12,358.56
Ocean National Bank	296.78	Pangborn Marion	3,629.02
Ocean View Trust	2,665.34	Panzenhagen Steven	2,304.59
Oceans 7 LLC	9,979.79	Papaz G Michael & Jane	3,410.29
O'Connor Alexei L	1,078.43	Pappalardo Wilma A Trustee	2,769.31
O'Connor Jay Jr & Michael	6,572.04	Pappas Robert A & Kathleen A	703.74
O'Connor Jo-Anne F	2,236.75	Paquette Mark R & Cynthia S	2,553.12
O'Connor Terrence G & Leahey Joan M	11,652.29	Paradis Kevin M	1,579.29
O'Connor William J & Serena A	2,693.87	Parent Karen J & Gilman B	1,564.71
Oddy John G III & Diane M	2,239.92	Parisen Margaret A & Richard	2,268.45
O'Donnell John M & Ferreido Roxana M	5,353.50	Parker John A & Jeannette	4,878.63
Ogden Vernon E	81.15	Parrish William D & Sharon S	2,452.31
O'Hara Desmond Trustee	341.09	Parrott Charles S & Lynda W	3,306.31
O'Hara John & Barbara	3,959.96	Patten Dawn D & Donald D	1,589.44
O'Hara Karl J & Barbara	3,000.72	Patten Donald D & Dawn D	2,023.09
Old Fort Inn & Antiques Inc	11,279.49	Pattillo Linda & Murray David J Jr	1,097.45
Old Fort Inn & Antiques Inc	1,526.67	Pattillo Linda L	6,605.01
Old Salt Pantry & Gifts	9.19	Pattison Timothy & Solomon Harriet	2,690.06
O'Leary Richard D Trustee	3,563.71	Pavlic John C & Jessika G	1,905.80
O'Leary Richard D Trustee	3,675.30	Payne Leo R & Suzanne M	2,440.27
Oliver Richard W & Tracey S	1,941.31	Pearce Robert H	992.21
Ollari Constance A	3,032.42	Pearce Robert H	3,903.54
O'Neill Edward J Jr	5,423.87	Pearlmutter Nina & Frink Orrin	5,445.43
O'Neill Gary Michael & Frazee Cynthia Ho	391.18	Pearse Deborah M & Donath Bruce R	6,130.78
	4,082.33	Pearse Deborah M & Donath Bruce R	2,906.89
O'Neill Jr Eugene F			
O'Neill Linda D	6,822.47	Pearson Jacqueline W	933.88
O'Neill Linda D	1,295.26	Pelletier David G & Sarrette Susan M	2,745.85
O'Neill Linda D	11,464.62	Pelletier Gregory J & Sandra B	2,669.14
O'Neill Timothy J	63,079.83	Pendergast Craig & Cheryl	6,270.26
O'Neill Timothy J & Linda D	4,429.76	Pendergast Craig A & Cheryl L	118.56
Oransky Lori L	2,163.21	Pensco Trust Company	592.16
Orciani Jane A	933.88	Pepin Karl A	1,572.32
O'Reilly Robert J	510.37	Perkins Carla	5.64
O'Reilly Robert J & Seifridsberger Waltraud	1,488.63	Perkins Carla L	2,429.49
Orme Lawrence E & Corinne M	4,681.46	Perkins Constance L	2,894.84
		Perkins Constance L Perkins Donald F & Jean M	
Ory Andrew David & Hammett Linda G	279.59		2,327.41
Ory Andrew David & Linda Gail Hammett	10,966.30	Perkins Donald F & Jean M	4,098.18
Ory Robert G & Marjorie	14,376.58	Perkins Henry S & Suzanne C	2,936.69
Orzech Theodore R	349.97	Perkins Lee S & Ann G	3,051.44
O'Shea Kelly O	1,877.91	Perkins William R & Kathleen M Trustees	3,913.05
Oster Carol L & Olson Robert L Trustees	2,577.84	Perlmutter Richard M	7,125.53
Osthues Robert H & Davis Beth A	3,968.84	Perloff David S & Sandra L Trustees	15,166.55
Otis Family Limited Partnership	2,614.62	Perrson Ruth C	59.03
Otis Karen L & James C	190.83	Perry Christopher L & Ann Marie	3,032.42
Ottman Mark S	1,833.53	Perry Elizabeth M & John G	2,432.66
		_ * .	
Overton Gretchen A	5,440.35	Perry Janet	2,819.40
Owen Andrew P	3,444.52	Perry Jill	1,979.35
Owen Christopher John & Mary Helen	3,163.66	Perry Parker D	1,584.37
OWR LLC	810.89	Perry Phyllis	2,148.63
OWR LLC	795.67	Perry Richard & Carlson Elaine	4,088.67
OWR LLC	11,102.61	Perry Richard J & Carlson Elaine M	1,049.90
Oxbridge Corporation	3,490.80	Persson Ruth C	2,278.60
Ozalis Sheila A & Smith Mark A	4,443.71	Peters Susan Babcock	88.76
Page Lyman A	7,475.49	Peterson Donna M	1,106.96
g - j 	.,		1,100.00

Peterson Laurie E	2,895.48	Preble Gail G	3,738.70
Peterson Mark A & Anne M	16,630.45	Preble Luverne C	2,899.92
Petros James G & Susanne S Trustees	5,192.46	Preble Luverne Clough	1,055.51
Pettegrove Lois M & Garry G	8,077.16	Preble Robert J & Luverne Clough Trustees	2,770.58
Pettegrow Brent A & Pettegrow-Carpino Elaine	2,362.92	Prendergast Mary Elaine	6,154.87
Pettegrow Mark Dale & Witek James	821.66	Prendergast Michael D Jr & Kathryn L	2,180.33
Phebe's LLC	4,919.84	Prevet James & Patricia	2,467.53
Philbrick Cathy A	930.08	Price William K & Irene R	3,916.85
	673.31		
Philbrick Daniel L		Prichard Brian Robert	3,817.31
Philbrick Daniel L	2,633.64	Prichard Brian Robert	4,251.60
Philbrick Daniel L & Mary	2,260.21	Proctor Hiram Heirs	248.53
Philbrick Daniel L Jr & Sharon J	1,685.17	Proctor Pamela K	754.46
Philbrick Kevin L	1,893.76	Proctor Pamela K & Trakimas Wayne A Trustees	2,421.25
Philbrick Peter A Sr & Dianne Lee Trustees	1,938.14	Prunier Suzanne B & John H Trustees	14,540.79
Philbrick Terry	1,469.61	Pulsifer Daphne & Bates Daniel W & Elliott M	2,310.30
Phillips John S & Magdalene	2,813.06	Putnam Josephine F	1,289.56
Phillips Leland A	1,772.66	Putnam Josephine F & Arnold	1,324.43
Phillips Robin	2,236.75	Queen Grace Est	3,894.66
Phillips Wesley H	860.34	Quezada Annette P	4,523.59
Phillips Wesley H & Elizabeth A	4,976.90	Quigley Leslie Cargill & William F	4,417.71
Phinney Allison W	9,698.93	Quigley Steven F & Karen I	2,217.73
Piasecki John J Jr	2,212.66	Quilted Goose	13.63
Picavet Robert C & Marjorie C	4,623.76	Quilter Joanna Bell	2,404.13
Pichette Linda	2,717.32	Quinn Realty Trust	2,128.97
Pickard Union LLC	3,852.82	Quint Prudence T & John B	1,799.93
Pierce Gloria F	1,226.79	R Smaldone Inc	902.18
Pierce James L & Catherine L	2,673.58	R Smaldone Inc	905.99
Pierce Joan	5,505.02	R Smaldone Inc	888.23
Pierce Mary T	11,194.54	Radham Park Properties Limited	1,583.73
Pierce Richard L & Beatrice	1,541.89	Rahim Joyce L	471.70
Pinckney Family Living Trust	2,905.62	Raines Kristen B	10,727.91
Pinckney Family Living Trust	3,903.54	Raines Merilee	5,442.89
Pinel John & Helen	1,987.59	Raines Merilee	126.17
Pingree E Jason & Penelope	633.37	Ramsey David L & Tracy A	6,801.55
Pirylis Tracy	1,200.80	Ramsey David L & Tracy A	61.50
Pitney Bowes Global Finc	28.85	Ramsey Robert J Trustee	5,910.78
Pitney Bowes Inc	10.40	Ramsey Thomas M Et Al	10,842.03
Plaisted Scott L	1,694.05	Rand George C Jr Trustee	2,255.77
Plamondon Christopher J	1,407.48	Randall Kenneth W & Beverly	1,562.81
Plourde Paul A & Westcott Lana M	1,612.26	Randall Linda A	1,354.22
PMC Realty	10,599.85	Rapp Brian J & Hanley Claire O	1,959.69
Pochebit Stephen M & Celine M	12,114.47	Raum Clifton E & Marlene Trustees	2,620.32
Poirier Daniel W & Janet L	3,544.06	Rauscher Mary M	1,912.14
Poli Jo Ann	1,949.55	Ravenello Renato Trustee	1,548.86
Poli John C Trustee	1,231.23	Raymond Bryan	1,446.79
Poli John C Trustee	1,048.64	Raymond Martine B	2,116.93
	459.02		1,048.00
Poli Rita		Raymond Peter W	
Polo Janet	885.70	Raynor Kenneth C & Anne F	1,567.88
Polo Janet M	884.43	Raynor Kenneth C & Anne F	2,418.08
Polo William	886.33	Read Bruce M & Butterworth Laura	317.63
Pond Island Partners LLC	773.48	Read Bruce M & Butterworth Laura	311.29
Poole Christopher A Trustee	10,491.43	Read Rebecca & James	1,739.06
Poore Nathan & Jennifer	1,867.76	Read Sara M Trustee	83.05
Port Building Trust	2,933.52	Read Sara M Trustee	60.86
Port Lobster Co Inc	2,616.52	Read Sara M Trustee	66.57
Poulin Robert J & Margaret M	4,273.16	Reagan Marian A	1,541.89
Powell David Gould & Elaine Catherine	3,022.91	Reale Nancy M & Theodore J	7,481.83
Powell Robert M Jr & Joanne M	3,793.86	Redden Michaela A Trustee	2,473.87
Powell Stephen W & Janet S	1,526.67	Redmond John J & Stephanie	1,334.57
Powers Althea A	4,618.69	Redmond John J & Stephanie Thayer	3,185.22
Powers Julia A	3,375.42	Redmond Michael P & Karen E	1,598.31
Poznanski Helga Trust	2,380.67	Reece Katherine Lee	2,451.04

Reed Everett C Trustee	4,062.67	Roberge Scott D & Diane L	1,638.89
Reed Everett C Trustee	10,530.11	Roberts Alfred E	4,089.30
Reed Michael A	2,810.52	Roberts Everett L	4,361.29
Rees Susan J & Jeffrey	5,015.57	Roberts Everett L	852.10
Regan Mary T Trustee	2,838.42	Roberts Frederick N	355.67
Regan Patrick J Trustee	4,401.23	Roberts Michael P & Sandra C	2,796.57
Regan Robert F & Susan E	1,908.34	Roberts Susan B	2,319.17
Reid Charles E Jr	2,482.11	Robertson David & Diane M	2,477.67
Reid Charles E Sr	3,221.35	Robertson Family Trust	1,343.45
Reid Charles E Sr	20.61	Robertson Mary Helen Estate	326.51
Reid Charles E Sr	3,745.04	Robinson Davis R & Suzanne W	4,501.40
Reid David B & Paula J	1,815.78	Robinson Davis R & Suzanne W	2,582.92
Reid Debra J	1,356.76	Rocky Coast Realty LLC	473.60
Reid Gregory W	2,885.33	Rodgers Allan G	3,282.85
Reid Robert W & Janice M	2,924.64	Rodiger Gregory W III	5,868.30
Reid Wallace E	3,059.68	Rodiger Walter G Jr Trustee	4,165.38
Reigeluth John B Jr	1,699.12	Rodrick Laurence A & Mary Jean	1,422.70
Reilly Edward M	4,197.08	Rogers Dennis A & Gray Susan S	1,848.74
Reminger Richard T & Bille G Trustees	10,104.06	Rogers Mark J & Alison S	2,383.21
Rensel John R & Wigle Christopher C	2,399.06	Rokowski Susan E Trustee	3,448.96
Reny Martin A	3,547.23	Roller Mark A & Gail L	1,709.90
Reynolds Charles H	5,990.03	Rolys English Fudge	5.14
Reynolds Leigh	1,591.34	Romanos Paul & Charlene A	2,045.28
Reynolds Pamela T	4,321.98	Romine Donald J & Rhoda M	1,870.30
Reynolds Patricia M & Taylor Brian	3,509.19	Ronan Christopher J & Janet M	1,698.49
Reynolds Thomas H	1,251.52	Roper Sally	1.97
Rhdick Joanna Oliver & Hughes Kimberly C	1,358.66	Rose Alice L Trustee	1,636.35
Rhumb Line Motor Lodge Inn	16,673.57	Rose Joyce L	3,690.51
Rice Linda M	8,148.17	Rosen James P	3,111.04
Rice Louise S	910.42	Rosenberg Ira J & Judith A	3,506.02
Rice Robert & Delahunty-Rice Therese Mary	9,640.60	Ross Frederick S & Milligan Elizabeth B	2,342.00
Rice Stephen & Louise	39.94	Ross Gerard	2,385.11
Rice Stephen H & Louise S	2,005.34	Ross Laura J & Gerard	4,610.45
Richard Catherine A	991.58	Ross Stephen J & Holly C	1,474.05
Richard Gerald M & Catherine A	4,103.25	Ross Vickie E	1,744.77
Richardson Stephen C & Judith B	4,455.75	Rossi Jeanne M	1,941.94
Richardson Todd A & Morgan Pamela	2,728.10	Rossics David J & Nicole J	1,730.19
	836.25	Rotchford Peter & James	2,361.02
Richardson Todd A & Morgan Pamela A			•
Richter Isabel N	3,631.55	Rote Esther Louise	706.28
Ricker Robert & Mary	1,684.54	Roth Gary S	2,077.94
Ridings Roseann M & Machado Robert B	1,403.04	Roth Gary S	4,155.87
Ridlon Gary & Marjory	1,766.32	Rousseau Laurie C & Shawn D	2,478.31
Riggieri Albert A Jr & Judith F	4,142.56	Rowe Kenneth E Trustee	10,085.67
Rigney Brian F & Fitzpatrick Richard Trustees	10,211.84	Rowe Robert P & Lynda A	2,649.49
Rimmer Charles P Jr & Clare C	6,683.63	Rowell Glendon	9,610.17
Rimmer Christopher C Trustee	11,443.70	Rowell Glendon & Jones Sabra R	3,107.87
Rinaldi John F	6,795.85	Rowell Glendon & Jones Sabra R	66.57
Rinaldi John F & Powell Brian	3,047.00	Rowse Kristin S & Jane S	1,125.98
Rinaldi John P Spray Trust	4,224.34	Rubero John & Deborah	1,490.53
Rinaldi Realty Limited Partnership	4,105.78	Rubino Guy J & Nancy L	2,325.51
Rinaldi Realty Ltd	7,710.07	Ruff Harold C Jr & Catherine A	1,930.53
Risigo Lawrence J & Susan P	3,957.43	Ruggles Thomas M & Jeanne P	363.28
Ritchie John Charles & Cheryl A	4,424.05	Ruggles Thomas M & Jeanne P	2,017.39
Ritchie Sondra K	1,408.75	Runyon Jamison	4,326.42
River Dock LLC	4,067.11	Ruskoski Linda M	4,391.72
Rizzieri Gerald A & Melissa	5,676.84	Russell Barbara H	10,422.96
Rizzo Brenda L Et Al	1,068.29	Russell Robert P & Elizabeth S	4,385.38
Rizzo Charlie & Kerry L	872.38	Russo Mark J & Nancy A	3,515.53
Rizzotti Dana J & McCaffrey Erika M	1,620.50	Ryan Phyllis	5,390.90
•	1,503.21		
Roach William N		Ryan Phyllis Ryan Phyllis & Harris Eugene A	1.27 1,544.42
Robart Edward R & Nancy W	1,918.48 3 786 25	Ryan Phyllis & Harris Eugene A	
Roberge Richard J & Elaine J	3,786.25	Ryan Winston C & Christine B Trustees	4,514.08

Rybczyk Stephen M & Carole A	5,026.35	Sciera Brian	2,416.81
Saboski Eleanor	527.49	Scollins John R Jr & Jean M	2,717.96
Saboski Eleanor Margaret	1,251.52	Scontsas George P & Donna L	2,565.16
Sahin Kenan	195.91	Scoon Kristine L & Davey S	5,446.69
Sahin Kenan	1,276.88	Scott Denis & Patricia	1,654.74
			,
Sahin Kenan	195.27	Scott William W & Nina Savin	2,407.93
Sahin Kenan E	8,206.50	Scott's Woods LLC	987.14
Sahrmann Thomas R & Anne H	1,816.41	Scowcroft Brent Trustee	2,527.76
Salem Capital Group	1,913.41	Scribner Eleanor A & Robert H Trustees	10,105.33
Salinaro Living Trust	3,154.15	Scribner Holly J	867.95
Salo John E & Kristine E	2,491.62	Scribner Holly J	3,823.65
Salter Barry M & Morris Carol R	2,574.67	Scribner Robert	1,922.92
Salvas Denis & Roxanne	6.66	Seabury John D & Carol L	4,543.24
	46.66		
Salvas Denis & Roxanne		Seaside Hotel Associates Limited Partnership	14,025.98
Samson James M & Dana	1,865.23	Seaside Hotel Associates Limited Partnership	3,719.68
Samuels Lois A	482.47	Seaside Hotel Associates Limited Partnership	34,463.61
Samuels William P & Lois Ann	6,447.78	Seaside Hotel Associates Limited Partnership	429.47
Sanborn Patricia F & Lombard Anne S Trustees	12,093.55	Seaver Raymond K & Susan E	1,574.86
Sanborn Roberta A	1,422.06	Seavey Ann	1,489.90
Sandcastles LLC	11,302.32	Seavey David Lunt	183.23
Sanders Ann C & Cournoyer Kathleen	1,353.59	Seavey H Stedman & Elizabeth P	2,938.59
Sanders Neal D & Kathryn J	2,609.54	Seavey Roger A & Lucille D	1,876.64
Sanders Robert W & Ann C M	1,930.53		2,066.84
		Seaward Claire & Ransone Jane S	
Sanderson Eleonore P	2,420.61	Seckinger Daniel L & Patricia M	21,942.74
Sandifer Michael & Alice B Co-Trustees	13,587.25	Seeley Mark E	1,039.76
Sandler James	4,266.82	Seibel Kelly & Peter	1,855.72
Sandpiper Capital Management LLC	6,506.74	Seigle Marilyn A Trustee	4,350.51
Santamaria James F & Nancy N	70.37	Selsby Harvey & Mary Lou	6,029.34
Sarbacker Michael R	1,564.71	Senese John G	6,821.21
Sargent Pamela E	1,054.98	Senning Calvin F	2,925.91
Sargent Peter E & Karen	5.71	Serignere Nicholas F & Paula J Trustees	4,616.15
Saunders Daniel J & Patricia L	1,725.75	Serpa Dean & Irene	2,575.31
Savastano Andrea G Family Trust	1,905.17	Serreze Victor C & Geraldine	1,941.31
Savignano Barbara F	2,427.59	Sessler Stephen M & Robyn C	3,245.45
Savona Jack & Anne	2,052.89	Shakra Lauri A	1,380.22
Sawyer Christine M Et Al Trustees	1,808.17	Shanahan William T & Jane K	3,644.23
Scanlon Jane Etherington & James	1,468.34	Shannon Stephen C & Winterson Barbara J	1,142.47
Scannell Mary M & Mark E	2,722.40	Shannon Stephen C & Winterson Barbara J	2,923.37
Scarborough William B Jr	3,085.04	Shapper Arlene B	1,997.10
Scarborough William B Jr	14,732.89	Sharkey Marguerite A	2,030.07
Scharff Edwina K & Monroe B	3,251.79	Sharpe Tracey L	938.32
Scharff Monroe B & Edwina K	13,274.69	Sharron Sandra & Joseph A	2,796.57
	,		
Scherer Elizabeth A & Stevick Glen R	5,219.09	Shaw Elizabeth & David W	4,820.30
Schiff Mark & Erick	689.79	Shaw Frances A	4,881.80
Schlegel Henry Jr & Rita A	3,603.02	Shaw Keith S & Sharon L	3,467.35
Schlegel Karen A & Henry J	1,016.94	Shaw Peter J & Wendy L	1,425.87
Schlegel Rita A	1,705.46	Shawmut Woods Homeowners Association	92.56
Schmalz Carl N Jr & Dolores T	3,197.90	Shea K P & Maginnis C R	2,031.34
Schmid Peter & Farrell Margaret	16,465.61	Sheehan John M & Louise M Trustees	1,870.30
Schmidt Anton A & Marilyn L	4,593.96	Sheehan John M & Louise M Trustees	1,517.80
Schmidt Bruce W & Jill	2,011.05	Sheehan Raymond T & Judith M	3,888.32
Schmidt Bruce W & Jill K	450.14	Sheldon Harry B Jr & Claire J	5,906.98
Schmidt Stephen R & Elizabeth	1,810.07	Shellene Michael J & Kathleen G	1,633.18
Schoener Carol L	2,120.10	Shepard Linda E	3,784.98
Schofield Bette	4,495.69	Shepard Rebecca B Trustee	4,472.87
Schoonmaker Robb E & Munette William H J	3,968.21	Shepherd Henry H Jr & Joyce P	3,028.62
Schriesheim Chester A	2,130.24	Sherman Carolyn K	10,927.62
Schudroff Michael	15,266.09	Shible Charlotte & Edward	4,027.17
Schurian Nancy C	5,294.53	Shields J Michael & Linda C	2,837.15
Schwartz Elissa	4,589.53	Shields Katharine Et Al	4,103.88
Scibelli Carolyn V	3,276.51	Shippee Thomas P & Kathleen R	6,847.20
Scientific Games International	45.08		3,169.37
Colontino Cames international	45.00	Shivel Glen L & Julie A	J, 103.J1

Shmalo A Nathan	3,431.84	Smith Royal S & Rosanne L	1,316.82
Shmalo A Nathan Realty LLC	3,566.25	Smith Sarah E	923.10
Shmalo Raymond & Rosalie Trustees	5,809.98	Smith Sarah E	3,106.60
Shmalo Raymond Trustee	3,613.17	Smith Scott Stuart & Royal S	806.45
Shmalo Raymond Trustee	3,424.87	Smith Shawn S & Dunbar Ann M	2,605.74
Shmalo Raymond Trustee	9,014.85	Smith Steve & Shannon	2,334.39
Shook Barbara A	1,156.42	Smith Thomas H & Ann T	3,527.58
Shore Margaret K	4,561.63	Smith Virginia D & Brooks Carl Jason Scott	80.52
Shore William H & Rosemary Jordano	10,029.88	Smith William Henry & Freeland K	810.89
Shoreline Builders Ltd	766.51	Snail's Pace LLC	12,970.37
Shorey William A Sr & Jean L	1,192.55	Snider Marvin & Faye	3,024.18
Shorthill David W & Patricia M	2,492.89	Snow Jill K	69.74
Shotwell Jennifer M	2,089.66	Snow John Roberts & Jennifer J	3,414.72
Shuffleburg Clayton W & Dorothy	393.71	Snow Maretta M	1,380.22
	4,308.66		3,116.74
Shultz David S & Ann A Trustees		Sola Ernest III & Dorothy E	
Shuris Elizabeth Lou Trustee	4,819.67	Solari John W & Lori A	5,844.21
Shuster Albert E & G Virgina	3,467.98	Solimini David A Jr & Maria C	1,768.86
Sidari Joseph N & Karen O	3,805.27	Sorenson George D Trustee	3,992.93
Siderides Elliot J Trustee	24,119.90	Sotir Et Al Trustees	5,431.48
Siderides Lambros E & Cleo I	3,487.00	Sotir John H & Luke T Trustees	3,274.61
Siegel Richard	900.28	Sotir Thomas & Beverly	27.33
Siegler Hansjorg & Irmgard Else Trustees	8,820.21	Soucy Suzanne Wilkinson Et Al	4,042.38
Simmons Richard J & Margaret M	2,175.89	Soule Beverley Baum Trustee	3,047.00
Simons Leonard M & Sheila T	1,289.56	Soule Lawrence C III & Anna C	2,002.17
Sinclair Celia C Trustee	2,566.43	Soule Lawrence C III & Cullinan Sarah E	16,601.29
	2,333.75		39.31
Sinclair Sara E		Soule Lawrence C Jr	
Sinclair Thomas J	1,037.86	Soule Sharon T & Charles	2,170.82
Singer Kathleen M	4,663.70	Soule Walter F	2,957.61
Sinotte Daniel A & Theresa K Trustees	3,019.11	Soule Walter F	270.72
Sireen Geraldine E	2,266.55	Sousa Edward M Trustee	3,264.47
Sked Robert G & Dorothy A	2,333.12	Sousa William R & Aleta L	1,853.82
Skeirik Lewis & Patricia D Trustees	4,854.54	South Church Housing Corp	2,195.54
Skyline Drive Realty Trust	4,242.73	South Congregational Church	2,920.20
Slattery Patrick A & Candide	3,742.50	South Maine LLC	1,907.71
Sleeman Joseph	1,912.14	Spalding Edward L	1,552.67
Smaldone Joan	3,126.25	Spalding Edward L Jr	2,437.73
Smaldone Robert P	669.50	Spang Daniel	1,827.82
Smaldone Robert P	499.59	Spang Daniel L	1,422.70
Small Harrison D	2,002.17	Spang Deidre J	2,355.94
Small-Williamson Properties LLC	2,589.89	Spang Deidre J & Philip J III	1,558.37
Smart Delma M	626.39	Spang James R & Lois F	785.53
Smath LLC	890.14	Spang Kathleen	175.11
Smith Carroll M	1,088.58	Spang Kathleen M	1,671.86
Smith Clifton H & Anne B	8,226.78	Spang Louise Dwight	2,057.33
Smith David L & Valerie M	2,380.67	Spang Louise Dwight	4,067.11
Smith Dexter P & Edwin B	123.00	Spang Louise Dwight	603.57
Smith Eric G & Lyn A	1,286.39	Spang Mary	2,349.60
Smith Eric G & Lyn A	1,238.84	Spang Michael W & Mary	1,654.74
Smith Freeland Ď & Joanne	1,510.82	Spang Philip J III	83.05
Smith Freeland David & Joanne	808.98	Spang Philip J Jr	57.06
Smith Freeland K & Drake Amy	1,516.53	Spang Priscilla	7.04
Smith Howard Heirs	484.38	Spang Priscilla	2,957.61
Smith Jeanette Ellard & Mark	3,859.16	Spang Priscilla	866.68
Smith Jennifer A & Walter T	650.48	Spang Priscilla A	3,210.58
Smith John G & Nancy S	1,638.26	Spang Timothy C	1,763.79
Smith John Gilpatrick & Benjamin Ethan	773.48	Spc Construction Inc	2,213.93
Smith Mark & Keady Elizabeth	2,203.15	Speers Elliott C & Anne W Trustees	4,874.83
Smith Peter M & Nancy A	4,810.79	Speers Norman E & Clark John	2,314.10
Smith Philip & Shelagh K Trustees	4,852.64	Spencer Mary A	3,183.95
Smith Ralph G & Mary A	701.84	Spencer Nancy C	8,468.34
Smith Richard L & Patricia T Trustees	7,194.00	Spencer Nancy C & Richard H Jr	3,603.02
Smith Robert N & Mary Lou	3,243.54	Spencer Nancy C & Richard H Jr	173.08
,	,	•	-

Spenlinhauer Stephen P & Alicia F	23,075.70	Stohlman Martha L & Suzanne K	5,236.21
Spita John E	2,513.18	Stone Home Estate Jewelers	21.87
Spottiswoode John	1,912.78	Stone Roberta S & Willie	1,543.16
Spottiswoode John P	2,069.38	Stonehouse LLC	22,693.40
Spottiswoode John P	1,042.93	Storey R Louise & Russell G	2,744.59
Spottiswoode John P	1,905.80	Stornelli Mark F & Susan J	3,948.55
Spottiswoode John P	2,120.73	Strachan Family Limited Partnership	2,855.54
Spottiswoode John P	925.64	Strachan Family Limited Partnership	208.59
Sprague Stephen O & Margaret M	2,416.81	Strachan Family Limited Partnership	4,048.09
Spurr J Sherman & Mary J	2,891.67	Strack Robert	2,229.78
Squires Dale	5,418.80	Strater Harriet Harding	1,934.97
St Ann's Episcopal Church	32,671.29	Straub Charles W Jr & Carol J	1,621.14
St Laurent Ray B & Rhonda J Trustees	9,939.85	Strauss Jill A & Glynn F Valerie	2,463.09
St Laurent Rhonda J & Ray B	1,132.32	Strickland Heloise L & Peter N	1,503.85
	32.33		1,482.29
Stackpole A Wendell & Edna	65.94	Strong Federic B	921.84
Stackpole A Wendell & Edna	102.71	Strycker David L & Elizabeth	
Stackpole A Wendell & Edna		Strykowski Frances E Trustee	3,308.21
Stackpole A Wendell & Edna	29.16	Stuart Gregory Allen & Billie-Jo	1,380.85
Stackpole A Wendell & Edna	9,576.57	Stuart Robert L Jr & Christine G	1,090.48
Stafford Frederick T & Charlene J	3,868.67	Studley Michael J	2,870.12
Standish John L & Carol C	717.05	Subilia Maurice H Jr & Linda	4,959.15
Standish John L & Carol C	558.55	Sudalter Family Company LLC	4,127.34
Stanhope Gary L	1,424.60	Sudalter Family Company LLC	1,007.43
Stanhope Wesley E & Melinda S	1,520.33	Sullivan Albert C	838.78
Stanton James H & Patricia M	2,390.18	Sullivan Ann F	1,776.47
Staples Patricia T	1,494.34	Sullivan Brian J & Anne K	1,818.95
Staples Scott A	1,079.70	Sullivan Charles W & Judith	4,663.70
Staples Scott A & Wendy J	2,545.51	Sullivan Jane E	1,172.27
Stapleton Dorothy W	15,597.67	Sullivan Jeanne C	1,931.16
Starr Clare I	5,312.29	Sullivan Joanne M	2,042.11
Stavros Dino G & Marilyn	2,247.53	Sullivan Marguerite C	739.24
Stead John & Elaine	1,997.10	Sullivan Michael P & Christine E	4,020.19
Stedman Richard S & Susan J	4,720.76	Sullivan Robert & Leslie	3,606.19
Steele Carol J	816.59	Sullivan Robert F & Marguerite C	2,035.14
Steele James E & Agnes G	1,804.36	Surhoff Karen E & Kennedy Charles R	1,536.82
Steele James E & Agnes G Trustees	1,084.77	Surrett Howard L Jr Trustee	2,489.72
Steele James E Ii & Lynne M	1,954.62	Surrett Janet M Trustee	5,749.75
Steele James Ii & Lynne	164.21	Sutter David Lord & Joan Cope	5,319.26
Steele William G Jr	4,905.26	·	2,444.07
		Sutton Mark S	
Steiger Richard T & Mary H Steltzer Gordon L & Johanne C	3,788.15	Svanoe Willard H & Joan Darling	7,726.56 1,288.92
	2,969.66	Swanson Fred C & Noreen T	,
Steltzer Gordon L & Johanne C	1,637.62	Swanson Richard C	1,635.72
Steltzer Johanne C & Gordon L	2,605.11	Swanton Christine E & Bruce D	5,350.96
Steltzer Marjorie J	2,546.78	Swarovski North America Ltd	46.79
Stephens Benjamin F III & Anita G	2,399.06	Sweetland David R & Joyanne S Rev Trust	2,128.97
Sterling Kevin F & Nancy J	1,289.56	Swennes Jon R & Patricia	3,728.55
Stern Ernest Trustee	3,483.20	Swift Aubrey Earl & Terralynn Walters Trustees	12,308.48
Stevens Marguerite C	2,359.11	Swords Candace E	7,387.37
Stevens Terri G	2,199.35	Szostowski David J & Shelia L	4,074.08
Stevens Terri G	74.18	Tacy Betty Ann	2,560.73
Stewart Craig P	1,172.90	Tahan Bonnie A	893.94
Stewart Helen F & Edward J III	13,398.32	Tahan Michael A & Bonnie A	4,307.40
Stewart Jennifer B Trustee	2,725.57	Talmage Archibald A III	3,053.34
Stievater David N & Katherine V	2,718.59	Talmage Peter G	597.23
Stimpson Anna Mari & Robert L	1,655.37	Tang Gregory	3,894.03
Stimpson Daniel L & Virginia W	3,036.23	Tanner Peter H & Joanne D Trustees	12,324.33
Stinson Dorothy B Life Estate	1,332.67	Tapply Ethel M	1,366.27
Stirling Bette J	2,516.98	Tarbox Wallace B	1,108.23
Stockman James & Cornelia	1,748.57	Taylor Collette J	3,772.93
Stockmayer Ellen Fisher	4,500.77	Taylor Collette J	181.96
Stockwell Richard S & Elizabeth L	5,352.23	Taylor Dean M & Suzan M	1,350.42
Stockwell Richard S & Elizabeth L	1,200.16	Taylor John C & Gina S	1,650.94
Oto Month of the Control of the Cont	1,200.10	layio. John o a oma o	1,500.0-1

Taylor Jonathan J & San Juanita	1,496.24	Tracy Laurence W Jr	1,628.11
Tcf Equipment Finance Inc	10.14	Traverso Anthony P & Mary	137.58
Tedesco John A	1,092.38	Treetops LLC	4,813.33
Teele Woodman F & Barbara	2,364.82	Tremblay Andre	4,729.01
Tello John L & Jane R	1,498.14	Trenchard Webster T & Michele A	2,380.04
Temerlin 1998 Family Trust	11,963.58	Tricco 1998 Family Trust	2,691.33
Temerlin Liener & Karla S	55.79	Trimper Daniel IV & Janet H Trustees	2,707.81
Temkin Leonid I	1,834.80	Troegner Clara M	1,867.13
Tenney David B & Catherine S	2,138.48	Troiano Jeffrey S & Abby J Troost Daan & Morven N	3,952.99
Terry Mark H & Frances K	1,544.42		3,452.13
Teufel Severin & Miriam Ann	2,827.64	Tropeano Crystal D	2,076.35
Thayer Dennis R & Diane H	2,355.94	Trudo Alyse H	978.26
Thayer Jennifer E	7,355.03	Trudo Alyse H	596.59
Thelin Vincent J & Susan E	2,835.25	Trudo Donna	2,207.59
Themens Pierre-Andre & Perusse Johanne	7,785.52	Trudo Frederick G	2,728.10
Theodosiou Nicoleta	7,910.42	Trudo Frederick G & Donna M Trustees	5,952.63
Thibodeau Marguerite E	2,120.10	Trudo Jonathan T	1,969.84
Thibodeau Robert	65.30	Trudo Jonathan T & Karen L	2,192.37
Thompson Andrew & Verbena	31.07	True Philip G & Robin A	3,349.42
Thompson Benjamin S	1,622.41	Truesdale Claudia D & Keith L Trustees	1,239.47
Thompson Benjamin S & Macdougall Rebecca	6,937.23	Truhan Andrew P	3,705.73
Thompson David M & Lisa C	1,889.32	Truman Thomas D & Jeanne L	1,365.00
Thompson David W & Marilyn A	2,030.70	Tryon Nora H & Richard D	1,926.09
Thompson Donna	10,504.11	Tsfp A Maine General Partnership	1,649.67
Thompson Eleanor A	851.46	Tsfp A Maine General Partnership	6,582.82
Thompson Glynnis	2,001.54	Tsfp A Maine General Partnership	990.31
Thompson John W & Teri L	5,057.42	Tuller Deborah J	2,826.37
Thompson Kathryn H	1,831.63	Tuller Deborah J	580.74
Thompson Pamela	1,663.62	Tuller Robert E Revocable Trust	14,623.21
Thompson Paul D & Anne Marie	1,123.45	Turbats Creek Preserve Limited	1,093.02
Thompson Randy L Trustee	917.40	Turner Mark R & Julie M	3,125.62
Thompson Sherman & Glynnis	2,279.86	Tuthill Gregory W & Tracey W	2,055.43
Thompson Suzanne E	1,526.04	Twitchell Wendy E	1,262.29
Thomson James L li	77.35	Tyler Joan A	15,789.14
Thorne Thomas & Mary	2,459.92	Tynik Joseph J & Sandra L	1,709.90
Thornton Thomas T & Cameron M	18,680.18	Tynik Sandie	13.69
Three Dyke Road Limited Partnership	2,754.10	Tyrrell Christopher P	2,601.94
Throne Stoe Corporation	2,473.87	Umanzio Roy D	4,136.22
Throne Stoe Corporation	11.16	Umanzio Roy D & Zander Christine	2,161.31
Tidemark Corporation	13,017.92	Urell Michael E	1,145.64
Tierney Kimberly Knickle	3,228.96	Urell Michael E	472.96
Tillotson Debra J	3,834.43	Uriarte Marcia C	4,101.98
Tilney Philip V R	5,885.42	Us Hotel Group	87.81
Tilney Philip V R	2,321.07	Usa Mobility Wireless Inc	42.54
Tilney Philip V R	3,186.48	Usenik Frances A	4,146.36
Timber Island Trust	10,651.83	Valeska Family Trust	9,982.96
Timber Isle Trust	2,505.57	Valls Nicholas	3,075.53
Time Warner Cable	1,562.81	Van Benthuysen William S & Maureen	2,150.53
Timperio Nicholas & Robin M	5,563.98	Van Veen Frederick T & Julia	5,612.80
Tinsman Marilyn W Trustee	5,204.51	Van Veen Frederick T & Julia F	341.73
Tito Dhimitra V Trust	11,566.06	Vandervoorn Cornelius J	10,042.56
Tito Gary A	582.01	Vansons Incorporated	3,526.94
Tito Cary A	2,623.49		
		Varsum Sandra A Truston	4,506.47
TJP LLC	3,876.28	Varnum Sandra A Trustee	4,552.75
Todhunter Stephen J & Julia L Trustees	3,678.47	Varzakis James G & Roy Renella M	1,571.05
Tompkins Donald F & Barbara B	2,187.93	Vasenka James P & Gwendolyn D	1,964.77
Tonello Edward	131.24	Vastardis John L & Pauline L	6,279.77
Tonneson H Richard & Evelyn	4,175.52	VCI Inc	163.76
Toth Christopher A	2,249.43	VCI Inc	10,399.50
Towne Helen M Estate	358.21	Vennell Lawrence M & Barbara	1,344.71
Towne Helen M Estate	453.31	Verroust Dorinda Trustee	3,298.07
Townsend Marjolaine M Trustee	11,719.49	Vesta Trust	1,442.98
•	•		•

Vetrano Jonn & Patricia	2,198.08	Waskiewicz Robert J	2,295.71
Vicenzi George A Trustee	4,975.00	Wassell George W & Elizabeth S	1,926.09
Vicenzi George A Trustee	935.78	Wasserman Peter Trustee	11,159.03
Viden Eric A & Maloney Maureen A	2,031.97	Waterman Charles J & Janet M	2,193.01
Viehmann Anthony G & Nancy H	7,194.00	Watnick David M & Adeline	1,694.68
Viehmann Daniel C & Melissa J	1,338.37	Watson Charles W & Marion	1,600.22
Viehmann Daniel C & Melissa J	572.50	Watson Robert C III & Anne S	2,380.67
Vigue Living Trust	4,637.08	Watson Thomas C	2,411.74
Vinagro John V & Edna M	4,022.73	Waugh Harvey J & Margaret C	4,032.87
Violette Theresa C	595.33	Weadock Florence T & Daniel P	10,855.98
Visser Jordi C & Andrea C	8,210.93	Webb James S & Paula	7,992.84
Vitali Louis & Bonny G	2,511.91	Webster Dean K & Eliza	8,214.10
Vitali Louis & Bonny G	10,494.60	Webster Patricia Jeanne Trustee	178.15
Vorce Kathleen & George & Daniel Trustees	4,803.18	Webster Patricia Jeanne Trustee	5,997.01
W 131 Kings Highway LLC	5,118.28	Webster Philip E & Erna I	1,066.39
W Cushing & Co	32.33	Weed Candee I	1,572.32
Waba Joseph	4.88	Weed Candee I & Keady Michael Gray	6,358.39
Wabasha Leasing LLC	4.18	Weed Gary & Katherine B	2,168.91
Wade William A & Rosalind E	1,974.91	Weidner Cynthia L	4,274.43
Wagner Karen L Et Al	656.19	Weidul Ernest G & Ernestine	6,995.56
Wagor David & Margaret	1,574.86	Weintraub Herbert D & Maxine B	3,687.34
Wahtera Frederick Ğ & Carolyn L	2,766.78	Weintraub Jerome Charles & Flo	8,659.81
Wahwa Family Limited Partnership	7,575.03	Weis Jeremy A & Perkins Craig L	3,485.10
Wahwa Family Limited Partnership	7,492.61	Wellesley Group LLC	8,675.66
Wahwa Family Limited Partnership	847.66	Wellesley Group LLC	1,711.80
Wainman Paul R & Helen J	6,417.98	Wellesley Group LLC	28,553.46
Waitt Albert R III & Kimberly Cantara	1,988.86	Welton Gayle A & Dennis P	1,669.96
Wakeland Paul Richard	1,436.64	Wendle Janet L	2,044.65
Walba Amy B	4,133.68	Wendle Janet L	727.83
Walczyk Sandra L	3,716.51	Wentworth John B & Taylor Amanda L	2,380.04
Walker G H IV	8,818.94	Wentworth Marshall & Sarah H	2,417.44
Walker George H III	9,754.09	Wentworth-Bennett Terri L & Michael A	1,979.35
Walker John C & Kathleen	3,440.72	We're Here LLC	2,328.05
Walker John W Jr & Karen L	1,481.02	West Angela M & Perfect David W	847.02
Walker Michael J & Leslie A	3,226.43	West Christopher Sj & Jennifer M	3,736.80
Walker Scott D & Claudia B Trustees	1,922.92	West Sheila A	866.68
Walker's Point Family Limited Partnership	19,749.73	West Susan E & Richard	2,790.87
Walker's Point Family Limited Partnership	52,939.63	Wester Denise D Rev Trust	2,555.02
Wall Robert C & Linda L	1,890.59	Weston D Michael & Janet R	7,860.33
Wallace John M	195.91	Weyl Thomas J III & Pamela C	3,787.52
Wallis Robert P	3,862.96	Whalen John F & Christin H	2,815.59
Walsh Edward M	3,041.93	Whalon Rosalind W	5,968.48
Walsh Edward M	905.35	Whetsell M Heyward Jr & Sherrill A	2,970.29
Walsh Mary Joan & Bradley John E	6,857.98	White Blaine C	1,224.25
Walsh Nancy G	1,534.91	White Edgar D & Helen J	1,298.43
Walsh Robert L & Virlinda G Trustees	3,017.21	White Frederick J	3,897.83
Walsh Thomas A & Kathleen	11,074.71	White Grace H Trustee	16,920.83
Walsh William R & Carol E	1,993.93	White James E Trustee	1,326.33
Walters Alan S	16,260.83	White Jeanette Trustee	5,224.79
Walton Mark A & Hageman Mary S	3,764.06	White Priscilla K	8,785.34
Ward Duane E	1,306.04	Whitehead Audrey G	3,824.29
Ward Joseph L & Leigh Anne	2,304.59	Whitehouse Arnold A & Eleanor	2,577.21
Ward Linda E & Price Steven R	2,123.90	Whitehouse Marguerite Trust	8,571.05
Warga James L Trustee	1,730.82	Whitney Susan Emmons	2,542.97
Warlick Mary Cahill Trustee	5,148.71	Whittemore Charles R & Kristine S	6,027.44
Warner Edna M Qual Personal Residence Trust	12,009.86	Whitty Lucie O	1,328.86
Warner Jennie & Dow Lewis A	679.65	Whitworth Paul R Jr & Luddy Joyce W	7,253.59
Warren Neil Clark	28,339.17	Wielinski Susan	655.56
Warren Neil Clark & Marylyn M	1,370.07	Wielinski Thomas & Susan	1,017.57
Warren Neil Clark & Marylyn M	1,429.04	Wiewel David W & Vikki A	4,955.98
Warren Neil Clark Trustee	4,070.91	Wiewel Michael & Susan	2,754.73
Washburn Ralph F	4,000.54	Wilcox Irving S & Judith A Trustees	2,606.37

Wilcox Ted & Davis Ivory	84.32	Woodman Mary F & Robert B	3,342.45
Wild Horse Tavern (A Limited Liability Company)	4,943.93	Woodman William K	2,071.91
Wildes Allen E	1,356.76	Woolfolk Claire	1,394.17
Wildes Allen E & Clenda B	1,711.17	Worthley Harold Field & Barbara Louise	2,633.00
Wildes Bros James	353.77	Worthley Kelvin A	1,462.64
Wildes Charles L	798.84	Worthley Kelvin A	56.43
Wildes Charles L Sr Et Al	13.95	Worthley Kelvin A & Diana M	3,447.69
Wildes Charles L Sr Et Al	11.41	Worthley Kelvin A & Diana M	3,784.35
	16.48		66.57
Wildes Charles L Sr Et Al		Worthley Relation A & Diana M & Robert A & Eileen	
Wildes Gregory Gordon	1,850.65	Worthley Robert A & Eileen	4,044.92
Wildes Helen W	1,215.38	Worthley Robert A & Eileen M	3,354.49
Wildes Howard G & S Patricia	1,945.75	Wostbrock Henry J & Barbara T Et Al	3,797.66
Wildes Peter H	983.33	Wostbrock Steven F & Heidi S	2,464.99
Wildes Roslyn R & Theodore W Jr	1,420.79	Wotherspoon Gillian G	82.42
Wildes Suzanne Ives	770.31	Wotherspoon Gillian G	1,719.41
Wildes Thomas E Trustee	2,600.03	Wozny Mark	1,264.20
Wildes William F & Janet	1,283.85	Wright Alice	4,127.34
Wildes William T & Nancy M	5,581.74	Wright David H Jr & Annalee P	4,900.82
Wildes Winefred W Estate	60.23	Wright Family Property LP	6,686.16
Wildwood Road 15 K-Port Me Inc	3,696.22	Wright Janet K	8,569.14
Wiley Carolyn B & Bruce E Trustees	1,567.25	Wright Patricia L	1,193.19
Wilkinson Mary Ann	1,297.80	Wright Ruth B & Harold S Trustees	3,273.34
Willard Frank H	2,418.08	Wrigley D Alan Jr	1,682.64
Willey Thomas A & Violet	706.91	Wyman Arthur H & Rose Mary	2,785.16
Williams Holly H	1,113.30	Wyman Eric W & Diane L	585.82
Williams James	592.79	Wyman Priscilla C	331.58
Williams Leila I & Engesser Stewart A	1,746.67	Wyman Priscilla C	5,258.40
Williams Scotsman Inc	13.00	Wyman Regina R	464.72
Williams Shelly L	1,232.50	Wyman Ross G & Priscilla	2,360.38
Williamson Robert S	8,795.48	Wynn-Nolet Lynda R	2,471.33
Williamson-Small Properties LLC	2,750.93	Wysocki Benjamin S & Kim S	3,108.50
Willis Evelyn S	48.18	Xerox Corporation	8.05
Willis Evelyn S	59.60	Yag Jeannette R & Michael C	7,625.12
Wills Prudence	1,324.43	Yankowski George & Janice	12.30
Wills Richard T Jr & Rose A	1,314.28	Yankowy Wendy S	1,668.69
Wilson Angus L & Doris S	58.33	Yates Sarah C S	1,358.03
Wilson Arline E	2,788.97	Yeager Richard A & Margarite Trustees	7,414.00
Wilson Doris Smith		York Ruth F	
	3,320.89		2,059.87
Wilson Frank Alexander	2,349.60	Yorke Max LLC	1,154.51
Wilson Kinder H L	2,005.34	Young Barbara P	9,109.95
Wilson Neville & Reta	1,701.66	Young David K Jr & Zeno Deborah Young	4,732.81
Wilson Neville & Reta	3,294.26	Young Herbert L & Powers James M Trustees	3,462.91
Wilson Suzanne M Trustee	5,385.20	Young Howard G & Rachel L	542.70
Winstanley Adam D	9,601.30	Young Phillip O & Margaret	2,270.35
Winstanley Barbara A	10,275.87	Young Ralph E	1,669.32
Wirtes Rebecca & Daniel E Jr	1,937.50	Young Sara	1,561.54
Wishbone Enterprises LLC	5,458.11	Zacks Gordon B Trustee	15,350.41
Wishbone Enterprises LLC	46.66	Zagaja Ronald E & Sally S	1,469.61
Witek James & Petegrow Mark Dale	872.38	Zagoren Beth G	10,338.00
Withington Judith A	3,624.58	Zamor Lee J	241.55
Witzer Joan Life Estate	2,597.50	Zarrella John A & Wendy B	3,318.36
Wolf Janet L & J R	1,859.52	Zbink David M	2,703.38
Wolff Hansdieter & Ruth	1,656.01	Zea Alison A	2,703.30
Wolff Brend D & Amy K	1,676.30	Zecco Robert P & Paula M	1,210.94
Wolff Susanne & Jenni John J	1,862.69	Zecco Robert P & Paula M	2,387.64
Wong Samuel S & Constance B	2,137.85	Zeddis Anne D	1,371.98
Wood Barbara M Life Estate	2,754.10	Zeiner Charles	1,243.27
Wood Barbara M Life Estate	123.63	Zeiner Charles F	1,511.46
Wood Barbara M Life Estate	812.15	Zeitner John N & Theresa M Et Al	1,965.40
Wood Debra Jean	5,621.04	Zeller Sandra W G	2,463.72
Woodard Hubert C H & Edith C Trustees	2,026.90	Zerangue Michael & Prescott Stacy	4,360.65
Woodman Kristen Preble & Richard W	2,742.68	Zetwick Christopher & Deborah	2,099.81
	•	•	•

Zilaro Susan M	7,265.01	Molinari Deborah E	2,033.46
Zimmerman Andrew & Maura	10,445.15	Moshimer Paul D	918.57
Zimmerman Edith M	14,572.49	Neathery Elizabeth	946.43
Zimmermann John D	1,912.78	Neathery Elizabeth M	1,859.29
Zimmermann John D Trustee	1,268.00	Noble Thomas A & Sandra E	1,253.23
	,		
Ziskis Leslie L & Susanne D	4,097.54	Nype Russell L	2,998.04
		O'Shea Kelly O	2,022.66
		OWR LLC	11,670.43
2010 UNPAID REAL ESTATE TAXES		OWR LLC	891.17
Ambrosino Lawrence A & Linda M	6,737.33	OWR LLC	907.10
Ashley Anna L	10,590.56	Paradis Kevin M	1,721.42
AT & T Wireless Services	1229.03	Pavlic John C & Jessika G	745.07
Barrett John F Trustee	78.54	Pendergast Craig & Cheryl	6,616.46
			193.70
Baxter Leslie W	1,826.60	Pendergast Craig A & Cheryl L	
Bradbury Bros Inc	1,604.87	Peterson Laurie E	108.14
Brown Robert P	1,386.96	Plaisted Scott L	1,830.36
Campbell Robert S & Kathleen F	5,334.98	Prendergast Michael D Jr & Kathryn L	1,203.63
Carney Donald A	4,039.61	Raymond Bryan	1,546.55
Carvell Linda & Dana	6,821.81	Reece Katherine Lee	2,610.99
Clark Jeffery J Trustee	2,950.07	Schoonmaker Robb E & Munette William H J	4,186.17
Conroy James B & Joanne P	897.31	Seavey Ann	1,606.51
	905.81	Sleeman Joseph	1,050.38
Coyle Lawrence T & Rose M			
Cruickshank Robert T	802.48	Smart Delma M	702.65
Curtis Kymara M	4,598.38	Spc Construction Inc	1,184.52
Daniel Wiltshire Trust	1,956.78	Spencer Mary A	3,379.09
Davis Stephen	671.78	Stanhope Wesley E & Melinda S	1,274.67
Demarre James P & Cheryl B	3,695.96	Thompson David W & Marilyn A	2,171.37
Everest Susan	1,062.50	Tito Lisa	2,802.43
Francoeur Raymond J	649.23	Towne Helen M Estate	422.36
Gallinari Paul A	252.24	Towne Helen M Estate	521.64
Gallinari Paul A	236.80		2,328.07
		Weed Gary & Katherine B	
Gates James A	908.62	West Angela M & Perfect David W	753.03
Goodwin Karen A	1,836.70	West Christopher Sj & Jennifer M	1,373.68
Gorny John & Roberta C	10,979.11	Wildes Allen E	1,467.20
Gorny John & Roberta C	3,809.62	Wildes Allen E & Clenda B	1,837.19
Gott Jake E & Sara B	66.90	Wildes Winefred W Estate	110.57
Gunther Lisa C	1,702.39		
Guyer Carroll & Gail	90.00		
Hargreaves Kip	1,090.55	2010 UNPAID PERSONAL PROPERTY TAXES	
Harrington Everett C & Dorothy L	727.40	Bradbury Brothers Market	46.63
	770.76		
Harrington Ward		Cape Porpoise Motel	41.34
Hayes Sharon K & Paul J Trustees	10,983.01	Costello Nicholas C	64.60
Hill Shane R & Crystal	230.24	Csa Enterprise LLC	10.90
Hultgren Gary W & Joan M	2,407.30	Curtis Kymara M	11.10
J A Gates Company LLC	2,236.07	Kudas Hotel Company LLC	72.72
Jdmsk Inc	2,945.84	Lucas On 9	29.76
Johnson Todd L Sr	631.64	Mountain Tops Inc	22.95
Kew Rauni S	3,849.22	Quilted Goose	13.63
King Fredrick P Jr	1,433.51	Spang Kathleen	175.11
			10.93
King Marion Crichton	5,609.19	Stone Home Estate Jewelers	10.93
Knapp Mark F & Sally Cargill	1,213.12		
Kudas Jacek & Sharry	6,386.92		
Kudas Marek	3,309.06	2009 UNPAID REAL ESTATE TAXES	
Kuun Thomas T Jr & Rosemary	2,440.59	Carvell Linda & Dana	2,748.73
Lint Eric B	1,253.83	Chisholm Mary A Devisee	684.76
Low Richard S Jr & Darlene	1,386.10	Davis Stephen	736.44
Markowitz David	4,713.16	Demarre James P & Cheryl B	1,996.14
Marsters Patricia W	278.82	Francoeur Raymond J	691.87
Matthews Elizabeth	1,072.03	Gates James A & Joanne	691.22
McCann James E & Helen I	574.07	Goodwin Karen A	2,599.18
Mcpheeters Peter	1,526.25	Hargreaves Kip	1,222.55
Menter Shelly L	92.64	Harrington Ward	815.58

J A Gates Company LLC Low Richard S Jr & Darlene McCann James E & Helen I McPheeters Peter Neathery Elizabeth O'Shea Kelly O OWR LLC OWR LLC Paradis Kevin M Plaisted Scott L Seavey Ann Smart Delma M Spencer Mary A Tito Gary A & Lisa Towne Helen M Estate Towne Helen M Estate Towne Helen M Estate Wildes Allen E Wildes Allen E & Clenda B	1,419.58 1,741.62 574.94 2,424.11 949.62 1,272.78 642.77 321.38 1,415.55 3,248.41 1,037.15 950.27 3,112.10 2,937.34 130.81 209.95 177.65 1,539.09 1,820.75	2009 UNPAID PERSONAL PROPERTY TAXES Cape Porpoise Motel Costello Nicholas C Curtis Kymara M Davis Bev & Litchfield Rick Mountain Tops Inc Ocean Woods Resort	48.93 164.57 28.26 34.56 59.11 318.80
Wildes Winefred W Estate	62.98		

This List Contains Unpaid Balances As Of June 30, 2010. Unpaid Tax Amounts Listed Above Do Not Include Interest.

ABATEMENTS AND REFUNDS GRANTED IN 2010

Property Owner	Reason Abated	Amount
James and Lynn Longworth	Land	\$1,277.51
Babak and Anne Ghayour	Building	\$171.81
Sally Gilpatric	Land	\$3,300.60
Robert McCrillis	Land	\$361.38
Joan and Richard Natoli	Building	\$447.60
Robert McCrillis	Land	\$860.97
Grazyna Hannaford	Building	\$216.83
Robert and Diane Balsis Trustees	Land	\$204.78
Mark Smith	Land	\$315.10
Lora McGrath	Land	\$1,416.36
Michele Hutchings	Land	\$317.00
Sara Child-Stevens	Land	\$2,309.03
Tristham and Kathleen Blake	Land	\$2,313.47
HighPoint Homeowners Assoc.	Land	\$142.65
St Anns Church	Land & Building	\$9,350.23
Langsford Properties	Land	\$5,425.98
Peter and Kristyn Martin	Building	\$5,285.66
Michael and Anita Carroll	Building	\$2,760.44
Marjolaine Townsend	Building	\$504.03
Roger & Jeanne Miller	Land	\$453.31
Mendros and Joan Aliapoulios	Land	\$163.57
Allegra Herman	Building	\$1,373.24
Cecila DiBella	Land	\$621.95
Cynthia Hopkins	Land	\$635.90
Suzanne Whittemore Barclay	Building	\$1,630.10
HighPoint Homeowners Assoc.	Land	\$148.99
HighPoint Homeowners Assoc.	Land	\$56.43
HighPoint Homeowners Assoc.	Land	\$128.70
Royal Smith	Building	\$117.92
Robert and Jill Nesher	Land & Building	\$1,648.40
Nathan Shmalo	Building	\$1,838.10
Laverne Preble	Land	\$2,184.76
Susan Clark	Land	\$1,262.93
Linda Rice	Building	\$64.67
Anne Clough	Land	\$65.94
Lea LeVines	Building	\$1,032.55
Melissa Faller	Building	\$6.12
Arline Stirk Dupras Family Trst	Land	\$576.94
Carolyn Brown	Building	\$169.28
Peter Garsoe	Land	\$1,174.80
MB Holdings LLC	Land	\$2,140.38
Peter and Catherine Fellenz	Land	\$60.23
Victor, Kenneth, and Jennie Hutchins	Land	\$216.83
Thomas Jordan and Carl Gatto	Building	\$713.25

ABATEMENTS AND REFUNDS GRANTED IN 2010 (CONTINUED)

Property Owner	Reason Abated	Amount
Kathleen DeMarre	Building	\$62.13
Collin Moller	Building	\$1,082.24
Andrew Leinoff	Building	\$425.41
Robert Brown Jr.	Land	\$354.41
Carriage House Investments LTD	Building	\$15.22
Gordon and Joan Elicker	Building	\$2,070.01
The Ledges at Ocean Avenue LLC	Land	\$2,459.29
Fishing Pole LLC	Land	\$341.73
The Ledges at Ocean Avenue LLC	Land	\$234.58
JJW Hauer LLC	Land & Building	\$3,797.66
Joanne Cipriano	Land	\$6,026.80
Clifton and Anne Smith	Land	\$2,325.51
Jeremy Weis and Craig Perkins	Land	\$601.67
Cathiann Maiuccoro	Building	\$7,426.04
Ruth Barrett	Building	\$621.95
CSA Enterprises	Personal Property	\$58.26
Jas Conwell Et. Al	Land	\$556.02
Margaret Verpaelst	Land	\$604.20
Kay Meyerhoff	Land	\$554.12
Burleigh Hutchins Jr.	Land	\$263.11
John and Doretta Bruno	Building	\$433.66
Robert Preble & Luverne Clough Trustee	Land	\$2,184.76
James and Nancy Faulkner	Land	\$1,007.23
Thomas Jordan and Carl Gatto	Building	\$2,643.78
David and Gail Gilman	Building	\$209.22
William and Irene Price	Land	\$1,172.27
Amy and William Gaynor	Building	\$27.90

Total \$93,025.90

SUPPLEMENTAL BILL-2010

Property Owner	Reason Billed	Amount
Justin and Jill Matthews	Building	\$2,700.84
	Total	\$2,700.84

HOW TO IDENTIFY YOUR PLASTICS FOR RECYCLING

With the large variety of plastics available, the average consumer often has difficulty distinguishing between the types of plastic discards. To facilitate recycling, these items are coded by the manufacturers. A coding numeral can be found on the bottom of a plastic container. For easy identification of your plastic items, please refer to the following numbering system:

Plastic Recycling Reference Chart

The following items will be picked up curbside:

Coding Number	Item	Description
1	Polyethylene Terephthalate (PET)	Soda bottles, generally referred to as custom PET (peanut butter type jars, dishwashing liquids, liquor bottles).
2	HighDensity Polyethylne (HOPE)	Clear (white) containers or colored containers. The clear bottles (milk and water jugs) are also known as natural HDPE. Colored bottles will primarily consist of liquid detergent bottles, motor oil bottles, cosmetic bottles.
3	Vinyl or Polyvinyl Chloride (PVC)	Crystal clear cooking oil bottles, shampoo bottles, etc.
4	Low Density Polyethylene (LDPE	Most LDPE will be in the form of plastic bags. Additionally, plastic lids and some squeeze bottles are made from LDPE.
5	Polypropylene (PP)	These bottles include syrup containers, ketchup bottles, yogurt containers, margarine tubs, and most bottle caps.
6	Polystyrene (PS)	Numerous molded products are made from PS. They include coffee cups, meat trays, plastic utensils, videocassette cases
7	A catch all numbering for materials not included above.	Most often packaging in number 7 containers will consist of glues or metal-based materials.

There are also other methods which you can use to differentiate between bottles. Most mistakes are made in segregating PET from PVC bottles; however, these types of bottles can be readily distinguished by the molding scar on their bottom. PVC has a horizontal scar (often referred to as a "smile"). When a PVC bottle is bent or creased, a white mark will show at the point of the bend. PET has a circular scar (called a "bullet hole" or "nipple").

For questions regarding recycling or trash collection service, please call Oceanside Rubbish, Inc. at 646-3230, or Nicole at the Highway Department, at 967-5728.

RECYCLING REFERENCE CHART

Items picked up curbside

Items	Recycle these items	How to <u>prepare</u> items	Exclude these items
Glass	Brown & clear glass. Bottles and jars.	Rinse clean. Remove lids. Co-mingle in bin.	No broken jars or bottles. No drinking glasses. No light bulbs. No window glass. No ceramics or china No green glass.
Plastics #1-7	Plastics numbered 1 through 7.	Clean containers. Flatten to save space Co-mingle in bin.	No plastic bags, even if they are identified as #2 plastic. No motor oil or hazardous waste containers.
Metal and Tin Cans	Tin cans Aluminum cans Empty paint cans Aerosol cans Aluminum foil and plates	Empty and clean containers. Do not put in sharp lids (unless crushed in can). Co-mingle in bin.	No food waste left in cans.
Paper	Mixed paper Junk mail Pressed board (cereal boxes etc.) Office paper	No need to bundle.	Do not use plastic bags to bundle paper together.
Newspaper and Magazines	Newspapers Catalogues Magazines Telephone books	No need to bundle together.	Do not use plastic bags to bundle paper.
Corrugated Cardboard	Corrugated boxes	Flatten and cut up to size no larger than 4 ft by 4 ft.	If wet outside, wait until next recycling day.
Returnable Bottles and Cans	Any deposit	Rinse clean. Remove lids. Co-mingle in bin.	Bottles can have any deposit label. Check wine bottles.

For questions regarding recycling collection service, please call Oceanside Rubbish, Inc. at 646-3230.

TOWN OF KENNEBUNKPORT 2011-2012 RECYCLING CALENDAR

Recycling Days (circled)

TANKS ANGLES		
JUNE	<u>JULY</u>	AUGUST
Su Mo Tu We Th Fr Sa 1 2 3 4 5 6 7 8 9 10 (1) 12 13 14 15 16 (17) (18) 19 20 21 22 23 24 (25) 26 27 28 29 30	Su Mo Tu We Th Fr Sa 1 2 3 4 5 6 7 8 9 10 11 12 13 14 15 16 17 18 19 20 21 22 23 24 25 26 27 28 29 30 31	Su Mo Tu We Th Fr Sa 1 2 3 4 5 6 7 8 9 10 11 12 13 14 15 16 17 18 19 20 21 22 23 24 25 26 27 28 29 30 31
SEPTEMBER	OCTOBER	NOVEMBER
Su Mo Tu We Th Fr Sa 4 5 6 7 8 9 10 11 12 13 14 15 16 17 18 19 20 21 22 23 24 25 26 27 28 29 30	Su Mo Tu We Th Fr Sa 2 3 4 5 6 7 8 9 10 11 12 13 14 15 16 17 (18) 19 20 21 22 23 24 25 26 27 28 29 30 31	Su Mo Tu We Th Fr Sa 1 2 3 4 5 6 7 8 9 10 11 12 13 14 15 16 17 18 19 20 21 22 23 24 25 26 27 28 28 30
DECEMBER	JANUARY	<u>FEBRUARY</u>
Su Mo Tu We Th Fr Sa 1 2 3 4 5 6 7 8 9 10 11 12 13 14 15 16 17 18 19 20 21 22 23 24 25 26 27 28 29 30 31	Su Mo Tu We Th Fr Sa 1 2 3 4 5 6 7 8 9 10 11 12 13 14 15 16 17 18 19 20 21 22 23 24 25 26 27 28 29 30 31	Su Mo Tu We Th Fr Sa 1 2 3 4 5 6 7 8 9 10 11 12 13 14 15 16 17 18 19 20 21 22 23 24 25 26 27 28 29
MARCH	APRIL	MAY
Su Mo Tu We Th Fr Sa 4 5 6 7 8 9 10 11 12 13 14 15 16 17 18 19 20 21 22 23 24 25 26 27 28 29 30 31	Su Mo Tu We Th Fr Sa 1 2 3 4 5 6 7 8 9 10 11 12 13 14 15 16 17 18 19 20 21 22 23 24 25 26 27 28 29 30	Su Mo Tu We Th Fr Sa 6 7 8 9 10 11 12 13 14 (15) 16 (17) (18) 19 20 21 22 23 24 25 (26) 27 28 (29) 30 (31)
JUNE	JULY	AUGUST
Su Mo Tu We Th Fr Sa (1) (2) 3	Su Mo Tu We Th Fr Sa 1 2 3 4 5 6 7 8 9 10 11 12 13 14 15 16 17 18 19 20 21 22 23 24 25 26 27 28 29 30 31	Su Mo Tu We Th Fr Sa 1 2 3 4 5 6 7 8 9 10 11 12 13 14 15 16 17 18 19 20 21 22 23 24 25 26 27 28 29 30 31

Note: Recycling is collected every Saturday in GSRB during the summer.

For questions regarding recycling collection service, please call Oceanside Rubbish, Inc. at 646-3230; or Nicole, at the Highway Department at 967-5728.

TRASH AND RECYCLING COLLECTION SCHEDULE

In Kennebunkport, trash is picked up weekly. Recycling is picked up <u>every other week</u> as indicated on the calendar on the opposite page (except at Goose Rocks Beach during the summer as indicated below.)

Trash and recycling containers may be put out <u>no earlier</u> than 4 p.m. the day prior to scheduled collection and should be removed within 24 hours of pick up.

Hours of trash and recycling collection: No earlier than 6:30 a.m. and completed no later than 6:00 p.m.

Non-collection holidays: Thanksgiving, Christmas, and New Year's. Alternate collection days will be advertised on the Town government Cable Channels 2/16 and the Town Website at http://www.kennebunkportme.gov.

GOOSE ROCKS BEACH TRASH AND RECYCLING COLLECTION SCHEDULE

Trash and recycling collection occurs on Fridays in the Goose Rocks Beach area in the spring, fall and winter.

In the summer, the collection schedule changes as follows:

GOOSE ROCKS BEACH SUMMER OF 2011 COLLECTION DAYS

Both recycling and trash collection occurs

<u>every</u> week

on Saturdays beginning

May 28, 2011, through September 10, 2011

The schedule returns to Friday pick up of trash on September 16, 2011, and every other Friday for recycling pick up beginning September 23, 2011.

SINGLE-STREAM RECYCLING

The Town of Kennebunkport uses the "single-stream" recycling process. This process means that all recycling (paper and commingled containers) can be put into one recycling bin. Oceanside then brings the combined recyclables to a facility where they are sorted on a system of conveyor belts.

Sorting the recyclables is <u>not</u> needed. Please continue to put all trash in trash bins, and all recycling in recycling bins.

If you have any questions, please contact Nicole, at the Highway Dept. at 967-5728.

TOWN OFFICERS FOR 2010

SELECTMEN, ASSESSORS & OVERSEERS OF THE POOR

D. Michael Weston, Chair Stuart E. Barwise, Vice-Chair

Allen A. Daggett Mathew J. Lanigan Sheila Matthews-Bull

TOWN MANAGER

Larry S. Mead

POLICE CHIEF Joseph J. Bruni

FIRE CHIEF Allan K. Moir

ASSISTANT FIRE CHIEF

Paul David Chisholm

DISTRICT FIRE CHIEFS

Noel Graydon, District 3 Robert Thibodeau, District 1 James E. Burrows, District 2

FOREST FIRE WARDEN (APPOINTED BY STATE)

Ricky Brown

EMERGENCY MANAGEMENT

James E. Burrows, Director Dick Stedman, Deputy Director

PUBLIC SAFETY COMMITTEE

Joseph J. Bruni, Police Chief Allan K. Moir, Fire Chief

James E. Burrows, EMA Director

Anne LaFlamme, K.E.M.S.

John Hirst, Superintendent, Highway Department

Allan K. Moir, Superintendent, Sewer

Department

Mathew J. Lanigan, Selectmen's Representative

TOWN CLERK

April Dufoe

REGISTRAR OF VOTERS

April Dufoe

TREASURER

Jennifer L. Lord

TAX ASSESSORS

Donna Moore Hays, CMA, Assessors' Agent Werner Gilliam, Assessor's Assistant

TAX & EXCISE TAX COLLECTOR

Larry S. Mead

CODE ENFORCEMENT OFFICER

Brian S. Shaw

Werner D.Gilliam, Assistant CEO/Planner

ROAD COMMISSIONER

John Hirst

SUPERINTENDENT OF HIGHWAY DEPT.

John Hirst

SUPERINTENDENT OF SEWER DEPT.

Allan K. Moir

TOWN MECHANIC

Russell Welch

RECREATION DIRECTOR

Carol G. Cook

HEALTH OFFICER

Robert Fernandez, M.D.

PUBLIC HEALTH OFFICE PHYSICIAN

Willard Stitzell, D.O.

GENERAL ASSISTANT DIRECTOR

Judith Barrett, R.N., B.S.

NURSING STAFF

Judith Barrett, R.N., B.S.

Susan Jackson, R.N.

HARBORMASTER, KENNEBUNK RIVER

James Nadeau

HARBORMASTER, CAPE PORPOISE

HARBOR

Lee F. McCurdy

PIER MANAGER, CAPE PORPOISE

Lee F. McCurdy

SHELLFISH CONSERVATION WARDEN

David Conway

STREET NAMING & NUMBERING

DELEGATE

James E. Burrows

TOWN FORESTER

Peter Sargent

DOMESTIC ANIMAL CONTROL OFFICER

David Conway

BOARD OF ASSESSMENT REVIEW

Gordon C. Ayer
Donald R. Fiske, Sr.
Dudley Tyson
Wayne Fessenden
Robert McLaughlin
Karen Schlegel
Richard G. Malconian

BUDGET BOARD

Leo Martin, Chair Grace Adams Dan Beard David Betses Douglas Dicey Dennis George David James Kathryn Leffler Chris Perry Michelle Powell Robert Sullivan

PLANNING BOARD

David R. Kling, Chair Gordon C. Ayer Kendall Burford Leo H. Famolare Peter Fellenz John Hathaway Gregory W. Reid

ZONING BOARD OF APPEALS

Mark Messer, Chair Herb A. Cohen Janet DesChenes Beth Maloney Chris Perry Thomas S. Shore, Jr. Richard Smith

ADMINISTRATIVE CODE COMMITTEE

Wayne T. Adams, Chair Christian Barner Beryl Bilderback Barbara Rencurrel Peter Sargent

CAPE PORPOISE PIER ADVISORY COMMITTEE

Chris Nunan, Chair Dave Anderson Ross Anderson Charles Howarth Edward Hutchins Cornelius C. Lamey Keith Nunan Robert J. O'Reilly Zandy Talmadge Eric Wildes

CEMETERY COMMITTEE

Ruth Fernandez, Chair Lynda C. Bryan Ann Doe Greg Pargellis Ann Sanders Rita Schlegel

CONSERVATION COMMISSION

Sarah Lachance, Chair Deborah Bauman Alice Finnegan Ruth Fiske Lynn Jourdan Nancy Kling Stacy Towne

GOVERNMENT WHARF COMMITTEE

Ray Billings, Chair Jeff Davis Ronald Francoeur Dennis H. Goulet

GROWTH PLANNING COMMITTEE

Jamie Houtz, Chair Robert Almeder, Vice-Chair John Daggett Charles Reid, Sr Daniel Saunders

KENNEBUNK RIVER COMMITTEE

Kennebunkport Members

Michael Harlow Mark S. Sutton Richard Woodman **Nonresident Member** Joel Beck

LIGHTING COMMITTEE

George Acker Robert Fairbanks Gavin Falconer Julie Gerrish Marie Henriksen James Stockman

PARSONS WAY COMMITTEE

Louise Spang, Chair Richard Griffin

RECREATION COMMITTEE

Seth C. Kenneway, Chair Douglas Dicey Sean Ferrick Dave Johnson Eileen Miller

ROAD BOOK COMMITTEE

James E. Burrows Richard Stedman James E. Steele, Sr.

SEWER ADVISORY COMMITTEE

C. Ripley Emerson, Jr., Chair Bob Convery Stephen Couture Richard Johnson Joseph Martin Mead

SHADE TREE COMMITTEE

Joanne Gamble, Chair Ron Hanby Kathryn Leffler Suzanne Stohlman Richard Griffin, Tree Warden

SHELLFISH CONSERVATION COMMITTEE

David Conway, Shellfish Warden Ross Anderson J. Steven Kingston Chris Nunan Norman Nunan, Sr. Eric Wildes Charles F. Zeiner

SIDEWALK COMMITTEE

Tony Viehmann, Chair Joseph J. Bruni, Chief of Police Ralph Clement John Hirst, Highway Dept. Superintendent Barbara Winterson

SOLID WASTE COMMITTEE

Kathryn Leffler, Chair C. Ripley Emerson, Jr.

TRUSTEE, KENNEBUNK, KENNEBUNKPORT & WELLS WATER DISTRICT

James E. Burrows

DIRECTORS OF S.A.D. #71

Maureen King Norman Archer Robert M. Domine

REPRESENTATIVE TO S.M.R.P.C.

Ken Burford

TOWN ONLINE SERVICES

Pay online with a credit card or electronic check:

Parking tickets Personal property tax Real estate tax Sewer bills.

range or portion thereof.

There is a convenience fee for all online services.

Convenience Fees

Electronic Checks	\$2.95
Real Estate and Property Tax	2.95%, minimum \$2.00
Parking Tickets and Sewer Bills:	

Payment Amount	\mathbf{Fee}	
\$0.00 to \$50.00	\$2.00	
\$50.01 to \$100.00	\$3.00	
\$100.01 to \$200.00	\$6.00	
\$200.01 to \$300.00	\$9.00	
\$300.01 to \$400.00 \$	12.00	
\$400.01 and aboveAdd \$3.00 t	to listed total for each \$100 pay	ment

Vehicle **re-registrations** can be processed with *e-checks only* through Rapid Renewal program. Convenience fees dependent upon vehicle type.

For online services, visit the Town Website at <u>www.kennebunkportme.gov</u> and select the blue **Online Bill Payment** tab.

TOWN BOARDS/COMMITTEE MEETING BROADCASTS AVAILABLE ONLINE

The Town is now offering as a public service, online availability to all town board and committee meetings that are broadcast on local cable channels 2 or 16. These meetings may be accessed via the internet at http://www.townhallstreams.com/locations/kennebunkport-maine, or visit the Town's Website at http://www.kennebunkportme.gov and click on the blue button for on-line meetings.

All meetings broadcast on cable channels 2 or 16, such as the Board of Selectmen, Planning Board, Growth Planning Committee, and RSU #21 will be streamed "live" on the internet at the above address and available for viewing at any time for one year after the initial broadcast.

The web access is hosted by Town Hall Streaming, a Maine company based in York.

This service will allow residents to view meetings at individual's convenience. It will benefit households that do not have cable service and also property owners who do not live year-round in Kennebunkport.

In addition to board and committee meetings, the Kennebunkport Town Hall Streams' site will make available other local broadcasts of interest.

BEHIND THE SCENES

The Town's meeting broadcasts have come a long way from when we first started televising in 2002. Since then, we've added the "lower thirds" (the text identifying the speaker "talent"), video streaming (access to these broadcasts via the internet) and remote capability. We plan to do more remote work this year at special events such as the Town Meeting at Consolidated School.

Currently, we are replacing old cameras with new ones to improve the video quality, and a third camera will become more mobile, thus giving us better shots on the displays and guest lecturers. We are also improving the lighting by adding "back lights" so you will be able to see the "talent" and not have them blend into the background.

In the future, we plan to increase the data speed so the streaming video will have a better resolution. We will work on streamlining the production room ergonomically, and hopefully adding a better way to capture presentations so we can air them along with the meeting.

Below are the gentlemen responsible for making these broadcast improvements.



Videographer Michael Davis



Videographer David Powell

NOTES

SCHEDULE OF TOWN BUSINESS HOURS

Town Office 6 Elm Street	Monday - Friday	8:00 a.m 4:30 p.m.
General Assistance 101 Main Street	by appointment only	
Highway Department 105 Beachwood Ave.	Monday - Friday	7:00 a.m 3:30 p.m.
Public Health Department 101 Main Street Nurses' Office	Monday - Friday	8:30 a.m 9:30 a.m 1:00 p.m 2:00 p.m.
Sewer Department 25R School Street	Monday - Friday	7:00 a.m 3:30 p.m.

REGULARLY SCHEDULED MEETINGS

Meetings	<u>Day</u>	<u>Time</u>
Conservation Commission Growth Planning Committee Kennebunk River Committee Planning Board Recreation Committee Board of Selectmen Sewer Advisory Committee Solid Waste Committee Zoning Board of Appeals	1 st Wednesday 1 st and 3 rd Tuesday as needed 3 rd Tuesday 1 st and 3 rd Wednesday as needed 1 st Wednesday 2 nd and 4 th Thursday Varies Varies 2 nd and 4 th Monday as needed	7:00 p.m. 7:00 p.m. 7:00 p.m. 7:00 p.m. 7:00 p.m. 7:00 p.m.

MEETINGS TELEVISED

Meetings of the Board of Selectmen are televised "live" on Cable Channels 2 or 16, at 7 p.m., on the second and fourth Thursdays of the month. Also, broadcast are the Growth Planning Committee and Planning Board meetings. Please check Channels 2 or 16 for an up-to-date list of broadcast and rebroadcast scheduled times.

Meeting agendas, minutes, and Board members' addresses are available on the Town's website: http://www.kennebunkportme.gov

TELEPHONE DIRECTORY OF MUNICIPAL SERVICES

Emergency (Ambulance, Fire, Police)	9-1-1
Fire Department	967-2114
General Assistance	967-4401
Highway Department	967 - 5728
Pier (Cape Porpoise)	967-5040
Poison Control Center (Maine Medical Center, Portland)	1-800-222-1222
Police/Communications (Non-emergency)	967-2700
Police/Communications (Non-emergency)	967 - 2454
Public Health Office	967-4401
Recreation Department	967-4304
Sewer Department	967 - 2245
Trash Collection (Oceanside Rubbish, Inc.)	646-3230

TOWN OFFICE TELEPHONE DIRECTORY

Phone: 967-4243 Fax: 967-8470

Departments	<u>Extensions</u>
Assessing	102
Code Enforcement/Planning Secretary	105
Code Enforcement Officer	104
Code Enforcement Officer-Assistant	103
Finance	108, 109
Tax Collector	100, 101
Town Clerk	110
Town Manager	106
Town Manager's Assistant	107

TOWN WEBSITE AND MAILING ADDRESS

http://www.kennebunkportme.gov

Town of Kennebunkport P.O. Box 566 Kennebunkport, ME 04046

TOWN HOLIDAYS OBSERVED (Town Offices Closed)

New Year's Day
Martin Luther King, Jr. Day
Columbus Day
Washington's Birthday/President's Day
Patriot's Day
Memorial Day
Independence Day
Labor Day
Columbus Day
Veterans Day
Thanksgiving Day
Thanksgiving Friday
Christmas